

\*

# THE ANNUAL PUBLIC DEBT REPORT

# **FOR THE 2017 FINANCIAL YEAR**

SUBMITTED TO PARLIAMENT BY

#### KEN OFORI-ATTA

(MINISTER FOR FINANCE)

23RD MARCH, 2018

IN FULFILMENT OF THE REQUIREMENTS
OF SECTION 72 OF THE PUBLIC FINANCIAL MANAGEMENT
ACT, 2016 (ACT 921)



GHANA BEYOND AID



# THE ANNUAL PUBLIC DEBT REPORT

FOR THE

# 2017 FINANCIAL YEAR

SUBMITTED TO PARLIAMENT BY

**KEN OFORI-ATTA** (MINISTER FOR FINANCE)

23 RD MARCH, 2018

IN FULFILLMENT OF THE REQUIREMENTS OF SECTION 72 OF THE PUBLIC FINANCIAL MANAGEMENT ACT, 2016 (ACT 921)

ON THE AUTHORITY OF HIS EXCELLENCY NANA ADDO DANKWA AKUFO-ADDO (PRESIDENT OF THE REPUBLIC OF GHANA)

# **TABLE OF CONTENTS**

LIST OF TABLES	iii
LIST OF FIGURES	iv
APPENDIX TABLES	1
LIST OF ABBREVIATIONS	2
FOREWORD	5
EXECUTIVE SUMMARY	6
SECTION 1: INTRODUCTION	8
SECTION 2: MACROECONOMIC DEVELOPMENTS FOR 2017	10
SECTION 3: GOVERNMENT BORROWINGS AND FINANCING OPERATIONS	13
Gross Financing and Debt Issuance in the Domestic Market	13
SECTION 4: GROSS PUBLIC DEBT	16
EXTERNAL DEBT STOCK	17
Currency Composition of External Debt	
Composition of External Debt by Creditor Category	
Interest Rate Structure of External Debt	
External Loan Disbursements	19
External Debt Service	19
Credit Ratings	20
DOMESTIC DEBT STOCK	21
Domestic Debt by Category	21
Domestic Debt by Tenor	22
Holding Structure of Domestic Debt	23
Secondary Market Trading of Government Securities	23
Government of Ghana Domestic Yield Curve	
Historical Movements Ghana-USD Bond Yields	
NEW COMMITMENTS	
Quantitative Programme Target for Concessional and Non-Concessional Borrowings	
SECTION 5: LIABILITY MANAGEMENT AND RE-PROFILING PROGRAMME	28
SECTION 6: CONTINGENT LIABILITIES AND ON-LENDING LOANS	30
ON-LENDING	
Review of existing On-Lending and Guarantees	

New Commitments: On-lent Loans	30
Government Guaranteed Loans	31
CREDIT RISK ASSESSMENT	31
SECTION 7: OTHER FINANCE ARRANGEMENTS	32
ENERGY SECTOR BOND	32
SECTION 8: MEDIUM-TERM DEBT MANAGEMENT STRATEGY	33
SECTION 9: PUBLIC DEBT MANAGEMENT REFORMS AND INITIATIVES	34
Legal and Regulatory Framework	34
Domestic Debt Market Development	34
SECTION 10: CONCLUSION	35
GLOSSARY	36
APPENDICES	40

# LIST OF TABLES

Table 2. 1: Recent Economic Performance, 2014-2017	12
Table 3. 1: Annual Government Financing Operations, 2016-2017 (GH¢'million)	13
Table 3. 2: Annual Gross Domestic Financing and Outturn (in GH¢' million)	14
Table 4. 1: Gross Public Debt Developments, 2014-2017	16
Table 4. 2: Annual Public Debt Ratios, 2014-2017	
Table 4. 3: Annual External Debt Disbursements, 2016 & 2017	19
Table 4. 4: External Debt Service, 2016 & 2017	
Table 4. 5: Historical Sovereign Ratings of Ghana, 2009-2017	
Table 4. 6: Volume of Trade on the Secondary Market, 2016 & 2017	
Table 4. 7: Annual Historical Movements in Interest Rates, 2014-2017	24
Table 4. 8: Summary of Government Domestic US Dollar Bond Issuances, 2016-2017	25
Table 4. 9: Loans Signed in 2017	
Table 4. 10: Quantitative Programme Monitor for NCB, 2015-2017	26
Table 4. 11: Quantitative Programme Monitor for Concessional Borrowing, 2015-2017	27
Table 5. 1: Change in Short-Term Domestic Stock (2016 & 2017)	20
Table 5. 1: Change in Short-Term Domestic Stock (2016 & 2017)	29
Table 6. 1: Outstanding Amount for On-Lent Facilities to SOEs, 2017	30
Table 7. 1: 2017 Energy Sector Bond	32
	_
Table 8. 1: Cost and Risk Indicators of Existing Debt Portfolio, 2016 and 2017	33

# LIST OF FIGURES

Figure 2. 1: Inflation, MPR and 91-Day T-Bill Rates, 2014-2017	11
Figure 2. 2: Fiscal and Primary Balances, 2014-2017	12
Figure 3.1: Monthly Primary Auction Performance, 2016-2017	14
Figure 3. 2: Monthly Issuance versus Redemption, 2016-2017 (GH¢'billion)	
Figure 4.1: Trends in Gross Public Debt, 2014-2017	16
Figure 4. 2: Currency Composition of External Debt Stock, 2016 & 2017	18
Figure 4. 3: Composition of External Debt by Creditor Type, 2016 and 2017	
Figure 4. 4: Interest Rate Structure of External Debt Stock, 2016 & 2017	19
Figure 4. 5: Domestic Debt by Category, 2014-2017	
Figure 4. 6: Domestic Debt by Tenor, 2016 & 2017	
Figure 4. 7: Holding Structure of Domestic Debt, 2016 & 2017	23
Figure 4. 8: Historical Movements in GH¢-US\$ Bond Yields, 2013-2017	
Figure 5.1: Extension of Domestic Debt Maturity Profile, 2014-2017	28

# **APPENDIX TABLES**

Appendix 1A: Gross Public Debt (in millions of GH¢), 2014-2017	40
Appendix 1B: Gross Public Debt (in millions of US\$), 2014-2017	41
Appendix 2: List of Outstanding External Loans as at end 2017	42
Appendix 3: List of Loans Signed in 2017	49
Appendix 4A: List of Government's On-lent Facilities (in millions of GH¢), 2017	50
Appendix 4B: List of Government's On-lent Facilities (in millions of US\$), 2017	
Appendix 5: List of On-Lending Agreements Signed in 2017	52
Appendix 6: List of Government's Guaranteed Loans, 2017	53

#### LIST OF ABBREVIATIONS

ABED - Arab Bank for Economic Development

ABN AMRO - ABN Amro Bank N.V.

ABSA - ABSA Bank Ltd.

ACRPL - Accra Compost & Recycling Plant Limited

ADB - Agricultural Development Bank
ADF - African Development Fund
ATM - Average Time to Maturity
ATR - Average Time to Re-fixing

BAAG - Bank Austria AG
BADB - Banco do Brazil
BBNV - Belfius Bank NV/SA
BBP - Barclays Bank Plc

BELG - Government of Belgium

BHI - Bank Hapoalim BMH - Mees Pierson NV

BNDS - Banco Nacionale de Desenvolvimento Economico E Sociale

BNP - Banque National de Paris

BoG - Bank of Ghana

BoP - Balance of Payments

BOST - Bulk Oil Storage and Transportation Company Ltd

BPA - Bui Power Authority

CCAB - Calyon Bank

CCMA - Cape Coast Metropolitan Assembly
 CCRB - Cooperatieve Central Raifffeisen-Bank
 CDB - China Development Bank Corporation

CITI - Citi Group Bank
CMBK - Commerzbank
CNY - Chinese Renminbi

CSD - Central Securities Depository
CSI - Credit Suisse International

CWE - China International Water & Electric Corporation

DBI - Deutsche Bank, Italy

DBSA - Deutsche Bank S.A. (Brazil)
DESA - Deutsche Bank New York
DOD - Disbursed Outstanding Debt
DSRA - Debt Service Reserve Accounts

EBID - ECOWAS Bank for International Development

ECA - Export Credit Agency

ECBT - Export Credit Bank of Turkey
ECF - Extended Credit Facility

ECG - Electricity Company of Ghana

ECOWAS - Economic Community of West African States

EDI - Euroget de Invest S.A.

EIB - European Investment Bank

EUR - Euro

EXIC - Export-Import Bank of China
EXIM - Export-Import Bank of India
EXUS - Export-Import Bank of U.S.A.

FPSO - Floating Production Storage and Offloading

FRG - Government of the Federal Republic of Germany

FRGN - Government of France FX - Foreign Currency

GACL - Ghana Airports Company Limited

GBP - British Pounds Sterling
GDP - Gross Domestic Product

GDRM - Ghana Debt and Risk Management

GH¢ - Ghana Cedi

GHS - Ghana Health Service

GIFMIS - Ghana Integrated and Financial Management Information System

GoG - Government of Ghana

GPHA - Ghana Ports and Harbours Authority
GPRC - Government of the People's Rep. of China

GRIDCo - Ghana Grid Company Limited

GRK - Government of the Republic of Korea

GSS - Ghana Statistical Service

GWCL - Ghana Water Company LimitedHIPCs - Heavily Indebted Poor Countries

HSBC - HSBC Bank Plc

ICBC - Industrial & Commercial Bank of China

ICM - International Capital Market

IDA - International Development AssociationIFAD - International Fund for Agric. Development

IMF - International Monetary Fund

INDG - Government of India

ING - Internationale Nederlanden Bank

ITG - Government of ItalyJBRs - Joint Book Runners

JICA - Japan International Cooperation Agency

JPY - Japanese Yen KBCB - KBC Bank n.v

KFED - Kuwait Fund for Arab Economic Development

KMA - Kumasi Metropolitan AssemblyLIBOR - London Interbank Offer Rate

MDAs - Ministries, Departments and Agencies

MMTL - Metro Mass Transit Limited

MoF - Ministry of Finance
MoH - Ministry of Health
MoT - Ministry of Transport
MPR - Monetary Policy Rate

MTDS - Medium Term Debt Management Strategy

NCB - Non-Concessional Borrowing

NCBL - Nedcor Bank Limited

NITA - National Information Technology Agency

NORB - Nordbanken International Division

NTF - Nigeria Trust Fund

o/w - of which

OFID - OPEC Fund for International Development

OPEC - Organization of the Petroleum Exporting Countries

PFM - Public Financial Management

PGIS - Power Generation & Infrastructure Support Account

PPP - Public Private Partnership
PTIC - Poly Technologies Inc. China

RZB - Raiffeisen ZentralBank Osterreich AG

S&P - Standard & Poor's

SARG - Government of Saudi Arabia
 SCB - Standard Chartered Bank.
 SDRs - Special Drawing Rights
 SOE - State-Owned Enterprise

SOGE - Societe Generale
SPAG - Government of Spain
SPV - Special-Purpose Vehicle

SSNIT - Social Security and National Insurance Trust

STC - State Transport Corporation

T-Bill - Treasury Bill

TDRL - TOR Debt Recovery Levy

TOR - Tema Oil Refinery

TPFA - Temporary Pension Fund Account
UMaT - University of Mines and Technology

UNCM - Unicredit Bank AG Munich
UNCR - Unicredit Bank of Austria
USD - United States Dollar

VRA - United States Dollar
VRA - Volta River Authority

VTB - VTB Bank

WEO - World Economic Outlook

#### **FOREWORD**

In fulfilment of Section 72 of the Public Financial Management (PFM) Act, 2016 (Act 921), I hereby present the 2<sup>nd</sup> edition of the Annual Public Debt Report. It covers broad debt management operations in 2017, and is intended to enhance transparency in Ghana's public debt management. This Report also seeks to update our stakeholders, including the general public, on key debt management developments.

In 2017, the 5 pillars for Government's economic management was revenue management, expenditure management, capping policy on earmarked funds, wage management and public debt management. The main objective was to restore and sustain macroeconomic stability and create a conducive environment for accelerated growth and jobs. This included taking pragmatic measures to bring the public debt to sustainable levels.

The 2017 Budget Statement and Economic Policy of Government outlined a number of measures towards the achievement of the macroeconomic objectives of the medium-term. Among the measures implemented on the debt management front is a liability management strategy which saw the re-profiling of public debt. This resulted in the minimization of rollover and refinancing risk and the normalization of the yield curve to reduce interest cost.

It gives me great satisfaction to report that our policies are yielding the desired results. Key macroeconomic indicators are now moving in the right direction. Economic activities rebounded strongly in 2017, with the continuous decline in inflation. Gross Domestic Product (GDP) has rebounded and is projected to be above 7.9 percent in 2017, with Ghana being reported by global news as the fastest growing economy in Africa in 2017. More impressive is the first record of a primary surplus which is a first in over a decade. The trade balance was also in a surplus for the first time in many years. The depreciation of the currency and interest rates trended downwards. These developments have significantly contributed to the decline in the accumulation of public debt. Consequently, Ghana saw improvement in its sovereign rating outlook by the key rating agencies, Standard & Poor's (S&P) and Fitch.

Government's goal is to consolidate the gains made so far by pursuing policies and interventions that will ensure irreversibility of the stability achieved and to accomplish our Economic Transformation Agenda in the era of Ghana Beyond Aid.

I wish to recognise the role played by various Officers in the Bank of Ghana (BoG), the Controller and Accountant General's Department (CAGD) and the Ministry of Finance (MoF), especially the Debt Management Division (DMD) which was responsible for coordinating the preparation of this Report.

God Bless our homeland Ghana on its 61st Anniversary of Independence.

Ken Ofori-Atta

Minister for Finance

#### **EXECUTIVE SUMMARY**

The objectives of Government debt management are to ensure that Government's financing needs are met on a timely basis at the lowest cost consistent with a prudent degree of risk, while promoting the development of the Ghanaian debt market.

Government's Medium-Term Debt Management Strategy (MTDS) is to bring the public debt level to below 65 percent of GDP over the medium term.

Based on this, Government undertook policies to lengthen the maturity profile of domestic debt and also built liquidity in some benchmark bonds to support secondary market trading. The implementation of these policies has helped to promote the development of the domestic debt market.

The total public debt on a nominal basis increased from GH¢122.3billion in December 2016 to GH¢142.6 billion in December 2017. External debt on a nominal basis rose from GH¢68.9 billion to GH¢75.8 billion over the period under review. Similarly, domestic debt on a nominal basis rose from GH¢53.4 billion in 2016 to GH¢66.8 billion in 2017. As a percentage of GDP, domestic debt increased marginally from 31.9 percent to 32.7 percent. However, external debt as a percentage of GDP decreased from 41.2 percent in 2016 to 37.1 percent in 2017. This rise in nominal domestic debt stock is attributed largely to increase domestic borrowing to finance the budget deficit in 2017.

The total public debt to GDP ratio, which had increased consistently to about 73.1 percent as at the end of 2016, declined to 69.85 percent by the end of 2017.

Over the past few years, the rate of debt accumulation declined from 49.9 percent in 2014 to 16.6 percent in 2017. Much of the decline was on account of macroeconomic stability, growth and prudent debt management policies.

On the domestic front, key macroeconomic indicators witnessed significant improvements. Real GDP growth rebounded in 2017 to record an impressive third quarter growth of 9.3 percent against an outturn of 4.6 percent in 2016 and is projected to end the year at 7.9 percent, above the target of 6.3 percent.

The fiscal balance recorded a deficit of 6.0 percent of GDP against a target of 6.3 percent and an outturn of 9.3 percent in 2016. More impressively, the primary balance registered a surplus of 0.7 percent of GDP, the first in over a decade.

As a result of declining monetary policy rate and improved macroeconomic conditions, interest rates on Treasury securities declined significantly in 2017, especially on the short dated instruments. The 91-Day Treasury Bill ended the year at 13.3 percent from 16.8 percent in 2016. Government also issued a maiden 15-Year bond at a rate of 19.75 percent and a 3-Year domestic United States Dollar (USD) denominated Treasury Bond at a rate of 6.25 percent.

In light of the above developments, it is imperative that we continue to ensure that Government pursues tight fiscal consolidation measures to bring debt to sustainable levels, while safeguarding macroeconomic stability. This will require continuous commitment to fiscal consolidation, as well as adherence to prudent debt management.

Ghana's credit ratings experienced significant momentum in 2017 although some emerging economies were downgraded due to volatilities and vulnerabilities.

The production of a Public Debt Report is one of the deliverables of the Ministry and is aimed at disseminating information on public debt operations during the period under review.

#### **SECTION 1: INTRODUCTION**

- 1. The Annual Public Debt Report for 2017 is prepared in fulfilment of the legal requirement under Section 72 of the Public Financial Management Act, 2016 (Act 921). The law mandates the Ministry of Finance to prepare an annual report to be to be approved and submitted to the Parliament of Ghana by 31<sup>st</sup> March of the following year, in respect of the preceding year.
- 2. This Report, the second in the series, provides a comprehensive summary of public debt management activities for 2017 and includes the following:
  - Government borrowings and other debt management operations;
  - guarantee and on-lending activities of Government and other financing arrangements entered into by Government;
  - debt management strategy and the rationale for the strategy;
  - list of outstanding Government debt;
  - list of outstanding Government guarantees, the amount and beneficiaries of the guarantees, and an assessment of the fiscal risk embedded in the guarantees; and
  - list of on-lending operations, including outstanding amounts and beneficiaries of the loans and an assessment of the credit risk of the loans.
- 3. It is also important to recognise the broader macroeconomic context that debt management affects and/or is affected by economic growth objectives should be a growth path that ensures that the level and growth of public debt is on a sustainable level and debt service can be accommodated under various economic and financial stress conditions. It, therefore, becomes imperative that debt management policies have to be anchored onto prudent fiscal, monetary and financial sector policies as they are heavily interconnected and interdependent.
- 4. Furthermore, a poorly structured public debt portfolio in terms of maturities, interest rate composition and the currency type can leave a country seriously susceptible to domestic and external shocks. This becomes more apparent when we consider that Government's public debt portfolio is the largest in the economy with the most complex financial structure, which can pose a significant amount of risk to economic management.
- 5. For the year under review, the 2017 MTDS identified significant risks for rollover and refinancing of domestic debt. To address this, Government pursued liability management and introduced a debt re-profiling programmes with the objective of reducing rollover and refinancing risks.
- 6. This has proven to be largely successful and led to the lengthening of the maturity profile. The link between fiscal, monetary and financial sector policies has improved with positive effects on the real, fiscal, monetary and external sectors of the economy.

7. The rest of the Report is organised as follows: Section 2 begins with recent macroeconomic developments while Section 3 examines Government financing in 2017. An analysis of the trends in public debt is presented in Section 4. Section 5 examines Government's liability management and re-profiling programme. Government guarantees and on-lending activities, including the status of indebtedness of some State-Owned Enterprises (SOEs), are detailed in Section 6. Sections 7 and 8 present other financing arrangements by Government and their implications for the public debt and an examination of the implementation of the MTDS in 2017. Section 9 reviews the recent public debt reforms and initiatives. The Report ends in Section 10 with a summary of the pertinent issues discussed and the way forward.

#### **SECTION 2: MACROECONOMIC DEVELOPMENTS FOR 2017**

- 8. Global economic activities regained momentum in 2017. According to the January 2018 World Economic Outlook (WEO), global growth is currently estimated at 3.7 percent in 2017 from the initial 3.6 percent. This is a marked improvement from the 2016 outturn of 3.2 percent, the weakest performance since the global financial crisis. The estimated growth was broad-based, reflecting economic expansion in the three global economic blocs—Advanced Economies, Emerging Markets and Developing Economies.
- 9. Economic growth in Sub-Saharan Africa is estimated to reach 2.6 percent in 2017, up from the 1.4 percent in 2016 but with sizable differences across countries.
- 10. On the domestic front, Government in 2017, succeeded in restoring macroeconomic stability and growth due to strong commitment towards fiscal consolidation and the implementation of structural reforms. The year under review witnessed:
  - a. a return to robust growth in the domestic economy;
  - b. easing of inflationary pressures on a consistent basis;
  - c. relative stability in the foreign exchange market;
  - d. decline in interest rates across all maturities;
  - e. marked improvement in the balance of payments position, the first in many years;
  - f. achievement of a positive primary balance in the fiscal accounts, the first in over a decade; and
  - g. reduction in the public debt to GDP ratio to 69.8 percent.
- 11. Economic activities picked up in 2017. Provisional estimates in 2017 revealed an impressive growth of 9.3 percent for the third quarter of the year, compared to the 2016 performance of 4.6 percent. Non-oil GDP, on the other hand, grew by 5.9 percent, up from 4.6 percent in the same period last year. The upswing in economic activities was mainly due to stepped-up oil production following deferral of the Jubilee FPSO Turret Remediation Project. Real GDP growth is projected to end 2017 at 7.9 percent, much higher than the 2017 target of 6.3 percent.
- 12. The Cedi remained relatively stable against the major trading currencies in 2017 due to improved liquidity in the foreign exchange market. As at end 2017, the Cedi had recorded a cumulative depreciation of 4.9 percent against the USD, the lowest depreciation since 2011.
- 13. Inflation continued its downward trend in 2017 despite the occasional marginal upticks. It fell from a high of 15.4 percent in 2016 to end the year under review at 11.8 percent, compared with a target of 11.2 percent. Inflation was, however, within its band for the year.
- 14. The easing of inflationary pressures and gradual improvements in the macroeconomic fundamentals contributed towards the downward revision of the Monetary Policy Rate (MPR) by the BoG. For the review period, the MPR declined significantly by 550 basis

points from 25.5 percent in 2016 to 20.0 percent as at end 2017. Similarly, the 91-Day Treasury Bill rate declined from 16.8 percent to 13.3 percent in 2017. Average lending rates also fell to 29.3 percent in 2017 from 31.7 percent in 2016 (Figure 2.1).

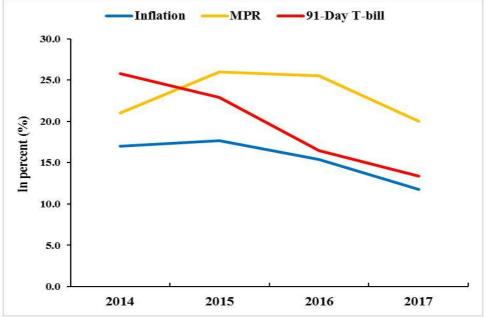


Figure 2. 1: Inflation, MPR and 91-Day T-Bill Rates, 2014-2017

Source: Compiled by MoF

- 15. The BoP recorded a surplus of US\$1.1 billion (2.4% of GDP) in 2017 compared to US\$ 247.4 million (0.6% of GDP) in 2016. This was mainly driven by higher export earnings from oil, gold and cocoa. Gross International Reserves as at end 2017 were US\$7.6 billion (sufficient to cover 4.3 months of import), compared to US\$6.2 billion, equivalent to 3.5 months of import cover for the same period in 2016.
- 16. Provisional estimates on Government operations revealed an overall deficit (on a cash basis with discrepancy) of GH¢12.2 billion (6.0% of GDP) against a target of GH¢12.8 billion (6.3% of GDP) and a 2016 outturn of GH¢15.6 billion (9.3% of GDP). Total revenue and grants were 20.0 percent, below the target of 21.3 percent, while expenditure was contained at 25.2 percent of GDP, below the target of 25.8 percent. This remarkable achievement led to the recording of a positive primary balance, the first in over a decade. The primary surplus of 0.7 percent of GDP for 2017 was higher than the expected outcome of 0.2 percent (Figure 2.2) and signals a slowdown in the accumulation of debt.

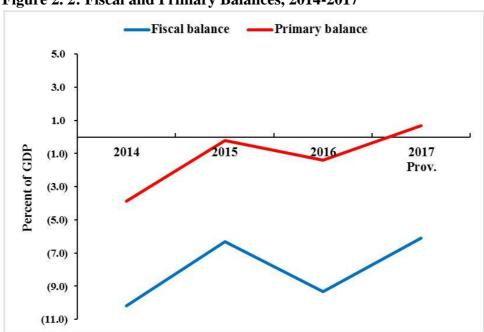


Figure 2. 2: Fiscal and Primary Balances, 2014-2017

17. Finally, the total public debt as a percentage of GDP declined from 73.1 percent in 2016 to a provisional figure of 69.8 percent in 2017 as shown in Table 2.1. In nominal terms, the public debt stock stood at GH¢142.5 billion as at end 2017, compared to GH¢122.3 billion in 2016.

Table 2. 1: Recent Macro-economic Performance, 2014-2017

Description	2014	2015	2016	2017 Target	2017 Prov.
Nominal GDP (GH¢'bn)	113.3	137.0	167.4	202.0	204.1**
Real GDP Growth (%)	4.0	3.8	3.7	6.3	9.3*
Non-oil GDP (GH¢'bn)	105.6	131.6	164.1	195.1	195.1*
Non-oil GDP (%)	4.0	4.0	5.0	4.6	5.9**
End of Period Inflation (%)	17.0	17.7	15.4	11.2	11.8
Fiscal Balance on cash basis (% of GDP)	(10.2)	(6.3)	(9.3)	(6.3)	(6.1)
Primary Balance (% of GDP)	(3.9)	(0.2)	(1.4)	0.2	0.7
Gross Public Debt (% of GDP)	70.2	71.6	73.1	70.9	69.8
Interest Rate (91 Day T/Bill) (%)	25.8	24.5	16.8	N/A	13.3
Monetary Policy Rate (%)	21.0	26.0	25.5	N/A	20.0
Broad Money (M2+)	36.8	26.1	22.0	N/A	16.7
Gross International Reserves (US\$'bn)	5.5	5.9	6.2	N/A	7.6
Gross International Reserves (months)	3.8	3.5	3.5	≥3.0	4.3
Exchange Rate (GH¢/US\$)	(31.3)	(15.7)	(9.7)	N/A	(4.9)

Source: MoF, BoG and GSS

<sup>\*</sup>Third Quarter \*\*Estimates

# SECTION 3: GOVERNMENT BORROWINGS AND FINANCING OPERATIONS

18. **Government's** borrowing plan in 2017 was guided by the revised fiscal deficit target of 6.3 percent of GDP (GH¢12.8 billion). The provisional outturn for 2017, as indicated in Table 3.1, was 6.0 percent of GDP (GH¢12.2 billion), indicating a lower than expected budget deficit outturn.

Table 3. 1: Annual Government Financing Operations, 2016-2017 (GH¢'million)

	0 1	/	,	,
Description	2016 Outturn	2017 Budget	2017 Prov. Outturn	% Dev. From Budget
Budget Deficit (cash)	(15,608.0)	(12,819.0)	(12,534.6)	(3.4)
(percent of GDP)	9.3	6.3	6.1	
Budget Deficit (cash, discrepancy)	(13,922.5)	(12,819.0)	(12,244.7)	(4.5)
(percent of GDP)	8.3	6.3	6.0	
Financing	13,922.5	12,819.0	12,244.7	(4.5)
Foreign (net)	2,960.3	(1,317.4)	367.3	(127.9)
Borrowing	7,564.0	4,662.0	5,280.0	13.3
Project Loans	4,595.2	2,832.8	3,775.6	33.3
Programme Loans	0.0	1,829.2	1,504.5	(17.8)
Sovereign Bond	2,968.8	0.0	0.0	
Amortisation (due)	(4,603.7)	(5,979.4)	(4,912.7)	(17.8)
Domestic (net)	12,042.1	11,329.6	11,555.1	2.0
Banking	6,324.0	2,467.6	(6,852.6)	(377.7)
Bank of Ghana	3,150.5	0.0	(3,978.4)	
Comm. Banks	3,173.5	2,467.6	(2,874.2)	(216.5)
Non-banks	5,718.1	8,862.1	18,407.7	107.7
Other Financing	(205.9)	2,329.2	(326.6)	(114.0)
Other Domestic Financing	(205.9)	500.0	(326.6)	(165.3)
Divestiture Receipts	0.0	1,829.2	0.0	
Ghana Petroleum Funds	(113.1)	(207.6)	(231.0)	11.3
Transfer to Ghana Petroleum Funds	(113.1)	(207.6)	(231.0)	11.3
o/w Stabilisation Fund	(72.9)	(76.5)	(98.0)	28.1
o/w Heritage Fund	(40.2)	(131.1)	(133.0)	1.4
Sinking Fund	(760.9)	761.6	879.9	15.5
Contingency Fund	0.0	(76.5)	0.0	

Source: MoF

19. The budget deficit financing requirement for 2017 was funded mainly from domestic sources totalling about GH¢11.6 billion. Domestic financing was funded mostly from non-bank financial sources.

## **Gross Financing and Debt Issuance in the Domestic Market**

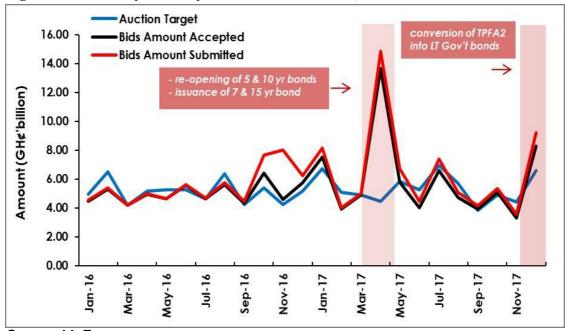
20. The gross domestic financing outturn increased by 14.9 percent from the 2016 outturn of GH¢63.6 billion to GH¢73.0 billion for 2017, as shown in Table 3.2.

Table 3. 2: Annual Gross Domestic Financing and Outturn (in GH¢' million)

Description	2016 Outturn	2017 Prog.	2017 Prov. Outturn
Gross Domestic Financing	63,561.3	71,880.0	73,009.3
o/w maturities	53,008.7	56,529.7	59,432.3
o/w net borrowing	10,552.6	15,350.3	13,577.0

21. The planned issuance calendar for 2017 was GH¢71.9 billion against a total outturn of GH¢73.0 billion in face value (Figure 3.1). The deviation of GH¢1.1 billion (1.6%) was due **to Government's liability management programme** (which paid mostly 91-Day Treasury Bill) carried out during the year.

Figure 3.1: Monthly Primary Auction Performance, 2016-2017



Source: MoF

22. Out of the amount issued, maturities totalled GH¢59.4 billion. In April and December 2017, significant deviations in maturities were recorded due to the re-opening of the 5-Year and 10-Year bonds and the issuance of the 7-Year bond and the maiden 15-Year bond for liability management as shown in Figure 3.2.

Issuance Redemption 14.00 conversion of TPFA2 into LT Gov't bonds 12.00 Amount (GH¢'billion) 10.00 8.00 6.00 4.00 2.00 0.00 Jan-16 Mar-16 May-16 Sep-16 Nov-16 May-17 Nov-17 Sep-17 Mar-17

Figure 3. 2: Monthly Issuance versus Redemption, 2016-2017 (GH¢'billion)

#### **SECTION 4: GROSS PUBLIC DEBT**

23. Ghana's gross public debt stock in nominal terms was provisionally GH¢142.6 billion (US\$32.3 billion) at end 2017, up from the 2016 figure of GH¢122.3 billion (US\$29.2 billion), as indicated in Table 4.1. However, as a percentage of GDP, it provisionally declined from 73.1 percent in 2016 to 69.85 percent in 2017 (Appendix 1).

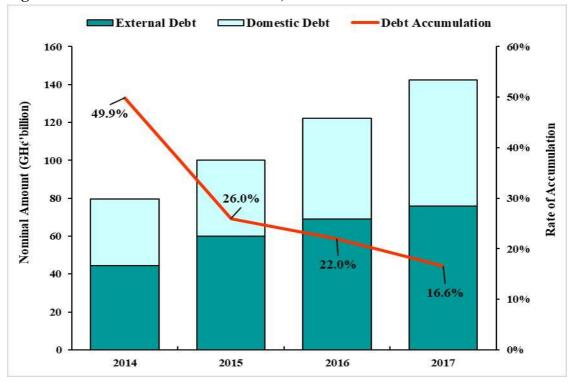
Table 4. 1: Gross Public Debt Developments, 2014-2017

Debt Type	2014	2015	2016	2017 Prov.		
	(in millions of GH¢)					
External Debt	44,530.0	59,912.8	68,859.6	75,787.2		
Domestic Debt	35,040.2	40,322.1	53,403.4	66,768.9		
<b>Total Public Debt</b>	79,570.2	100,234.9	122,263.0	142,556.1		
		(in million	s of US\$)			
External Debt	13,871.8	15,781.9	16,461.0	17,160.4		
Domestic Debt	10,915.6	10,621.4	12,766.2	15,118.4		
<b>Total Public Debt</b>	24,787.4	26,403.3	29,227.2	32,278.8		

Source: MoF

24. In terms of debt accumulation, the rate declined from 22.0 percent in 2016 to 16.6 percent in 2017 (Figure 4.1). This was on account of prudent Government macro-fiscal and debt management policies.

Figure 4.1: Trends in Gross Public Debt, 2014-2017



Source: MoF

25. The composition of the public debt shows that external debt constitutes more than 50 percent of the debt portfolio. The share of external debt declined from 56.3 percent in 2016 to 53.2 percent in 2017, whereas that of domestic debt increased from 43.7 percent to 46.8 percent over the same period (Table 4.2). This is because a large part of the budget financing for 2017 was from domestic sources.

Table 4. 2: Annual Public Debt Ratios, 2014-2017

	2014	2015	2016	2017
				Prov.
		(as % o)	f GDP)	
External Debt	39.3	43.2	41.2	37.13
Domestic Debt	30.9	29.1	31.9	32.72
Total Public Debt	70.2	72.2	73.1	69.85
		(as % of T	otal Debt)	
External Debt	56.0	59.8	56.3	53.16
Domestic Debt	44.0	40.2	43.7	46.84
Total Public Debt	100.0	100.0	100.0	100.0

Source: MoF

26. The decline in the share of external debt was largely on account of the full redemption of the maturing Eurobond of about US\$199 million in 2017.

#### EXTERNAL DEBT STOCK

27. Ghana's external debt in nominal terms increased from GH¢68.9 billion (US\$16.5 billion) in 2016 to GH¢75.8 billion (US\$17.2 billion) in 2017, on account of positive net disbursement and exchange rate effect. In terms of GDP, however, it declined from 41.2 percent in 2016 to 37.1 percent in 2017.

#### **Currency Composition of External Debt**

28. The external debt is exposed to two (2) major currencies—the USD and Euro (EUR). Other currencies in the external debt portfolio include the Chinese Renminbi, Great Britain Pound, Japanese Yen, Kuwait Dinar and Saudi Riyal. The share of USD in the portfolio declined from 68.7 percent in 2016 to 64.6 percent in 2017, whereas that of the EUR increased from 17.4 percent to 20.4 percent (Figure 4.2).

2016 2017 EUR GBP EUR 17.4% 2.1% 20.4% YEN GBP 2.1% 2.4% .CNY YEN 4.2% 2.4% CNY USD USD 4.5% Others 64.5% 68.8% 5.4% Others 5.9%

Figure 4. 2: Currency Composition of External Debt Stock, 2016 & 2017

# **Composition of External Debt by Creditor Category**

29. The external debt portfolio comprises debt from three (3) major creditor categories commercial, multilateral and bilateral. The share of commercial debt declined from 51.4 percent in 2016 to 46.9 percent in 2017 whereas that of multilateral and bilateral increased from 33.7 percent and 14.9 percent to 37.5 percent and 15.6 percent, respectively over the period (Figure 4.3).

2016 2017 Commercial Commercial 46.9% 51.4% Bilateral Bilateral 14.9% 15.6% Multilateral Multilateral 33.7% 37.5%

Figure 4. 3: Composition of External Debt by Creditor Type, 2016 and 2017

Source: MoF

#### **Interest Rate Structure of External Debt**

The interest rate structure of Ghana's external debt is made up of fixed, variable and interest-free debt. The fixed rate debt accounted for 79.8 percent of total external debt in 2017, a marginal increase from 78.7 percent in 2016. Variable rate and interest-free debt constituted 19.0 percent and 1.2 percent respectively of the external debt portfolio in 2017 as compared to 20.0 percent and 1.3 percent recorded in 2016 (Figure 4.4).

2016

Interest
Free
1.3%

Variable
20.0%

Fixed
78.7%

Fixed
79.8%

Fixed
79.8%

Figure 4. 4: Interest Rate Structure of External Debt Stock, 2016 & 2017

#### **External Loan Disbursements**

31. Total external loan disbursement in 2017 amounted to US\$869.2 million, about 33.3 percent lower than expected disbursement. Project and programme loan disbursements fell short by 31.3 percent and 37.6 percent respectively. Total disbursement declined by US\$1.1 billion in 2017 compared to 2016 (Table 4.3). The list of outstanding external loans as at 2017 is provided in Appendix 2.

Table 4. 3: Annual External Debt Disbursements, 2016 & 2017

	2016	2017	2017	Dev. from
	Prov.	Prog.	Prov.	Prog.
		(in millio	ns of US\$)	
Project Loans	1,926.8	902.3	619.7	(282.6)
Multilateral	319.7	164.3	178.3	14.0
Bilateral	158.1	106.2	143.5	37.3
Commercial	1,449.0	631.8	297.9	(333.9)
o/w Eurobond	750.0	0.0	0.0	0.0
Programme Loans	0.0	400.0	249.5	(150.5)
Multilateral	0.0	400.0	249.5	-150.5
Total	1,926.8	1,302.3	869.2	(433.1)
		(as % c	of Total)	% Dev.
Project Loans		69.3	71.3	(31.3)
Programme Loans		30.7	28.7	(37.6)
Total Disbursement		100.0	100.0	(33.3)

Source: MoF

# **External Debt Service**

32. Total external debt service on public debt amounted to GH¢7.5 billion in 2017, compared to an outturn of GH¢6.9 billion in 2016. Out of the total amount, total principal repayment, which constituted GH¢4.8 billion, was less than the programmed amount of GH¢6.0 billion due to exchange rate effect (Table 4.4). It is worth noting that the first Eurobond which was issued in 2007 was fully paid off in October 2017.

33. On the other hand, interest payments which amounted GH¢2.6 billion in 2017 was also lower than the target of GH¢2.7 billion.

Table 4. 4: External Debt Service, 2016 & 2017

	2016	2017	2017	Dev. from
	Prov.	Prog.	Prov.	Prog.
		(in millions	s of GH¢)	
Principal	4,603.7	5,959.0	4,829.5	(1,129.5)
Interest	2,304.1	2,737.1	2,632.7	(104.4)
Total	6,907.8	8,696.1	7,462.2	(1,233.9)
		(as % of	Total)	% Dev.
Principal	66.6	68.5	64.7	19.0
Interest	33.4	31.50	35.3	(3.8)
Total	100	100	100.0	(14.2)

Source: MoF

## **Credit Ratings**

34. Ghana is rated as a sovereign by three (3) credit rating agencies—Moody's, Standard & Poor's (S&P) and Fitch. For the year 2017, Moody's, S&P and Fitch affirmed Ghana's ratings at 'B3', 'B' and 'B-' respectively. However, Fitch revised the outlook from negative to stable whiles S&P revised the outlook on Ghana from stable to positive, as shown in Table 4.5. The improvement in the outlook reflects the proactive measures Government has taken to address the major macroeconomic challenges.

Table 4. 5: Historical Sovereign Ratings of Ghana, 2009-2017

Tuble 4. 2. Historical Sovereign Radings of Ghana, 2007 2017																			
Agency	D 4		009		010	201			012	20	)13	20	014	20	015	2	016	20	017
	Ratings	Mar	Sept	Mar	Sept	Mar	Sept	Mar	Sept	Mar	Sept	Mar	Sept	Mar	Sept	Mar	Sept	Mar	Sept
										Outl	ook								
	B+	-ve	-ve																
S&P	В			0	0	0	0	0	0	-ve	-ve	-ve	-ve						
	B-													0	0	0	0	0	+ve
	B1	0	0	0	0	0	0	-ve	-ve	-ve	-ve	-ve							
Moody's	B2												-ve						
	В3													-ve	-ve	-ve	0	0	0
Fitch	B+	-ve	-ve	-ve	0	0	0	0	-ve	-ve									
	В										0	0	-ve	-ve	-ve	-ve	-ve	-ve	0
	B-																		

Outlook: -ve=Negative; 0=Stable; +ve=Positive

Source: Compiled from Rating Agencies by MoF

#### DOMESTIC DEBT STOCK

35. The domestic debt stock as at end 2017 amounted to GH¢66.7 billion (US\$15.1 billion), representing an increase of 24.9 percent in Cedi terms from the amount recorded in 2016.

#### **Domestic Debt by Category**

36. The domestic debt is composed of marketable debt, non-marketable debt and domestic standard loans. The marketable debt which constituted the largest portion of the domestic debt stock increased by 5.7 percentage points to 80.2 percent in 2017. The non-marketable debt on the other hand fell from 24.6 percent to 19.6 percent, partly due to the implementation of the zero-financing policy of the budget by the Bank of Ghana and the pay down of maturities. Domestic standard loans contributed less than 1 percent to the total domestic debt stock (Figure 4.5).

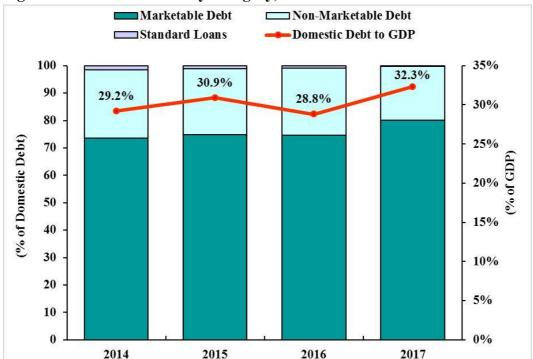


Figure 4. 5: Domestic Debt by Category, 2014-2017

# **Domestic Debt by Tenor**

The share of short-term<sup>1</sup> debt declined significantly from 50.5 percent in 2016 to 22.4 percent in 2017, as shown in Figure 4.6. The medium-term<sup>2</sup> debt, on the other hand, increased from 49.5 percent to 68.6 percent. This includes the issuance of the maiden 3year domestic dollar bond. In 2017, government issued for the first time a 15-year bond to further extend the maturity profile. This development is in line with Government's commitment to the liability management programme of reducing the refinancing risk of short term debt with the issuance of more medium to long term<sup>3</sup> debt.

<sup>1</sup> Short-term instruments: 91-Day and 182-Day Treasury Bills, and 1-Year Notes.

<sup>&</sup>lt;sup>2</sup> Medium-term instruments: 2-Year Notes, 3-Year, 5-Year, 7-Year and 10-Year Bonds. <sup>3</sup> Long-term instruments: 15-Year Bond.

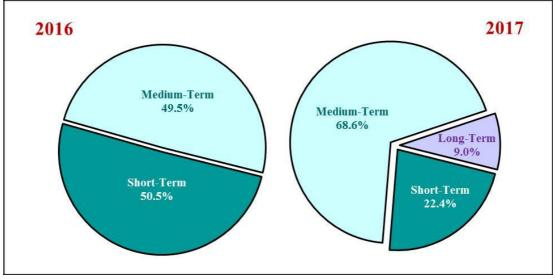


Figure 4. 6: Domestic Debt by Tenor, 2016 & 2017

\*This classification by tenor is on marketable debt

Source: MoF

## **Holding Structure of Domestic Debt**

38. The banking sector, which used to account for about 50 percent of the domestic debt stock, has reduced significantly to 35.2 percent in 2017 (Figure 4.7). Holdings by the non-bank sector increased slightly from 25.3 percent in 2016 to 26.3 percent in 2017. More significantly, the foreign investor holdings increased from 21.7 percent in 2016 to 38.5 percent in 2017. This was as a result of the active participation of foreign investors in the medium term instruments.

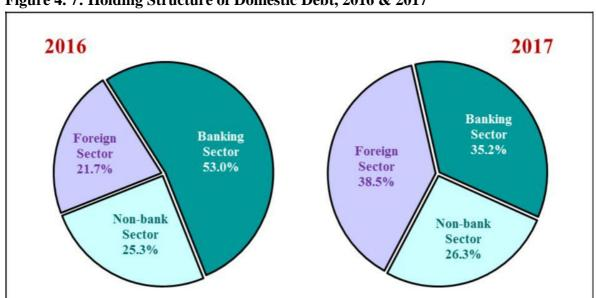


Figure 4. 7: Holding Structure of Domestic Debt, 2016 & 2017

Source: MoF

# **Secondary Market Trading of Government Securities**

39. The total volume of trade on the secondary market increased by 76.4 percent in 2017 from GH¢18.4 billion. On the Central Securities Depository (CSD) platform, it increased by 83.1 percent to end the year at GH¢30.7 billion. Similarly, on the

Bloomberg platform it registered an increase of 9.7 percent, to end the reporting year at  $GH \not\in 1.8$  billion (Table 4.6).

Table 4. 6: Volume of Trade on the Secondary Market, 2016 & 2017

Trading Platform	ng Platform 2016 2017		% Change
	(In millio	ns of GH¢)	
CSD	16,768.9	30,703.7	83.1
Bloomberg	1,676.6	1,839.7	9.7
Total	18,445.5	32,543.4	76.4

Source: Compilation from CSD and Bloomberg

#### **Government of Ghana Domestic Yield Curve**

40. Domestic interest rates for short and medium term instruments saw a general decline in 2017. This was largely as a result of the liability management programme. For the period under review, rates on the 91-Day, 182-Day and 1-Year instruments declined by 308, 378 and 600 basis points to 13.35 percent, 13.88 percent and 15.00 percent respectively. Similarly, the interest rates on the 2-Year, 3-Year and 5-Year instruments declined significantly by 500, 575 and 715 basis points to 17.50 percent, 18.25 percent and 17.60 percent respectively. The rate on the 7-Year bond increased by 175 basis points to 19.75 percent in 2017. The interest rate on the 10-Year bond remained unchanged relative to the previous year (Table 4.7).

Table 4. 7: Annual Historical Movements in Interest Rates, 2014-2017

	2014	2015	2016	2017
91-Day	25.81	22.9	16.43	13.35
182-Day	26.41	24.45	17.64	13.88
1-Year	22.50	22.50	21.00	15.00
2-Year	23.00	23.30	22.50	17.50
3-Year	25.40	24.50	24.00	18.25
5-Year	19.04	24.00	24.75	17.60
7-Year	18.00	18.00	18.00	19.75
10-Year	-	-	19.00	19.00
15-Year	-	-	-	19.75

Source: MoF

#### Ghana's Domestic US Dollar Bond Issuance

41. In November 2017, a 3-year USD bond was issued on the domestic market which realized an amount of US\$221.40 million. The bond, with a target amount of US\$100.00 million was highly oversubscribed, giving a bid cover ratio of 2.2. The bond was wholly purchased by local investors, at a coupon of 6.25 percent (Table 4.8).

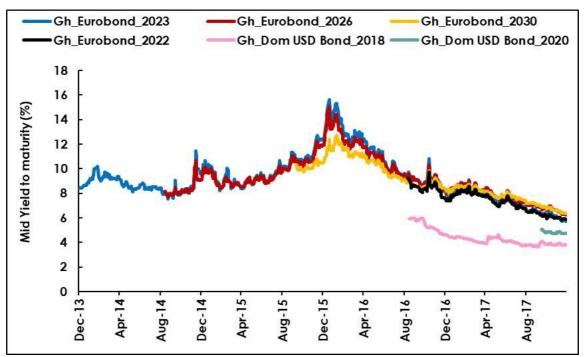
Table 4. 8: Summary of Government Domestic US Dollar Bond Issuances, 2016-2017

Date of Issue	Issuer	Tenor Maturity (years) Date		Issue Size (US\$'m)	Coupon (%)			
Domestic US\$ Bonds								
2016	Ghana	2	Oct-18	94.6	6.00			
2017	Ghana	3	Nov-18	221.4	6.25			

#### **Historical Movements Ghana-USD Bond Yields**

42. Ghana's USD bond yields in 2017 averaged 6.0 percent, showing a decline of about 200 basis points relative to 2016 (Figure 4.8).

Figure 4. 8: Historical Movements in GH¢-US\$ Bond Yields, 2013-2017



Source: Bloomberg

#### **NEW COMMITMENTS**

43. In 2017, Government signed ten (10) loan agreements amounting to US\$506.8 million. Of this figure, six (6) loans, amounting to US\$394.6 million were borrowed under non-concessional terms whilst two (2) loan agreements in the sum of US\$100.0 million were signed under concessional terms. Government also contracted two (2) domestic standard loans in the sum of US\$12.3 million (Table 4.9). Detailed information on the number of loans signed by funding type and sector is provided in Appendix 3.

Table 4. 9: Loans Signed in 2017

Type of Financing	No. of Loans	US\$'million
Non-concessional loans	6	394.6
Concessional loans	2	100
Domestic Standard loans	2	12.3
Total	10	506.8

# **Quantitative Programme Target for Concessional and Non-Concessional Borrowings**

- 44. Ghana signed onto the Extended Credit Facility (ECF) arrangement with the International Monetary Fund (IMF) in April 2015. Under the programme, there is a subceiling on contracting or guaranteeing of non-concessional external debt for projects for which concessional financing is not available. Up to end 2017, the ceiling on contracting of non-concessional external debt was set at US\$2.3 billion. Non-Concessional Borrowing (NCB) for liability management purposes is not applied towards this limit.
- 45. Government met all the quantitative programme targets for NCB under the IMF-ECF programme. Table 4.10 provides analysis of the quantitative targets for NCB. On cumulative basis, about US\$2.0 billion non-concessional debt was contracted (using loan effective date) by end 2017, as against the quantitative target of US\$2.3 billion. Cumulatively, concessional borrowings also amounted to US\$634.0 million in 2017, against the programme limit of US\$700.0 million (Table 4.11).

Table 4. 10: Quantitative Programme Monitor for NCB, 2015-2017

	Non-Concessional Loans (Cumulatively from 2015-2017)	Debt Contracted on Annual Basis (US\$ 'm)	Debt Contracted on Cumulative Basis (US\$ 'm)	Revised Target (after 2 <sup>nd</sup> Review)	Remarks
2015	by December	359	589	-	Met
	o/w: projects not listed in the 2 <sup>nd</sup> Review	326			
	projects listed in the 2 <sup>nd</sup> Review	32			
	World Bank loans	230			
2016	March (Q1)	0	589	1,000	Met
	June (Q2)	220	808	1,000	Met
	September (Q3)	0	808	1,230	Met
	December (Q4)	198	1,007	1,230	Met
2017	March (Q1)	528	1,535	1,730	Met
	June (Q2)	0	1,535	1,730	Met
	September (Q3)	0	1,535	2,250	Met
0	December (Q4)	489	2,024	2,250	Met

Source: MoF

**Table 4. 11: Quantitative Programme Monitor for Concessional Borrowing, 2015-2017** 

(Cum	Concessional Loans nulatively from 2015-2017)	Debt Contracted on Annual Basis (US\$ 'm)	Debt Contracted on Cumulative Basis (US\$ 'm)	Revised Target (after 2 <sup>nd</sup> Review)	Remarks
2015	March (Q1)	0	0	100	Met
	June (Q2)	0		100	Met
	September (Q3)	50	50	100	Met
	December (Q4)	125	175	100	Not met
2016	March (Q1)	4	179	400	Met
	June (Q2)	67	246	400	Met
	September (Q3)	15	261	400	Met
	December (Q4)	30	291	400	Met
2017	March (Q1)	0	291	400	Met
	June (Q2)	57	348	400	Met
	September (Q3)	236	584	700	Met
	December (Q4)	51	634	700	Met

# SECTION 5: LIABILITY MANAGEMENT AND RE-PROFILING PROGRAMME

- 46. Government in 2017 continued to implement a liability management programme to actively manage the public debt portfolio and minimise refinancing risk. Leveraging on an improved macroeconomic environment, Government issued relatively less costly longer dated bonds to refinance existing shorter dated and more expensive bonds under an inverted yield.
- 47. In 2017, a total of GH¢4.2 billion of short and medium term domestic debt was reprofiled to the long end. In addition, an amount of about GH¢2.3 billion held in a Temporary Pension Fund Account, previously in 91-Day treasury bills was converted into various medium to long-term Government bonds. This did not only improve the debt profile by tenor as shown in Figure 5.1 but also resulted in an interest cost savings of about GH¢300.00 million compared to the 2017 budgeted interest cost.



Figure 5.9: Extension of Domestic Debt Maturity Profile, 2014-2017

Source: MoF

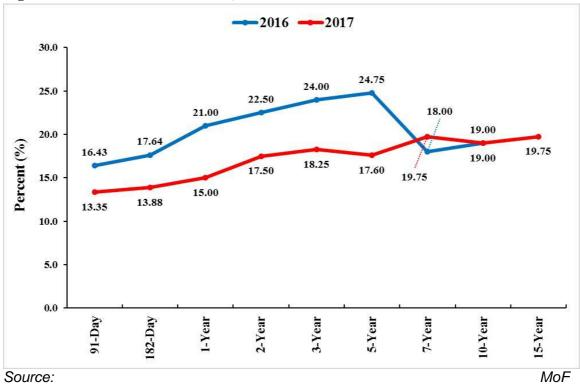
48. The stock of the 91-Day treasury bill in 2017 declined by about 48.0 percent compared to 2016. Similarly, the stock of the 182-Day treasury bill also declined by 59.7 percent over the same period (Table 5.1).

Table 5.1: Change in Short-Term Domestic Stock, 2016 & 2017

Instrument	2016	2017	% Change				
(In millions of GH¢)							
91-Day	10,477.6	5,444.7	(48.0)				
182-Day	7,112.4	2,867.0	(59.7)				

- The re-profiling effort was supported by the issuance of a 15-Year bond and re-opening of the existing 10 and 7-Year bonds in the course of the year. The programme has so far been largely successful, despite some weekly market liquidity challenges in 2017.
- The liability management operations also impacted on the yield curve. The domestic yield curve saw a slight downward shift in the longer end of the market in 2017 with the introduction of the 15-year bond (Figure 5.2).

Figure 5.2: Domestic Yield Curve, end 2016 & end 2017



Source:

#### SECTION 6: CONTINGENT LIABILITIES AND ON-LENDING LOANS

#### **ON-LENDING**

51. Government's on-lending policy is to recover the proceeds of loans given to State-Owned Enterprises (SOEs).

## **Review of existing On-Lending and Guarantees**

52. As at end 2017, Government had on-lent GH¢9.3 billion (US\$2.1 billion) to SOEs, out of which GH¢8.4 billion (US\$1.8 billion) has been disbursed. Total debt service due and not paid as at end 2017 was GH¢1.3 billion (US\$286.0 million). A total amount of GH¢29 million (US\$6.6 million) has been recovered from the loans, as shown in Figure 6.1. Appendix 4 provides details of Government on-lent facilities to SOEs and outstanding liabilities.

Table 6. 1: Outstanding Amount for On-Lent Facilities to SOEs, 2017

S/N	Name of Institution	Loan Amount	Total Disbursed	Total Debt Service Overdue	Total Repayment
			(In million	is of GH¢)	
1	VRA	1,415.9	1,283.5	678.4	1.0
2	ECG	847.9	679.2	286.6	6.5
3	GWCL	4,264.5	3,989.3	133.8	20.1
4	GRIDCo	452.2	224.4	15.9	-
5	GACL	441.6	441.6	-	-
6	KMA	761.8	761.8	-	-
7	MMTL	104.2	104.2	41.1	1.4
8	TOR	299.0	225.2	-	-
9	MOH/GHS	94.1	94.1	-	-
10	STC	72.0	72.0	4.0	-
11	ADB	329.5	329.5	-	-
13	CCMA	198.7	198.7	103.3	-
14	UMaT	34.4	34.4	-	-
	TOTAL	9,316.0	8,438.0	1,263.1	29.0

Source: MoF

## **New Commitments: On-lent Loans**

53. Government signed two on-lending agreements in 2017 to the sum of US\$386.9 million. This includes a US\$343.9 million facility with Bui Power Authority (BPA) for the financing of the 'Bui Hydroelectric Project'. Additionally, Government signed an on-lending agreement with the National Information Technology Agency (NITA) for an amount of US\$43.1 million, for the financing of the 'Implementation of the Rural Fibre Optic, Data Centre and Provision of Maintenance and Managed Services Project' (Appendix 5).

#### **Government Guaranteed Loans**

54. Government supported SOEs by providing explicit guarantees to facilitate the process of securing credit as well as meet viability gaps. Details of these facilities are provided in Appendix 6.

## **CREDIT RISK ASSESSMENT**

- 55. Sections 66 and 67 of the PFM law provide the mandate for Government to issue guarantees or lend to SOEs. The Act also requires the assessment of SOEs to ascertain their credit risk before the issuance of a Government guarantee or on-lending arrangement.
- 56. In fulfilment of the above legal provisions, a Credit Risk Assessment Framework was developed to help identify, measure and mitigate risks associated with on-lending and government guarantees to SOEs. The framework is used to assess the capacity and willingness of SOEs to repay their debt obligations, based on assessment of financial performance indicators and the evaluation of the business environment under which the entity operates, with the aim of ascertaining their fiscal risks to Government.
- 57. In August 2017, three (3) SOEs; Volta River Authority (VRA), Electricity Company of Ghana (ECG) and Ghana Water Company Limited (GWCL) were assessed using the framework.

## **SECTION 7: OTHER FINANCE ARRANGEMENTS**

#### **ENERGY SECTOR BOND**

- 58. Government in October 2017 sponsored the ESLA PLC, a Special Purpose Vehicle (SPV), to issue a Cedi-denominated medium to long-term amortizing bond on the back of Energy Debt Recovery Levy receivables of the Energy Sector Levies Act, 2015(Act 899) as amended (Act 946).
- 59. The purpose was to refinance existing legacy debts of GH¢10 billion as at 31<sup>st</sup> December 2016 owed by utility and downstream petroleum service providers to banks and trade creditors. The first tranche target was GH¢6 billion, comprising GH¢2.4 billion and GH¢3.6 billion for 7-Year and 10-Year bonds respectively. However, a total amount of GH¢4.8 billion was realised as shown in Table 7.1.

Table 7. 1: 2017 Energy Sector Bond

Instrument	Amount (GH¢'m)	Coupon Rate
7-Year Bond	2,408.6	19.00
10-Year Bond	2,375.4	19.50
Total	4,784.0	

Source: MoF/ESLA PLc Ltd.

60. The issuance was the largest ever local currency corporate bond and saw significant participation by local investors as compared to foreign investors. This was also a first for Public Sector/SOEs debt restructuring in Sub-Saharan Africa.

## SECTION 8: MEDIUM-TERM DEBT MANAGEMENT STRATEGY

- 61. Government debt management objectives as adopted in the 2017-2019 MTDS was to determine an appropriate financing mix of Government public debt portfolio over the medium term.
- 62. The strategy envisaged an increased non-resident investor participation in the domestic bond market and the lengthening of the maturity profile by the increased issuance of the 7-Year, 10-Year and 15-Year bonds. The implementation of this strategy in 2017 has led to a reduction in the costs and risks factors which is evident in the domestic debt portfolio (Table 8.1).

Table 8. 1: Cost and Risk Indicators of Existing Debt Portfolio, 2016 and 2017

Risk Indicators		External Debt		Domestic Debt		Public Debt	
		2016	2017	2016	2017	2016	2017
Cost of Debt	Weighted Average Interest Rate (%)	4.3	4.3	20.0	17.4	11.3	10.6
Refinancing	Average Time to Maturity (ATM) - Years	9.3	9.1	5.5	7.2	7.7	8.2
Risk	Debt Maturing in 1 year (% of total)	7.2	6.7	54.5	29.5	28.1	17.7
	Average Time to Refixing (ATR) - Years	8.6	8.5	5.5	7.2	7.2	7.9
Interest Rate Risk	Debt Refixing in 1 year (% of total)	26.1	22.5	54.5	29.5	38.7	25.9
	Fixed Rate Debt (% of total debt)	77.6	80.8	100	100	87.5	90.0
Foreign	FX debt (% of total debt)					55.7	52.0
Currency (FX) Risk	Short Term FX debt (% of reserves)					23.0	14.8

Source: MoF

- 63. The MTDS analysis shows total public debt portfolio as at end 2017, had a weighted average interest rate of 10.6 percent, of which, external debt contributed 4.3 percent. This reflects a mix of debt contracted on concessional and commercial terms. The weighted average interest rate of domestic debt was 17.4 percent which is an improvement over the 2016 figure of 20.0 percent.
- 64. The domestic debt portfolio has an improved Average Time to Maturity (ATM) of 7.2 years compared to that of the 2016 portfolio of 5.5 years due to the re-profiling of the domestic debt stock. In terms of maturity profile, the share of domestic debt maturing in one year was 29.5 percent in 2017 compared to 54.5 percent in 2016 as a result of the increase in the proportion of medium to longer-dated instruments in the portfolio.
- 65. Interest rate risk was moderate for both external and domestic debt. The share of the public debt portfolio requiring re-fixing in a year declined from 38.7 percent in 2016 to 25.9 percent in 2017. This was largely due to the re-profiled short term domestic debt and the relatively small proportion of variable-rate external debt. More than half of the total debt portfolio (52%) is exposed to exchange rate risk. The main exposure of the debt portfolio was to the USD (68.3%) and EUR (20.9%).

# SECTION 9: PUBLIC DEBT MANAGEMENT REFORMS AND INITIATIVES

66. The strategic objective of Government debt management is to borrow at minimum cost and with a prudent degree of risk, while helping to develop the domestic capital market. Accordingly, the following reforms and initiatives were pursued to help address structural weaknesses in public debt management:

## **Legal and Regulatory Framework**

67. In addition to Article 181 of the 1992 Constitution, debt management operations are now guided by Sections 54 to 78 of the Public Financial Management law. The law replaces the Loans Act, 1970 (Act 335). All applicable provisions of the PFM Act were incorporated into debt management activities to ensure full compliance and the avoidance of sanctions and penalties.

# **Domestic Debt Market Development**

- 68. **Building Benchmark Securities**: In 2017, Government spearheaded the successful reopenings of and tap-ins into existing 5-Year, 7-Year, 10-Year and 15-Year Treasury bonds, selling impressive benchmark amounts.
- 69. **Portfolio and Instrument Diversification**: In efforts to provide domestic investors with diverse range of instruments, Government in 2017 issued its maiden 15-year bond with a call option.
- 70. **Communication with Market Participants**: Throughout the year 2017, Government increased its engagement with investors through a series of town hall meetings, conference calls and investor presentations. This was aimed at enhancing investor knowledge of the Ghanaian economy and its debt management initiatives.
- 71. Government intends to continue ongoing activities to develop the domestic debt market including:
  - Implementation of liability management operations;
  - Increase supply of medium to long-term Government securities;
  - Consolidate the number of debt issues and create benchmark securities to improve market liquidity in the instrument; and
  - Actively engage market participants to improve the demand for Government securities.
- 72. Government also intends to develop National Borrowing Guidelines to regulate the acquisition of concessional and non-concessional loans/credit both by Ministries, Departments and Agencies (MDAs) and SOEs in line with the medium-term debt management strategy.

## **SECTION 10: CONCLUSION**

- 73. Government undertook sound fiscal and debt management policies in the year 2017. In the year under review, the Cedi depreciated against the Dollar at a steady rate and ended at 4.9 percent. Real GDP growth for 2017 is projected at 7.9 percent and for the first time in a decade the primary balance recorded a surplus.
- 74. Government's revised medium term debt strategy for the year under review was to lengthen the maturity profile of the domestic debt. As part of Government's initiatives, a maiden 15-year bond was issued. Government was also able to successfully convert public pension funds which were predominantly in 91-Day T-Bills into longer-dated instruments. The liability management operations of Government, together with a robust effective market communication strategy, resulted in an upward sloping yield curve in the domestic debt market.
- 75. In addition to the above achievements was the significant decline in debt maturing in one year for domestic instruments from 67.9 percent in 2016 to 29.5 percent as a result of the pay down of short-term debt, significantly reducing the refinancing risk in the debt portfolio. Government also paid off the remaining amount of US\$199 million on its maiden Eurobond issued in 2007 which matured in October 2017.
- 76. Despite these achievements, there remain some challenges and risk factors within the public debt portfolio which require attention. There is the need to broaden the investor base domestically to minimise the current dominant presence of foreign investors by actively engaging local investors.

#### **GLOSSARY**

Amortisation Repayments of principal on a loan, excluding interest payments.

Average Time to Maturity The average time to maturity measures the weighted average time

to maturity of all the principal payments in the portfolio.

Bonds Debt securities that give holders unconditional right to fixed

income or contractually determined payments on a specified date

or dates.

Credit Risk Credit risk refers to the risk that a borrower may not repay a loan

and that the lender may lose the principal of the loan or the interest

associated with it.

Buy-back The repurchase by a debtor government of all or a portion of its

external debt at a discount from face value.

Bilateral Debt Debt contracted from sovereign countries.

Commercial Debt Short-term borrowing from banking institutions other than Official

Development Assistance.

Concessional loans These are loans that are extended on terms substantially generous

than loans contracted on the market.

Contingent Liability Obligations that do not arise unless a particular, discrete event(s)

occurs in the future.

Coupon The annual interest rate paid on a bond, expressed as a percentage

of the face value.

Debt Re-profiling A relatively light form of sovereign debt restructuring in which the

tenor of a government's liabilities is extended in maturity, but

coupons and principal are not cut.

Debt service Debt payments in respect of both principal and interest.

Debt-to-GDP Ratio of a country's gross public debt to a country's gross

domestic product.

Debt Relief Any form of debt reorganization that relieves the overall burden of

debt.

Disbursed Outstanding Debt The amount, at any given time disbursed and outstanding less

principal repayments.

Disbursement The transfer of the committed loan amount from the lender to the

borrower, once contractual conditions are fulfilled.

Domestic Debt Debt issued in the domestic capital market.

Escrow Account Account into which proceeds are paid to pay off future debt

service.

ESLA The Energy Sector Levy Act, 2015 (Act 899) is an Act to

consolidate existing energy sector levies to promote prudent and efficient utilization of the proceeds generated from the levies, impose a price stabilisation and recoveries levy, facilitate sustainable long-term investments in the energy sector and to

provide for related matters.

ESLA PLC A Special Purpose Vehicle (SPV) incorporated as a public limited

liability company to issue long-term bonds to resolve energy

sector debts due banks and trade creditors.

Eurobond Bond issued by a borrower in a foreign country, denominated in a

Eurocurrency (e.g. US dollar, Canadian dollar, yen, euro, etc.), under-written and sold by an international syndicate of financial

institutions.

External Debt Debt issued to foreigners outside the domestic capital market.

Gross Domestic Financing Total financing including maturities.

Gross Domestic Product The market value of all final goods and services produced within a

country in a given period. The GDP is determined using data for production, expenditures, or income and is presented in current or

constant prices.

Gross Public Debt The cumulative aggregate of the net of all government

borrowings (drawdowns) less principal repayments, and denominated in a single reporting currency as of the end of a

reporting period.

Interest Payment The amount paid periodically over a period to a lender as

compensation for use of capital.

Interest Rate The cost or price of borrowing, or the gain from lending,

normally expressed as an annual percentage amount.

International Capital Market Financial markets for selling and buying of long-term debt or equity backed securities.

Letter of Credit A financial instrument that specifies a letter from a bank

guaranteeing that a buyer's payment to a seller would be received on time and for the correct amount. In the event that the buyer is unable to make payment on the purchase, the bank will be required to cover the full or remaining amount of the

purchase.

Maturity Is the remaining time until the expiration or the repayment of

the instrument.

MTDS A Debt Management Strategy planned to be implemented over

the medium term (three to five years) in order to achieve a composition of a desired debt portfolio with regards to the cost-

risk trade-off.

Multilateral Debt Debt contracted from multilateral institutions such as World

Bank, IMF and development banks.

Net Borrowing The difference between Issuance and Redemption.

Net Domestic Financing New debt issuance required to partly fund the budget deficit

from domestic sources less maturities.

Net Public Debt Gross public debt less the assets of Government

On-lending Government borrowed funds lent to State-Own Enterprises and

other institutions. Government would generally do this as a

measure to promote strategic policy implementation.

PFM Act The Public Financial Management Act, 2016 (Act 921) is an

Act to regulate the financial management of the public sector within a macroeconomic and fiscal framework; to define responsibilities of persons entrusted with the management and

control of public funds, assets, liabilities and resources.

Principal Repayment Payment made towards reducing disbursed outstanding debt.

Public Debt Total debt obligations of Government and guaranteed public

sector agencies.

Publicly Guaranteed Debt Debt liabilities of public and private entities, the servicing of

which is contractually guaranteed by Government.

Refinancing Risk The risk associated with a borrower not being able to borrow to

repay existing debt.

Roll Over The extension or transfer of debt from one period to the next.

Special Purpose Vehicle A subsidiary company with an asset or liability structure and

legal status that makes its obligations secure even if the parent

company goes bankrupt.

Short-Term Debt Outstanding debt with a maturity of less than one year.

Sinking Fund A fund created by a borrower for the purpose of settling debt

obligations.

State-Owned Enterprise A legal entity partially or wholly owned by government in

order to conduct business on or on behalf of Government.

Yield The return on an investment or interest received from holding a

particular security. The yield is usually expressed as an annual percentage rate based on the investment's cost, current market

value or face value.

Yield Curve A graph that shows the mathematical relationship computed

across all government securities (or other securities) between

yield and maturity.

# **APPENDICES**

Appendix 1A: Gross Public Debt (in millions of GH¢), 2014-2017

/N Item	2014	2015	2016	201
		ross Public Del	ot (GH¢'million)	
1 External Debt	44,530.0	59,912.8	68,859.6	75,787.2
2 Domestic Debt	35,040.2	40,322.1	53,403.4	66,768.9
3 Total Public Debt	79,570.2	100,234.9	122,263.0	142,556.
	Ex	ternal Debt Sto	ck (GH¢'million)	
4 Multilateral	15,731.8	20,422.0	23,208.2	28,427.
5 Bilateral	7,339.1	8,627.5	10,255.9	11,800.2
6 Export Credits	3,718.7	4,465.6	5,501.8	6,453.4
7 Commercial	21,459.1	30,863.3	35,395.5	35,559.
8 International Captital Market	8,123.2	13,402.9	16,519.5	17,131.7
9 Private Commercial	6,046.4	6,876.3	7,237.5	7,814.1
10 Total External Debt	44,530.0	59,912.8	68,859.6	75,772.
	Do	mestic Debt Sto	ock (GH¢'million)	
11 A. Marketable Debt	25,817.6	30,177.2	39,804.5	53,488.4
12 Short-Term Instruments	13,686.1	18,244.1	20,105.2	11,996.8
13 91-Day Treasury Bill	7,939.4	9,317.9	10,477.6	5,444.7
14 182-Day Treasury Bill	4,493.4	8,149.6	7,112.4	2,867.0
15 1-Year Treasury Note	1,253.3	776.6	2,515.3	3,685.2
16 Medium-Term Instruments	12,131.5	11,933.1	19,699.3	36,697.8
17 2-Year Fixed Treasury Note	2,746.2	2,086.3	4,227.0	6,400.6
18 2-Year USD Domestic Bond	-	-	395.9	418.0
19 3-Year USD Domestic Bond	-	-	-	977.8
20 3-Year Floating Treasury Note	202.5	-	-	_
21 3-Year Fixed Rate Bond	4,909.0	5,062.8	6,658.6	7,255.5
22 3-Year Stock (SSNIT)	1,281.8	1,073.6	1,137.0	881.8
23 5-Year GoG Bond	2,790.2	3,508.6	6,480.0	11,204.0
24 7-Year GoG Bond	201.7	201.7	201.7	2,150.5
25 10-Year GoG Bond	-	-	599.0	7,409.6
26 Long-Term Instruments	-	_	-	4,793.8
27 15-Year GoG Bond	-	_	-	4,793.8
28B. Non-Marketable Debt	8,650.9	9,725.1	13,110.9	13,052.
29 GoG Petroleum Financed Bonds	80.0	80.0	80.0	80.0
30 TOR Bonds	682.0	682.0	572.0	514.8
31 Long-Term Govt Stock	7,417.4	8,491.6	11,987.4	11,987.4
32 Revaluation Stock	361.1	361.1	361.1	361.
33 Other Government Stock	1.0	1.0	1.0	_
Telekom Malaysia Stocks	109.5	109.5	109.5	109.:
35 C. Standard Loans	571.7	419.9	488.0	227.
36 Total Domestic Debt (A+B+C)	35,040.2	40,322.1	53,403.4	66,768.
			Debt (GH¢'millio	
37 A. Banking System	18,386.9	20,354.6	27,834.4	23,619.
38 Bank of Ghana	8,496.7	9,925.4	13,056.2	13,002.0
39 Deposit Money Banks	9,890.2	10,429.1	14,778.2	10,616.
40 B. Non-Bank Sector	10,106.9	12,830.3	13,486.6	17,256.
41 SSNIT	1,563.3	1,502.6	1,463.4	1,402.0
42 Insurance Companies	63.3	80.9	179.0	340.:
43 Other Holders	8,480.3	11,246.8	11,844.1	15,513.
44 C. Foreign Sector	5,974.7	6,717.4	11,594.4	25,665.
45 D. Other Standard Loans	571.7	419.9	488.0	227.
46 Total (A+B+C+D)	35,040.2	40,322.1	53,403.4	66,768.
TO E OME (ELLD   C   D)			ebt (% of GDP)	00,700.
		OTOSS TUDIE DE	w (/o or GDI)	
47 Gross External Daht/GDP		12.2	41.2	27 1
47 Gross External Debt/GDP 48 Gross Domestic Debt/GDP	39.3 30.9	43.2 29.1	41.2 31.9	37.1 32.7

<sup>\*</sup>This table excludes the assets related to debt service

Appendix 1B: Gross Public Debt (in millions of US\$), 2014-2017

S/NItem	2014	2015	2016	2017
	G	Fross Public Deb	ot (US\$'million)	
1External Debt	13,871.8	15,781.9	16,461.0	17,160.4
2Domestic Debt	10,915.6	10,621.4	12,766.2	15,118.4
3 Total Public Debt	24,787.4	26,403.3	29,227.1	32,278.8
		ternal Debt Stoc		/
4Multilateral	4,900.7	5,379.4	5,548.0	6,436.8
5 Bilateral	2,286.2	2,272.6	2,451.7	2,671.9
6 Export Credits	1,158.4	1,176.3	1,315.2	1,461.2
7 Commercial	6,684.9	8,129.8	8,461.3	8,051.7
8 International Captital Market	2,530.5	3,530.5	3,949.0	3,879.1
9 Private Commercial	1,883.6	1,811.3	1,730.1	1,769.3
10 Total External Debt	13,871.8	15,781.9	16,461.0	17,157.0
		mestic Debt Stoo		,
11A. Marketable Debt	8,042.6	7,949.1	9,515.3	12,111.3
12 Short-Term Instruments	4,263.5	4,805.8	4,806.2	2,716.4
13 91-Day Treasury Bill	2,473.3	2,454.5	2,504.7	1,232.8
14 182-Day Treasury Bill	1,399.8	2,146.7	1,700.2	649.2
15 1-Year Treasury Note	390.4	204.6	601.3	834.4
16 Medium-Term Instruments	3,779.2	3,143.3	4,709.1	8,309.4
17 2-Year Fixed Treasury Note	855.5	549.6	1,010.5	1,449.3
18 2-Year USD Domestic Bond	-	-	94.6	94.6
19 3-Year USD Domestic Bond	-	-	_	221.4
20 3-Year Floating Treasury Note	63.1	_	_	
21 3-Year Fixed Rate Bond	1,529.2	1,333.6	1,591.8	1,642.9
22 3-Year Stock (SSNIT)	399.3	282.8	271.8	199.7
23 5-Year GoG Bond	869.2	924.2	1,549.1	2,536.9
24 7-Year GoG Bond	62.8	53.1	48.2	486.9
25 10-Year GoG Bond	-	-	143.2	1,677.7
26 Long-Term Instruments		-		1,085.4
27 15-Year GoG Bond		_	_	1,085.4
28B. Non-Marketable Debt	2,694.9	2,561.7	3,134.2	2,955.5
29 GoG Petroleum Financed Bonds	24.9	21.1	19.1	18.1
30 TOR Bonds	212.5	179.6	136.7	116.6
31 Long-Term Govt Stock	2,310.6	2,236.8	2,865.6	2,714.3
32 Revaluation Stock	112.5	95.1	86.3	81.8
33 Other Government Stock	0.3	0.3	0.2	-
34 Telekom Malaysia Stocks	34.1	28.8	26.2	24.8
35 C. Standard Loans	178.1	110.6	116.7	51.6
36 Total Domestic Debt (A+B+C)	10,915.6	10,621.4	12,766.2	15,118.4
3010tti Domestie Dest (111210)			Debt (US\$'million)	
37A. Banking System	5,727.8	5,361.7	6,653.9	5,348.1
38 Bank of Ghana	2,646.9	2,614.5	3,121.1	2,944.2
39 Deposit Money Banks	3,081.0	2,747.2	3,532.8	2,403.9
40B. Non-Bank Sector	3,148.5	3,379.7	3,224.0	3,907.3
41 SSNIT	487.0	395.8	349.8	317.6
42 Insurance Companies	19.7	21.3	42.8	77.1
43 Other Holders	2,641.8	2,962.6	2,831.4	3,512.6
44C. Foreign Sector	1,861.2	1,769.5	2,771.7	5,811.4
45D. Other Standard Loans	178.1	110.6	116.7	51.6

Appendix 2: List of Outstanding External Loans as at end 2017

				Disbursed
C/NCroditor	Project Title	Agreement	Maturity	Outstanding
5/NCTeulior	rioject filie	Date	Date	Debt
				(GH¢'million)
1ABED	Rehab. of Transport Sector 2nd Prog. Pj.	16/09/1993	30/09/2029	13.7
2ABED	Korle Lagoon Rehabilitation Project	04/07/1996		
3ABED	Bolgatanga Hospital Rehabilitation Proj.	06/08/1998		5.1
4ABED	Tamale Storm Water Drainage Project	26/11/1998		
5ABED	Achimota-Anyinam Road Project "USD".	16/09/1999		
6ABED	Small Farms Irrigation Project II	20/07/2000		
7ABED	Korle Lagoon Rehab Pj (Additional loan)	27/09/2000		
8ABED	Line of credit to Agric Dev't Bank	12/07/2001		
9ABED	Rehab. of Bolgatanga Regional Hosp. AL Tetteh Quarshie Mamfe Road Project	06/11/2003		
10ABED 11ABED		01/01/2003 20/09/2004	01/05/2034	1
12ABED	Basic Edn Support In Ash & BA Regions Construction of Seven (7) Bridges	14/09/2004		
13 ABED	Radiotherapy and Nuclear Medicine Treat'mt Ser. Pj	04/03/2009		20.0
14ABED	Construction of Trauma & Acute Pain Centre Proj. in Korle -Bu	16/01/2011	31/12/2039	
15 ABED	Integrated Rural Development Project	12/10/2012		
_	Kumasi (Barekese) Water Works - Additional Works	13/08/2011		
	Rehabilitation and Upgrading of Tamale Teaching Hospital Phase II	31/03/2014		
	Accelerating TB Case Detection in Ghana	17/02/2016		
19ADF	Rehab. of Transport Sector 2nd Prog. Pj.	16/09/1993	30/09/2029	
20ADF	Korle Lagoon Rehabilitation Project	04/07/1996		
21 ADF	Bolgatanga Hospital Rehabilitation Proj.	06/08/1998	01/12/2021	5.1
22ADF	Tamale Storm Water Drainage Project	26/11/1998	30/09/2030	19.0
23ADF	Achimota-Anyinam Road Project .	16/09/1999	01/01/2030	13.5
24ADF	Small Farms Irrigation Project II	20/07/2000	01/01/2028	15.6
25 ADF	Korle Lagoon Rehab Pj (Additional loan)	27/09/2000	01/07/2026	11.5
26ADF	Line of credit to Agric Dev't Bank	12/07/2001	01/02/2020	1.4
27ADF	Rehab. of Bolgatanga Regional Hosp. AL	06/11/2003		
28ADF	Tetteh Quarshie Mamfe Road Project	01/01/2003	01/05/2034	
29ADF	Basic Edn Support In Ash & BA Regions	20/09/2004		
30ADF	Construction of Seven (7) Bridges	14/09/2006		
31ADF	Radiotherapy and Nuclear Medicine Treat'mt Ser. Pj	04/03/2009		20.0
32ADF	Construction of Trauma & Acute Pain Centre Proj. in Korle -Bu	16/01/2011		i e
33 ADF	Integrated Rural Development Project	12/10/2012		
34ADF	Anyinam-Kumasi Road Construction	20/12/1985		
35 ADF	Poverty Reduction Project.	29/05/1998		
36ADF 37ADF	Food Crops Devt. Project	29/05/1998		
38ADF	Small Scale Irrigation Devt Pj. Poverty Reduction Project	29/05/1998 29/05/1998		
39ADF	Food Crops Devt Project	29/05/1998		
40ADF	Small-Scale Irrigation Dev. Pj.	29/05/1998		1
41ADF	Achimota-Anyinam Road Rehab. Pj.	29/05/1998		
42ADF	Poverty Reduction Project	29/05/1998		
43ADF	Fourth Line of credit to Agric Dev't. Bank	10/09/1999		
44ADF	Rural Financial Service Pj.	08/03/2001	01/01/2051	
45 ADF	Tetteh-Quarshie-Mamfe Road Project	08/03/2001	01/03/2051	64.1
46ADF	Cashew Development Project	08/03/2001		
47ADF	Inland Valleys Rice Development Project	23/05/2001	01/05/2051	
48ADF	Tetteh-Quarshie-Mamfe Road Project	08/03/2001	01/03/2051	•
49ADF	Inland Valleys Rice Development Project	23/05/2001	01/05/2051	19.3
50ADF	Tema-Aflao Road Rehab. Akatsi-Aflao	02/08/2002	30/06/2052	88.9
51ADF	Livestock Development Project	02/08/2002	01/05/2052	138.0
52ADF	Tema-Aflao Road Rehab. Akatsi-Aflao	02/08/2002	01/05/2052	0.0
53ADF	Akatsi-Dzodze-Noepe RD. Upgrading Pj.	18/07/2003	01/03/2053	89.2
54ADF	Community Forestry Management Project	16/04/2003		•
55ADF	UEMOA Road Programme I	18/12/2003	01/10/2053	131.0
56ADF	Rural Enterprise Project <agric-based></agric-based>	16/04/2003		6.3
57ADF	Community Forestry Management Project	16/04/2003		21.0
58ADF	Health Services Rehab Project III	04/06/2003	01/05/2053	
59ADF	Nerica Rice Dissemination Project	17/10/2003	01/10/2053	23.7
60ADF	Rural Enterprise Pj.(agric-based)	16/04/2003	01/11/2052	46.4

<sup>\*</sup>new loans which have not yet been disbursed

SNACFGRIGO   Froject III	Outstanding Debt (GH¢'million 19.9 14.6 0.0 13.0 8.9 108.6
61ADP   Community Forestry Management Project   160412003   160412003   10052053   163ADP   Leaths Services Rehabilitation Project III -Additional loan   18122003   10052053   163ADP   Community Forestry Management Project   18072003   10152053   18072003   10152053   18072003   10152053   18072003   10152054   18072003   10152054   18072003   10152054   18072003   10152054   18072003   10152054   18072003   10152054   18072003   10152054   18072003   10152054   18072003   10152054   18072003   10152055   18072005   10152055   1807	(GH¢'million 19.9 14.6 0.0 13.0 8.9
GADP	19.9 14.6 0.0 13.0 8.9
61 ADF	19.9 14.6 0.0 13.0 8.9
GSADF   Community Forestry Management Project   18/07/2003   01/1/2052   01/1/2052   05/04/2054   01/04/200	0.0 13.0 8.9
GSADF   Community Forestry Management Project   18/07/2003   01/1/2052   01/1/2052   05/04/2054   01/04/200	13.0 8.9
65ADF	8.9
GoADF	
67ADF	108 6
SSADF   Sestes and Trypanosomiasis Free Areas Pj.   1504/2005   01/11/2005   02/07/2005   3006/2005   70/ADF   Second Poverty Reduction Support Loan   06/10/2005   01/05/2005   70/ADF   Second Poverty Reduction Support Loan   06/10/2005   01/05/2005   70/ADF   Second Poverty Reduction Froject   29/05/2006   01/05/2005   01/05/2005   73/ADF   Acera Sewerage Improvement project   19/05/2006   01/05/2005   01/05/2005   73/ADF   Acera Sewerage Improvement project   29/06/2006   01/11/2006   73/ADF   Afram Plains Agric. Dev't Project   77/05/2007   01/07/2007   73/ADF   Afram Plains Agric. Dev't Project   77/05/2007   01/07/2007   73/ADF   Owner System Reinforcement Project   04/03/2008   01/01/2005   01/01/2005   73/ADF   Owner System Reinforcement Project   04/03/2008   01/01/2005   01/	100.0
GSADF   Seport Market and Quality Awareness Pg.   2907/2005   3006/2055   71   ADF   Second Poverty Reduction Support Loan   06/10/2005   01/05/2055   71   ADF   Second Poverty Reduction Project   2311/2005   01/12/2055   72   ADF   Accra Sewerage Improvement project   2906/2006   01/03/2056   73   ADF   Adram Plains Agric, DevY Project   2906/2006   01/03/2057   74   ADF   Shanar Spoten in 300x Power Inter-connection Project   17/05/2007   01/07/2057   74   ADF   Shanar Spoten in 300x Power Inter-connection Project   17/05/2007   01/07/2057   0	125.3
TOADF	48.9
TADF	90.1
72 ADF	277.5
25ADF	128.7
TABLE	286.1
TSADF	124.8
Total   Tota	84.1
TRADF   Sender Responsive Skills and Community Dev't, Pj.	131.9
78ADF	225.5
199ADF	12.2
SOADF	621.8
SIADF   Akatsi-Dzodze-Neope Road Upgrading Pj- Additional Loan   10/06/2009   01/01/2049	24.5
S2ADF	134.6
83ADF	309.2
84ADF	297.4
85ADF   Rural Enterprise Programme III (REP III)   15/11/2013   15/07/2053   38ADF   Program Based Operation   03/12/2015   09/01/2046   38/ADF   Program Based Operation   03/12/2015   09/01/2046   38/ADF   Cleartricity Distribution System Reinforcement and Extension   07/04/2015   01/04/2056   38/ADF   Accra Urban Transport Project   16/11/2016   01/04/2034   38/ADF   Public Financial and Private Sector Competiveness Support Programs II (PFMPSCSP II)   10/02/2017   10/08/2047   19/08/2017   18/12/2028   27/08/2029   18/12/2028   28/07/2009   31/12/2023   18/12/2028   18/12/2008	224.4
86 ADF         Program Based Operation         03/12/2015         09/01/2046           87 ADF         Electricity Distribution System Reinforcement and Extension         07/04/2015         01/04/2015         01/04/2015         01/04/2015         01/04/2015         01/04/2015         01/04/2015         01/04/2015         01/04/2015         01/04/2015         01/04/2015         01/04/2015         01/04/2015         01/04/2014         01/04/2015         01/04/2015         01/04/2015         01/04/2015         01/04/2015         01/04/2014         02/04/2014	214.0
87ADF         Electricity Distribution System Reinforcement and Extension         07/04/2015         01/04/2056           88ADF         Accra Urban Transport Project         16/11/2016         01/04/2034           89ADF         Public Financial and Private Sector Competiveness Support Prog- Phase II (PFMPSCSP II)         11/02/2017         10/08/2017           90ADF         Accra Sanitation Project         19/09/2017         19/09/2017         19/09/2017           91BAAG         Sogakope District Hospital         25/02/2000         30/09/2021           92BAAG         Begoro District Hospital - 60 Beds Proj.         08/06/2001         31/03/2023           93BAAG         Iurnkey Construction of Five (5) Polyclinics         18/12/2008         27/05/2022           94BAAG         Supply & Installation of Steel Bridges in Wa         28/07/2009         31/12/2023           95BAAG         Five Polyclinics Phase II         26/11/2010         30/09/2026           96BAAG         Upgrading of Highway Infrastructure - Steel Bridges II         29/11/2010         31/09/2029           97BAAG         Rehabilitation of the Adomi Bridge         01/01/2012         30/09/2029           99BAAG         Imprevement of Water Treatment plants(Five Towns)         09/01/2012         30/09/2029           99BAAG         Imprevement of Road Safety - Implementation of Photovolta	244.3
88ADF         Accra Urban Transport Project         16/11/2016         01/04/2034           88ADF         Public Financial and Private Sector Competiveness Support Prog- Phase II (PFMPSCSP II)         10/02/2017         10/08/2047           90ADF         Accra Sanitation Project         19/09/2010         19/09/2017	39.8
89ADF	3.2
90 ADF	211.6
91 BAAG   Sogakope District Hospital   25/02/2000   30/09/2021   22 BAAG   Begoro District Hospital - 60 Beds Proj.   08/06/2001   31/03/2023   31/03/2023   32 BAAG   Turnkey Construction of Five (5) Polyclinics   18/12/2008   27/05/2022   34 BAAG   Supply & Installation of Steel Bridges in Wa   28/07/2009   31/12/2023   95 BAAG   Five Polyclinics Phase II   26/11/2010   30/09/2026   60 BAAG   Upgrading of Highway Infrastructure - Steel Bridges II   29/11/2010   31/12/2028   97 BAAG   Rehabilitation of the Adomi Bridge   01/01/2012   30/09/2030   98 BAAG   Improvement of Water Treatment plants(Five Towns)   09/01/2012   30/09/2030   98 BAAG   Improvement of Water Treatment plants(Five Towns)   09/01/2012   30/09/2039   99 BAAG   Rural Health Centers - Five Polyclinics Phase III   31/08/2012   30/09/2027   100 BAAG   Enhancement of Road Safety- Implementation of Photovoltaic-Based Street Lighting   25/10/2012   15/11/2029   101 BAAG   Implementation of Pedestrian Bridges at Hazardous Road Locations in Ghana   25/10/2012   31/01/2031   102 BADB   Construction of Hangar for Ghana Airforce   25/08/2011   09/10/2023   103 BADB   Financing of Civil Engineering Works - Eastern Corridor Road Project*   17/04/2013   17/10/2032   104 BBNV   Construction of 7 District Hospitals and Provision of Integrated IT Systems in Ghana   03/10/2014   15/10/2024   105 BBP   Construction of 7 District Hospitals and Provision of Integrated IT Systems in Ghana   03/10/2014   15/12/2024   107 BELG   Elmina Fishing Harbour & Benya Lagoon Restor. Pj   11/05/2006   31/12/2035   108 BELG   Koforidua Water Supply PJ Phase I   07/09/2006   31/12/2035   108 BELG   Koforidua Water Supply System (North of Kpong)   20/03/2008   15/06/2018   111 BHI   ATMA Water Supply System (North of Kpong)   20/03/2008   15/06/2018   112 BHI   3K Water Supply Project   07/01/2010   15/12/2034   115 BMH   Rehab of Sefwi-Wiawso Benkyema Junction Road PJ   08/11/2004   01/02/2019   116 BMH   Sub-Transmission Implementation Project, Accra- Kumasi   29/12/2004   15	1.2
93 BAAG	13.7
94BAAG         Supply & Installation of Steel Bridges in Wa         28/07/2009         31/12/2023           95BAAG         Five Polyclinics Phase II         26/11/2010         30/09/2026           96BAAG         Upgrading of Highway Infrastructure - Steel Bridges II         29/11/2010         31/12/2028           97BAAG         Rehabilitation of the Adomi Bridge         01/01/2012         30/09/2039           98BAAG         Improvement of Water Treatment plants(Five Towns)         09/01/2012         30/09/2029           99BAAG         Rural Health Centers - Five Polyclinics Phase III         31/08/2012         30/09/2027           100BAAG         Enhancement of Road Safety- Implementation of Photovoltaic-Based Street Lighting         25/10/2012         15/11/2029           101BAAG         Implementation of Pedestrian Bridges at Hazardous Road Locations in Ghana         25/10/2012         31/01/2031           102BADB         Construction of Hangar for Ghana Airforce         25/08/2011         09/10/2023           103BADB         Financing of Civil Engineering Works - Eastern Corridor Road Project*         17/04/2013         17/10/2032           104BBNV         Construction of Drinking Water Facility         30/12/2013         30/10/2012         15/12/2024           105BBP         Construction of 7 District Hospitals and Provision of Integrated IT Systems in Ghana         03/10/2012	37.0
95BAAG         Five Polyclinics Phase II         26/11/2010         30/09/2026           96BAAG         Upgrading of Highway Infrastructure - Steel Bridges II         29/11/2010         31/12/2028           97BAAG         Rehabilitation of the Adomi Bridge         01/01/2012         30/09/2030           98BAAG         Improvement of Water Treatment plants(Five Towns)         09/01/2012         30/09/2029           99BAAG         Rural Health Centers - Five Polyclinics Phase III         31/08/2012         30/09/2027           100BAAG         Enhancement of Road Safety- Implementation of Photovoltaic-Based Street Lighting         25/10/2012         15/11/2029           101BAAG         Implementation of Pedestrian Bridges at Hazardous Road Locations in Ghana         25/10/2012         31/01/2031           102BADB         Construction of Hangar for Ghana Airforce         25/08/2011         09/10/2023           103BADB         Financing of Civil Engineering Works - Eastern Corridor Road Project*         17/04/2013         17/10/2032           103BADB         Construction of Drinking Water Facility         30/12/2010         15/06/2019           105BBP         Construction of 7 District Hospitals and Provision of Integrated IT Systems in Ghana         03/10/2012         15/12/2024           107BELG         Elmina Fishing Harbour & Benya Lagoon Restor. Pj         11/05/2006         31/12/2035	20.1
96 BAAG	24.6
97BAAG         Rehabilitation of the Adomi Bridge         01/01/2012         30/09/2030           98BAAG         Improvement of Water Treatment plants(Five Towns)         09/01/2012         30/09/2029           99BAAG         Rural Health Centers - Five Polyclinics Phase III         31/08/2012         30/09/2027           100BAAG         Enhancement of Road Safety- Implementation of Photovoltaic-Based Street Lighting         25/10/2012         15/11/2029           101BAAG         Implementation of Pedestrian Bridges at Hazardous Road Locations in Ghana         25/10/2012         31/01/2031           102BADB         Construction of Hangar for Ghana Airforce         25/08/2011         09/10/2023           103BADB         Financing of Civil Engineering Works - Eastern Corridor Road Project*         17/04/2013         17/10/2032           104BBNV         Construction of Drinking Water Facility         30/12/2010         15/06/2019           105BBP         Construction of 7 District Hospitals and Provision of Integrated IT Systems in Ghana         03/10/2012         15/12/2024           106BELG         Clinical Laboratory Improvement Project         17/12/2004         03/10/2012         15/12/2024           107BELG         Elmina Fishing Harbour & Benya Lagoon Restor. Pj         11/05/2006         31/12/2035           109BELG         Rehabilitation of Kpong Pumping Station         01/01/2010 <td>38.7</td>	38.7
98BAAG	33.8
99BAAG         Rural Health Centers - Five Polyclinics Phase III         31/08/2012         30/09/2027           100BAAG         Enhancement of Road Safety- Implementation of Photovoltaic-Based Street Lighting         25/10/2012         15/11/2029           101BAAG         Implementation of Pedestrian Bridges at Hazardous Road Locations in Ghana         25/10/2012         31/01/2031           102BADB         Construction of Hangar for Ghana Airforce         25/08/2011         09/10/2023           103BADB         Financing of Civil Engineering Works - Eastern Corridor Road Project*         17/04/2013         17/10/2032           104BBNV         Construction of Drinking Water Facility         30/12/2010         15/06/2019           105BBP         Construction of 7 District Hospitals and Provision of Integrated IT Systems in Ghana         03/10/2012         15/06/2019           105BBC         Clinical Laboratory Improvement Project         17/11/2004         03/10/2034           107BELG         Elmina Fishing Harbour & Benya Lagoon Restor. Pj         11/05/2006         31/12/2035           108BELG         Koforidua Water Supply PJ Phase I         07/09/2006         31/12/2035           109BELG         Rehabilitation of Kpong Pumping Station         01/01/2010         31/10/2013           111BHI         ATMA Water Supply System (North of Kpong)         20/03/2008         15/06/2018 <td>68.0</td>	68.0
100 BAAG	40.0
101 BAAG	45.6
102 BADB	40.3
103 BADB         Financing of Civil Engineering Works - Eastern Corridor Road Project*         17/04/2013         17/10/2032           104 BBNV         Construction of Drinking Water Facility         30/12/2010         15/06/2019           105 BBP         Construction of 7 District Hospitals and Provision of Integrated IT Systems in Ghana         03/10/2012         15/12/2024           106 BELG         Clinical Laboratory Improvement Project         17/12/2004         03/10/2034           107 BELG         Elmina Fishing Harbour & Benya Lagoon Restor. Pj         11/05/2006         31/12/2035           108 BELG         Koforidua Water Supply PJ Phase I         07/09/2006         31/12/2035           109 BELG         Rehabilitation of Kpong Pumping Station         01/01/2010         31/12/2039           110 BHI         ATMA Water Supply System (North of Kpong)         20/03/2008         15/06/2018           111 BHI         ATMA Water Supply Project         07/01/2010         15/12/2034           113 BHI         Legon University Hospital and Other Related Works         31/10/2011         15/06/2023           114 BHI         3K Water Supply Project (Phase II)         13/01/2012         16/12/2036           115 BMH         Rehab of Sefwi-Wiawso Benkyema Junction Road PJ         08/11/2004         01/02/2019           116 BMH         Sub-Transmission Implementati	40.1
104 BBNV         Construction of Drinking Water Facility         30/12/2010         15/06/2019           105 BBP         Construction of 7 District Hospitals and Provision of Integrated IT Systems in Ghana         03/10/2012         15/12/2024           106 BELG         Clinical Laboratory Improvement Project         17/12/2004         03/10/2034           107 BELG         Elmina Fishing Harbour & Benya Lagoon Restor. Pj         11/05/2006         31/12/2035           108 BELG         Koforidua Water Supply PJ Phase I         07/09/2006         31/12/2035           109 BELG         Rehabilitation of Kpong Pumping Station         01/01/2010         31/12/2039           110 BHI         ATMA Water Supply System (North of Kpong)         20/03/2008         15/06/2018           111 BHI         ATMA Water Supply Project         07/01/2010         15/12/2034           112 BHI         3K Water Supply Project         07/01/2010         15/12/2034           113 BHI         Legon University Hospital and Other Related Works         31/10/2011         15/06/2023           114 BHI         3K Water Supply Project (Phase II)         13/01/2012         16/12/2036           115 BMH         Rehab of Sefwi-Wiawso Benkyema Junction Road PJ         08/11/2004         01/02/2019           116 BMH         Sub-Transmission Implementation Project, Accra- Kumasi         29/1	37.0
105 BBP         Construction of 7 District Hospitals and Provision of Integrated IT Systems in Ghana         03/10/2012         15/12/2024           106 BELG         Clinical Laboratory Improvement Project         17/12/2004         03/10/2034           107 BELG         Elmina Fishing Harbour & Benya Lagoon Restor. Pj         11/05/2006         31/12/2035           108 BELG         Koforidua Water Supply PJ Phase I         07/09/2006         31/12/2035           109 BELG         Rehabilitation of Kpong Pumping Station         01/01/2010         31/12/2039           110 BHI         ATMA Water Supply System (North of Kpong)         20/03/2008         15/06/2018           111 BHI         ATMA Water Supply Project         07/01/2010         15/12/2034           113 BHI         Legon University Hospital and Other Related Works         31/10/2011         15/06/2023           114 BHI         3K Water Supply Project (Phase II)         13/01/2012         16/12/2036           115 BMH         Rehab of Sefwi-Wiawso Benkyema Junction Road PJ         08/11/2004         01/02/2019           116 BMH         Sub-Transmission Implementation Project, Accra- Kumasi         29/12/2004         15/05/2020           117 BMH         Baifikrom water supply project         06/01/2006         06/09/2018           118 BMH         Barekese Water Supply Project         31/05/20	-
106 BELG       Clinical Laboratory Improvement Project       17/12/2004       03/10/2034         107 BELG       Elmina Fishing Harbour & Benya Lagoon Restor. Pj       11/05/2006       31/12/2035         108 BELG       Koforidua Water Supply PJ Phase I       07/09/2006       31/12/2035         109 BELG       Rehabilitation of Kpong Pumping Station       01/01/2010       31/12/2039         110 BHI       ATMA Water Supply System (North of Kpong)       20/03/2008       15/06/2018         111 BHI       ATMA Water Supply System (North of Kpong)       20/03/2008       15/06/2018         112 BHI       3K Water Supply Project       07/01/2010       15/12/2034         113 BHI       Legon University Hospital and Other Related Works       31/10/2011       15/06/2023         114 BHI       3K Water Supply Project (Phase II)       13/01/2012       16/12/2036         115 BMH       Rehab of Sefwi-Wiawso Benkyema Junction Road PJ       08/11/2004       01/02/2019         116 BMH       Sub-Transmission Implementation Project, Accra- Kumasi       29/12/2004       15/05/2020         117 BMH       Baifikrom water supply project       06/01/2006       06/09/2018         118 BMH       Barekese Water Supply Project       31/05/2007       30/09/2019         119 BMH       Regional Street Lighting Project       05/	18.4
107 BELG       Elmina Fishing Harbour & Benya Lagoon Restor. Pj       11/05/2006       31/12/2035         108 BELG       Koforidua Water Supply PJ Phase I       07/09/2006       31/12/2035         109 BELG       Rehabilitation of Kpong Pumping Station       01/01/2010       31/12/2039         110 BHI       ATMA Water Supply System (North of Kpong)       20/03/2008       15/06/2018         111 BHI       ATMA Water Supply System (North of Kpong)       20/03/2008       15/06/2018         112 BHI       3K Water Supply Project       07/01/2010       15/12/2034         113 BHI       Legon University Hospital and Other Related Works       31/10/2011       15/06/2023         114 BHI       3K Water Supply Project (Phase II)       13/01/2012       16/12/2036         115 BMH       Rehab of Sefwi-Wiawso Benkyema Junction Road PJ       08/11/2004       01/02/2019         116 BMH       Sub-Transmission Implementation Project, Accra- Kumasi       29/12/2004       15/05/2020         117 BMH       Baifikrom water supply project       06/01/2006       06/09/2018         118 BMH       Barekese Water Supply Project       31/05/2007       30/09/2019         119 BMH       Regional Street Lighting Project       05/02/2008       29/09/2020	88.0
108 BELG       Koforidua Water Supply PJ Phase I       07/09/2006       31/12/2035         109 BELG       Rehabilitation of Kpong Pumping Station       01/01/2010       31/12/2039         110 BHI       ATMA Water Supply System (North of Kpong)       20/03/2008       15/06/2018         111 BHI       ATMA Water Supply System (North of Kpong)       20/03/2008       15/06/2018         112 BHI       3K Water Supply Project       07/01/2010       15/12/2034         113 BHI       Legon University Hospital and Other Related Works       31/10/2011       15/06/2023         114 BHI       3K Water Supply Project (Phase II)       13/01/2012       16/12/2036         115 BMH       Rehab of Sefwi-Wiawso Benkyema Junction Road PJ       08/11/2004       01/02/2019         116 BMH       Sub-Transmission Implementation Project, Accra- Kumasi       29/12/2004       15/05/2020         117 BMH       Baifikrom water supply project       06/01/2006       06/09/2018         118 BMH       Barekese Water Supply Project       31/05/2007       30/09/2019         119 BMH       Regional Street Lighting Project       05/02/2008       29/09/2020	6.5
109 BELG       Rehabilitation of Kpong Pumping Station       01/01/2010       31/12/2039         110 BHI       ATMA Water Supply System (North of Kpong)       20/03/2008       15/06/2018         111 BHI       ATMA Water Supply System (North of Kpong)       20/03/2008       15/06/2018         112 BHI       3K Water Supply Project       07/01/2010       15/12/2034         113 BHI       Legon University Hospital and Other Related Works       31/10/2011       15/06/2023         114 BHI       3K Water Supply Project (Phase II)       13/01/2012       16/12/2036         115 BMH       Rehab of Sefwi-Wiawso Benkyema Junction Road PJ       08/11/2004       01/02/2019         116 BMH       Sub-Transmission Implementation Project, Accra- Kumasi       29/12/2004       15/05/2020         117 BMH       Baifikrom water supply project       06/01/2006       06/09/2018         118 BMH       Barekese Water Supply Project       31/05/2007       30/09/2019         119 BMH       Regional Street Lighting Project       05/02/2008       29/09/2020	23.9
110 BHI       ATMA Water Supply System (North of Kpong)       20/03/2008       15/06/2018         111 BHI       ATMA Water Supply System (North of Kpong)       20/03/2008       15/06/2018         112 BHI       3K Water Supply Project       07/01/2010       15/12/2034         113 BHI       Legon University Hospital and Other Related Works       31/10/2011       15/06/2023         114 BHI       3K Water Supply Project (Phase II)       13/01/2012       16/12/2036         115 BMH       Rehab of Sefwi-Wiawso Benkyema Junction Road PJ       08/11/2004       01/02/2019         116 BMH       Sub-Transmission Implementation Project, Accra- Kumasi       29/12/2004       15/05/2020         117 BMH       Baifikrom water supply project       06/01/2006       06/09/2018         118 BMH       Barekese Water Supply Project       31/05/2007       30/09/2019         119 BMH       Regional Street Lighting Project       05/02/2008       29/09/2020	17.0 13.1
111 BHI       ATMA Water Supply System (North of Kpong)       20/03/2008       15/06/2018         112 BHI       3K Water Supply Project       07/01/2010       15/12/2034         113 BHI       Legon University Hospital and Other Related Works       31/10/2011       15/06/2023         114 BHI       3K Water Supply Project (Phase II)       13/01/2012       16/12/2036         115 BMH       Rehab of Sefwi-Wiawso Benkyema Junction Road PJ       08/11/2004       01/02/2019         116 BMH       Sub-Transmission Implementation Project, Accra- Kumasi       29/12/2004       15/05/2020         117 BMH       Baifikrom water supply project       06/01/2006       06/09/2018         118 BMH       Barekese Water Supply Project       31/05/2007       30/09/2019         119 BMH       Regional Street Lighting Project       05/02/2008       29/09/2020	
112 BHI       3K Water Supply Project       07/01/2010       15/12/2034         113 BHI       Legon University Hospital and Other Related Works       31/10/2011       15/06/2023         114 BHI       3K Water Supply Project (Phase II)       13/01/2012       16/12/2036         115 BMH       Rehab of Sefwi-Wiawso Benkyema Junction Road PJ       08/11/2004       01/02/2019         116 BMH       Sub-Transmission Implementation Project, Accra- Kumasi       29/12/2004       15/05/2020         117 BMH       Baifikrom water supply project       06/01/2006       06/09/2018         118 BMH       Barekese Water Supply Project       31/05/2007       30/09/2019         119 BMH       Regional Street Lighting Project       05/02/2008       29/09/2020	0.9 4.4
113 BHI       Legon University Hospital and Other Related Works       31/10/2011       15/06/2023         114 BHI       3K Water Supply Project (Phase II)       13/01/2012       16/12/2036         115 BMH       Rehab of Sefwi-Wiawso Benkyema Junction Road PJ       08/11/2004       01/02/2019         116 BMH       Sub-Transmission Implementation Project, Accra- Kumasi       29/12/2004       15/05/2020         117 BMH       Baifikrom water supply project       06/01/2006       06/09/2018         118 BMH       Barekese Water Supply Project       31/05/2007       30/09/2019         119 BMH       Regional Street Lighting Project       05/02/2008       29/09/2020	294.1
114 BHI       3K Water Supply Project (Phase II)       13/01/2012       16/12/2036         115 BMH       Rehab of Sefwi-Wiawso Benkyema Junction Road PJ       08/11/2004       01/02/2019         116 BMH       Sub-Transmission Implementation Project, Accra- Kumasi       29/12/2004       15/05/2020         117 BMH       Baifikrom water supply project       06/01/2006       06/09/2018         118 BMH       Barekese Water Supply Project       31/05/2007       30/09/2019         119 BMH       Regional Street Lighting Project       05/02/2008       29/09/2020	666.8
115 BMH       Rehab of Sefwi-Wiawso Benkyema Junction Road PJ       08/11/2004       01/02/2019         116 BMH       Sub-Transmission Implementation Project, Accra- Kumasi       29/12/2004       15/05/2020         117 BMH       Baifikrom water supply project       06/01/2006       06/09/2018         118 BMH       Barekese Water Supply Project       31/05/2007       30/09/2019         119 BMH       Regional Street Lighting Project       05/02/2008       29/09/2020	325.5
116 BMH       Sub-Transmission Implementation Project, Accra- Kumasi       29/12/2004       15/05/2020         117 BMH       Baifikrom water supply project       06/01/2006       06/09/2018         118 BMH       Barekese Water Supply Project       31/05/2007       30/09/2019         119 BMH       Regional Street Lighting Project       05/02/2008       29/09/2020	11.4
117 BMH       Baifikrom water supply project       06/01/2006       06/09/2018         118 BMH       Barekese Water Supply Project       31/05/2007       30/09/2019         119 BMH       Regional Street Lighting Project       05/02/2008       29/09/2020	35.1
118 BMH         Barekese Water Supply Project         31/05/2007         30/09/2019           119 BMH         Regional Street Lighting Project         05/02/2008         29/09/2020	6.4
119 BMH Regional Street Lighting Project 05/02/2008 29/09/2020	40.0
	17.4
120BMH Winneba District Hospital Project 29/07/2008 07/11/2020	21.5

<sup>\*</sup>new loans which have not yet been disbursed

					Disbursed
e /NT	Cuaditan	Duningt Title	Agreement	Maturity	Outstanding
)/IN (	creditor	Project Title	Date	Date	Debt
					(GH¢'million
121 <b>E</b>	ВМН	Sub-Transmission Improvement Project Phase II	06/01/2009	14/10/2041	163.4
$\rightarrow$	ВМН	Rehabilitation of Tamale Teaching Hospital	26/01/2010	29/07/2022	75.9
123 I	BNDS	Buyer Credit Facility - Eastern Corridor Road Pj	19/07/2013	15/01/2033	618.1
24 I	3NP	Supply & Installation of Equipment (SHEP IV)	16/06/2009	30/06/2025	28.2
25 E	3NP	Ada Coastal Protection Works Project	28/06/2010	01/03/2021	167.8
26 I	3NP	Vessel Traffic Management Information System (VTMIS)	01/04/2011	01/12/2027	74.6
27 I	3NP	Supply and Delivery of Various Types of Vehicles	15/12/2011	15/10/2020	41.4
28 I	3NP	Supply of Steel Bridges for the Enhancement of Rural Development on Selected Feeder Roads	02/11/2012	15/06/2027	36.6
29 I	3NP	Construction of Kwame Nkrumah Circle Flyover	19/11/2012	15/05/2021	197.5
_	3NP	Kwame Nkrumah Interchange Phase 2	28/08/2015	11/07/2023	750.7
_	CCAB	Improvement of Electricity Supply, Accra & Kumasi	03/11/2008	20/03/2021	150.3
_	CCRB	Ada Coastal Protection Works- Phase II	01/11/2012	08/01/2026	
	CDB	China Development Bank Master Facility Agreement (Tranche B)	16/12/2011	20/12/2021	2,223.6
	CITI	Self Help - Electrification Programme 4 (SHEP 4)	30/03/2012	29/07/2027	411.2
_	CITI	10-Yr Sovereign Bond 2023	07/08/2013	07/08/2023	4,416.4
_	CITI	GOG 6-Yr Amortizing Sovereign Bond	15/09/2016	15/09/2022	3,312.3
_	CMBK	Supply & Inst. of Telecom System Pj	07/08/2006	12/12/2022	10.0
_	CMBK	Supply of 75 Jonckheere Buses &. Spare Parts	07/11/2006	14/10/2023	30.4
_	CMBK	Supply of 75 Jonckheere Buses and Spare Parts	01/01/2007	14/10/2023	30.4
_		Supply of 150 Buses and Spare Parts	20/08/2008	22/08/2023	22.6
_		Supply of 50 Jonckheere Bus	15/09/2010	14/09/2018	
	CMBK	Supply of 50 Jonckhere Buses	22/12/2010	22/12/2021	18.2
43 (		OAS Construction of 5000 Affordable House	01/01/2013	09/07/2020	
_	CWE	Supply & Installation of Equipment SHEP 4	12/11/2006	07/07/2023	516.7
	CWE CWE	NES - Upper West Regional Electrification Project Upper West Electrification Extension	22/10/2010 09/02/2012	30/04/2025 15/02/2027	243.9 617.8
_	OBI	Construction of a University and related Dormitory facilities in somanya, Eastern Region	12/05/2017	12/04/2029	
$\rightarrow$				05/06/2030	
_	OBNY OBNY	Supply of Medical Equipment Construction of Tamale Airport	20/09/2011		
_	OBNY	Sovereign Bond 2024-2026	06/12/2013 11/09/2014	05/12/2022 18/01/2026	276.0 4,416.4
_		Sovereign Bond 2028-2030	07/10/2015	14/10/2030	
-+		Modernization of the Kumasi Market- Phase 2	14/11/2016	06/12/2021	
_	OBSA	Modernisation of Kumasi Central Market and Kejetia Infrastructure Project Phase I	22/09/2014	15/03/2021	661.5
_	OBSA	Design and Construction of Kasoa Interchange	29/12/2014	28/12/2021	667.3
_	DESA	Supply of 2 C-295 Military Transport	01/01/2011	15/09/2021	143.4
_	EBID	Akatsi-Aflao Road Rehab. Pi. Main	31/07/2002	01/05/2025	
_	EBID	Modernization of Ghana National Fire Service	08/08/2008	01/06/2028	
		SHEP-4 Ashanti Region and B/A	25/09/2009		
	EBID	Bekwai District Hospital (Health Services Rehab Pj. III)	18/06/2010	01/07/2036	
	ECBT	Akim Oda, Akwatia and Winneba Water Supply Project	28/09/2012	15/06/2027	483.0
_	EDI	2 Regional and 6 Districts Hospitals	20/11/2008	20/05/2026	
	EDI	500 Bed Military Hospital Pj In Kumasi	20/11/2008	20/11/2026	504.0
63 <b>E</b>	ΞIB	West African Gas Pipeline Project	14/12/2006	30/09/2026	224.4
64 <b>E</b>	EXIC	Bui Hydroelectric Dam Project	25/09/2007	21/11/2024	1,026.1
		Kpong Water Supply Expansion Project	20/09/2010	21/01/2031	1,030.5
	EXIC	E-Government Platform Project	16/02/2011	21/01/2032	
	EXIC	Legon ICT Project (Phase II)	30/04/2012	21/09/2031	
_	EXIC	Bui Dam Project - Additional Loan	30/04/2012	21/07/2033	
	EXIC	Bui Dam Project - Additional Loan	21/11/2012	21/11/2025	
_	EXIC	Ghana Dedicated Security Information System Phase II	28/10/2013	21/07/2033	
	EXIM	Rural Electrification project - India	24/08/2005	29/09/2033	
_	EXIM	Purchase of Goods form India	24/08/2005	21/02/2025	
	EXIM	Const. of Presidential Palace & Offices	24/08/2005	21/02/2030	
	EXIM	Supply of Goods from India	02/09/2008	24/03/2031	
	EXIM	Fish Harvesting and Waste Management Support Pj.	06/05/2010	20/09/2032	
76 I	EXIM	Design and Construction of 84km Railway Line between Tema and Akosombo	22/11/2016	31/10/2035	
_	ZIIX	Self Help Electrification (SHEP IV) - EXUS	16/09/2008	25/09/2024	732.3
77 <b>I</b>					
.77 <b>E</b>	EXUS EXUS	Mampong Water Supply Project Rehabilitation and Expansion of Ridge Hospital	26/10/2009 19/06/2013	15/02/2027 25/09/2026	

<sup>\*</sup>new loans which have not yet been disbursed

					Disbursed
			Agreement	Maturity	Outstanding
S/N	Creditor	Project Title	Date	Date	Debt
			Date	Date	(GH¢'million)
181	FRG	Rehab. of Sogakope Akatsi Road Project	15/07/2003	30/06/2043	
	FRG	Multi Donor Budget SupportGermany	27/04/2004	30/06/2045	
	FRG	Land Administration Project	26/11/2004	30/06/2044	
	FRG	Promotion of Perennial Crops	15/08/2006	11/01/2037	
		Multi Donor Budgetary Support III - Germany	04/09/2006		
	FRG	District Towns V	09/06/2006	31/12/2045	
	FRG	Multi Donor Budget Support IV	22/10/2007	30/06/2047	
	FRG	Poverty Focused Rural Transportation Programme	04/04/2008	31/12/2046	
	FRG	Multi Donor Budgetary Support ( V & VI)	09/09/2008		+
190	FRG	District Development Facility Project	22/04/2009	30/06/2049	68.59
191	FRG	Outgrowers and Value Chain Fund	29/03/2010	30/06/2049	23.75
192	FRG	Multi Donor Budget Support (VII-IX)	01/01/2010	31/12/2050	279.06
193	FRG	e-Zwich Rural Branchless Banking Project	31/01/2012	31/12/2051	5.90
194	FRG	District Development Facility Phase III (DDF III)	14/08/2014	30/06/2055	34.29
	FRG	Outgrower and Value Chain Fund II	05/08/2015	30/12/2055	23.75
		Multi Donor Budget Support (MDBS X-XI)	01/01/2015		
	FRG	Construction of 22 District & 3 Regional Offices for GAS*	16/11/2016		-
	FRG	Support to Ghana Revenue Authority*	16/11/2016		
	FRG	Renewable Energy Programme: Pilot Photovoltaic System*	12/12/2016		
	FRNG	Urban Roads - Takoradi & Tema XEU	09/02/2000		
	FRNG	Small Outgrowers Phase II	13/09/2000		
	FRNG	Urban Infrastructure of Sec. Towns Prog	05/12/2001	31/10/2019	+
	FRNG	Drainage Improvement In Accra	05/12/2001	31/10/2024	
_	FRNG	Village Water Supply Prog. In N.Ghana	05/12/2001	31/10/2018	
	FRNG FRNG	Construction of Rural Bridges - N. Ghana	05/12/2001	30/10/2021	16.99
_		Impt. of Urban Roads & Wood Mkt. in Kumasi	31/05/2005	31/10/2034	
_	FRNG FRNG	Community Based Rural Dev't Pj Multi Donor Budget Support - France	13/09/2005 13/11/2006	30/04/2035 31/10/2036	
	FRNG	Urban Development in Accra & Kumasi	13/11/2006	31/10/2035	
	FRNG	Perennial Crops	15/08/2006	30/04/2046	
_	FRNG	Rice Sector Support Project	08/08/2007	31/10/2037	
	FRNG	Small Town Water Supply & Sanitation Project	04/03/2008	30/04/2038	
	FRNG	Urban Transportation Project (UTP)	04/03/2008	30/04/2038	
	FRNG	Natural Resource and Environmental Gov. Programme	26/11/2008	30/04/2038	+
		District Development Facility Project	15/12/2009		
	FRNG	Rehab of Awoshie-Pokuasi Road	24/02/2010		
217	FRNG	Ghana Urban Management Pilot Project	16/07/2011	31/07/2041	164.77
218	FRNG	Kpong Generation Station Retrofit Project	30/11/2012	15/05/2021	166.21
	FRNG	District Development Facility Phase II	30/04/2013		
220	FRNG	Kumasi Roads and Drainage Extension Project*	26/06/2016	31/10/2035	-
221	GPRC	Purchase Of Goods From China	14/10/1998	21/09/2028	19.03
	GPRC	Ghana National Communication Infr. Backbone Phase I	18/06/2006	21/09/2026	
_	GPRC	Ghana Dedicated Security Information System (Phase 1) Pj	26/06/2007	21/09/2027	
	GPRC	Bui Hydropower Dam Project	03/09/2008	28/03/2028	
	GPRC	ICT - Enabled Distance Education Project	03/09/2008	21/09/2028	
	GPRC	Cape Coast Kotokuraba Market Project	22/11/2012	21/09/2031	
	GRK	Petroleum Products Storage Depots Proj.	15/07/1991	01/02/2045	
	GRK	LPG Cylinder Manufacturing Plant Project	12/01/1996	01/02/2045	
	GRK	Buipe-Bolga Petroleum Pipeline Pj.	30/06/2003	20/06/2033	
	GRK	Wa Water Supply and Expansion Project	25/06/2012	20/12/2051	70.86
	GRK	Prestea-Kumasi Power Enhancement Project	19/05/2015		
	HSBC	Redevelopment of Police Hospital	13/12/2012	13/12/2024	
	HSBC	Refurbishment and Expansion Project for Ridge Hospital, Accra	15/07/2013	29/09/2019	
	HSBC	Accra Bus Rapid Transit Project	18/03/2015	15/07/2025	1
	CBC	Rural Electrification - Northern Region	11/01/2012	20/12/2026	
	ICBC ICBC	Rural Electrification Programme CWE* Self- Help Electrification Programme in Five Regions HUNAN	28/06/2016	28/12/2031	25.90
237		Thermal Power Project	10/05/2016 30/06/1995	10/02/2032	
239		Urban Environmental Sanitation Pj-URB 4	20/05/1996	01/12/2034	
_	DA DA	Public Enterprise & Priv. Tech. Asst. Pj	25/06/1996	01/01/2036 15/01/2036	+

<sup>\*</sup>new loans which have not yet been disbursed

					Disbursed
~	~		Agreement	Maturity	Outstanding
S/N	Creditor	Project Title	Date	Date	Debt
			Date	Dute	(GH¢'million)
241	IDA	Village Infrastructure Pj.	16/10/1997	15/12/2036	
	IDA	Trade and Investment Gateway Pj.	07/10/1998		86.33
	IDA	Public Sector Management Reform Project	30/07/1999		
	IDA	Community Water and Sanitation ProjectII	14/12/1999		48.52
	IDA	National Functional Literacy Project	24/07/2000		
246	IDA	Urban V Project	29/12/2000		10.65
247	IDA	Road Sector Development Project	23/10/2001	01/03/2041	814.17
248	IDA	Rural Financial Services Project	23/10/2001	01/05/2040	17.40
249	IDA	Ghana Aids Response Project	23/11/2001	01/12/2040	51.35
250	IDA	Community-Based Poverty Reduction Proj	27/07/2001	01/02/2039	11.50
251	IDA	Agric.Services Sub-sector Investment Pj.	27/07/2001	01/02/2040	201.58
252	IDA	2ND Health Sector Program Support Pj.	16/04/2003	15/11/2042	245.50
253	IDA	Land Administration Project	18/08/2003	01/08/2042	83.23
254	IDA	Education Sector Project	16/03/2004	01/09/2043	320.62
	IDA	Second Poverty Reduction Support Financing	15/07/2004	15/09/2043	345.47
-	IDA	Community Based Rural Dev't Project	13/08/2004	01/03/2048	238.45
	IDA	Second Urban Environmental Sanitation Pj	13/08/2004	01/09/2043	245.24
	IDA	Small Town Water SS & Sanitation Project	13/08/2004	15/06/2047	165.66
	IDA	First -Phase of Coastal Transmission Backbone Project	31/08/2005	15/09/2045	156.79
	IDA	Third Poverty Reduction Support	29/08/2005	01/12/2044	501.46
	IDA	Economic Management Capacity Building Proj.	28/12/2005	01/06/2045	102.86
-	IDA	Multi Sectoral HIV/AIDS Proj.	28/12/2005	01/09/2044	82.19
	IDA IDA	Micro Small Scale and Medium Enterprise Project.	02/02/2006		194.38
_	IDA	4th Poverty Reduction Support Credit	19/06/2006		
	IDA IDA	eGhana Project Fifth Poverty Reduction Support Credit	25/08/2006 20/06/2007	15/05/2046 15/05/2047	163.21 451.36
_	IDA	Energy Development and Access Project	08/08/2007	15/03/2047	370.63
	IDA	Health Insurance Project	08/08/2007	15/01/2047	61.82
_	IDA	Nutrition and Malaria Control for Child Survival Project	08/08/2007	15/01/2047	101.40
	IDA	Nutrition and Malaria Control for Child Survival Project	08/08/2007	15/06/2047	183.98
	IDA	II Phase of the Coastal Transmission Backbone Pj.	04/12/2007	15/03/2046	
	IDA	West Africa Agricultural Productivity Program(WAAP) Supp.Pj.	21/06/2007	15/10/2046	
	IDA	Additional Financing- Economic Management Capacity Building Proj.	14/04/2008		
274	IDA	Sixth Poverty Reduction Support Credit	13/06/2008		381.29
275	IDA	1st Agric. Development Policy Operation	11/07/2008	01/06/2048	99.08
276	IDA	1st Nat.Resource&Env.Gov.Dev.Policy Operation	11/07/2008	01/06/2048	78.39
	IDA	West African Transport and Transit Facilitation Project	11/07/2008	15/02/2048	
278	IDA	Economic Governance and Poverty Credit	15/07/2009	15/01/2044	1,215.36
279	IDA	Transport Sector Project	14/08/2009	01/01/2044	836.81
	IDA	2ND NREG-WORLD BANK	14/08/2009	15/01/2044	
	IDA	e-Ghana Project Additonal Financing	08/09/2010		183.51
	IDA	2nd Agric Development Policy Operation	08/09/2010		103.47
	IDA	Energy Development and Access Project Additional	08/09/2010		
	IDA	3rd Nat. Resource and Environ. Gov. Develop. Policy	08/09/2010		
-	IDA	Sustainable Water and Sanitation Project	08/09/2010		311.66
	IDA	Social Opportunities Project	08/09/2010		
	IDA	Seventh Poverty Reduction Support Credit (PRSC-VII)	04/02/2011	15/01/2046	
	IDA	Abidjan-Lagos Transport Facilitation Project	05/08/2010		
	IDA	Oil And Gas Capacity Building Project	11/04/2011	15/07/2040	
_	IDA IDA	Third Agriculture Development Policy Operation	29/07/2011	15/01/2046	225.76
	IDA IDA	Local Government Capacity Support Project Ghana Skills and Technology Development Project	15/06/2011 15/06/2011	01/02/2046 01/02/2046	
	IDA IDA	Land Administration Project 2	15/06/2011	15/01/2046	
	IDA IDA	Inter-Zonal Transmission Hub Project of the West African Power Pool (APL3) - Phase	26/03/2012	15/01/2046	
	IDA IDA	Regional Trade Facilitation Project-PhaseII	07/08/2012	15/02/2046	
	IDA IDA	Fourth Agriculture Development Policy Operation	01/08/2012	15/02/2040	202.56
	IDA	West Africa Regional Fisheries Program - Phase I	27/01/2012	15/02/2046	122.55
	IDA	Ghana Commercial Agriculture Project	25/09/2012	15/01/2052	221.37
	IDA	West Africa Productivity Program (WAAPP)- 2A	25/09/2012	15/02/2052	
_	IDA	Public Private Partnership Project	22/11/2012	15/02/2052	77.93

<sup>\*</sup>new loans which have not yet been disbursed

					Disbursed
CI /B.T	G 114	D 1 (774)	Agreement	Maturity	Outstanding
5/N	Creditor	Project Title	Date	Date	Debt
					(GH¢'million)
301	IDA	Ghana Statistics Development Project	27/02/2014	15/07/2051	112.13
	IDA	Ghana Secondary Education ImprovementProject	30/07/2014	15/04/2039	557.89
303	IDA	eTransform Ghana Project	30/07/2014	15/06/2038	107.70
304	IDA	Maternal and Child Health and Nutrition Improvement Project	05/01/2015	15/04/2039	69.01
305	IDA	Africa Higher Education Centers of Excellence Project	15/04/2015	04/01/2039	59.84
306	IDA	Additional Financing for the Ghana Oil and Gas Capacity Building Project	10/04/2015	04/01/2039	66.50
307	IDA	Additional Financing for Social Opportunities Project	10/04/2015	15/04/2039	141.98
	IDA	Public Financial Management Reform Project	05/08/2015	15/01/2040	116.83
	IDA	Macroeconomic Stability for Comp. & Growth Dev. Policy Finance	05/08/2015	04/01/2040	670.22
	IDA	Additional Financing for Transport Sector Project	05/08/2015	15/04/2049	119.03
	IDA	Ghana Economic Management Strengthening Project	20/09/2016	30/04/2042	12.80
	IDA	Second macroeconomic stability for competiveness and growth policy finance	21/12/2017	30/04/2042	890.51
-	IFAD	Volta Region Agric. Dev't Project	03/06/1980		18.99
	IFAD	Small Holder Rehab. & Dev't Programme	27/04/1987	01/06/2037	12.65
	IFAD	Small Holder Rehab. & Dev't Programme	27/04/1987	01/06/2037	17.25
	IFAD IFAD	Smallholder Credt, Input SS & Mkting pro Smallholder Credt, Input SS & Mkting Pro	23/07/1990 23/07/1990	15/11/2039 15/05/2040	31.13 13.38
	IFAD	U-E Reg. Land Consv. & Smallholder Proj	23/01/1990	15/03/2040	33.91
	IFAD	Rural Enterprises Project	23/06/1994	15/09/2043	21.01
	IFAD	Upper West Agricultural Development Pj.	13/11/1995	15/08/2035	25.51
	IFAD	Village Infrastructure Project	21/02/1997	15/06/2036	22.67
	IFAD	Root and Tuber Improvement Project	11/02/1998	15/09/2037	27.34
	IFAD	U-E Reg. Land Consv. & Smallholder Pj.2	30/06/1999		34.16
	IFAD	Rural Financial Services Project	25/12/2001	01/05/2040	39.35
	IFAD	Northern Region Poverty Reduction Pj	07/02/2003	01/11/2041	42.02
	IFAD	Rural Enterprise Project Project II	07/02/2003	01/05/2042	43.49
327	IFAD	Root and Tuber Improvement and Marketing Programme (RTIMP)	20/01/2006	01/11/2045	69.62
328	IFAD	Northern Rural Growth Programme	12/09/2008	15/09/2047	80.94
329	IFAD	Rural and Agric. Finance Programme(RAFIP)	23/11/2009	15/07/2048	21.19
330	IFAD	Rural and Agric. Finance Programme(RAFIP)	06/05/2010	15/01/2050	25.81
	IFAD	Rural Enterprises Programme (REP)	03/11/2011	15/07/2051	55.61
	IFAD	Ghana Agricultural Sector Investment Program (GASIP)	18/05/2015	01/07/2040	11.52
	INDG	Komenda Sugar Factory	14/12/2012	10/02/2032	154.57
	ING	Tamale Water supply project	02/03/2006	30/04/2018	11.16
-	ING	ATMA Water Supply System (South of Kpong)	20/03/2008		45.04
	ING	Kasoa Water Supply Interconnection Pj	25/07/2008	31/12/2019	7.76
	ITG	Private Sector Dev. Fund	25/02/2004	20/11/2042	52.54
	ITG	Ghana Private Sector Development Facility Phase II	06/08/2008		52.76
	JICA KBCB	Construction of a New Bridge across the Volta River on the Eastern Corridor Project*	05/12/2016		22.95
	KBCB	Koforidua Water Supply Project Koforidua Water Supply Phase 2	08/08/2006 01/06/2007	27/03/2024 14/01/2020	22.85 11.13
-	KBCB	New Tafo Water Supply Project	19/06/2008		16.35
	KBCB	Korle Lagoon Restoration project	16/12/2008	23/07/2020	127.43
	KBCB	Supply of Fire Tenders	23/08/2010		21.54
	KBCB	Job 600 of Parliament House (ICT)	08/04/2011	15/04/2022	23.42
	KBCB	Supply of X-Ray Equipment for District Hospital	13/05/2011	28/12/2018	2.49
	KBCB	Essakyir Water Supply Project	28/02/2011	02/05/2022	32.63
348	KBCB	Rehab of Kpong Pumping Water Station	01/01/2011	24/01/2024	32.16
349	KBCB	Kpando-Kadjebi Sub-station Project	08/08/2012	23/03/2024	43.88
350	KBCB	ICT Teaching Support Project	21/11/2012	21/06/2020	16.06
351	KBCB	Essakyir Water Supply Phase II	04/09/2015	25/10/2026	5.86
	KFED	Korle Lagoon Ecological Restoration Pj.2	02/05/2000	01/12/2020	8.19
	KFED	Trauma and Acute Care Centre Korle-Bu Teaching Hospital Phase 1-A*	07/03/2013	01/05/2037	-
	KFED	Expansion and Development of Existing Senior High School Project in Ghana*	06/10/2016		-
	NDF	Urban 11 Project	10/09/1993	15/12/2032	16.98
	NDF	National Electrification Project	05/07/1994	15/12/2033	21.14
	NDF	Accra-Tema Water Supply Rehab Pj	13/12/1994	15/06/2034	18.48
	NDF	Urban Environment Sanitation Project	24/06/1996	15/06/2036	10.40
	NDF	Mining Sector Development & Env't Proj.	09/09/1996	15/06/2036	18.56
360	NDF	Health Sector Support Programme	30/12/1998	15/06/2038	24.99

<sup>\*</sup>new loans which have not yet been disbursed

					Disbursed
C/NT	Cuaditan	Duning Title	Agreement	Maturity	Outstanding
S/IN	Creditor	Project Title	Date	Date	Debt
					(GH¢'million)
361	NDF	Urban V Project	18/12/2000	15/12/2040	11.55
362	NDF	Health Services Rehab. III Pj. NDF	30/06/2003	15/12/2042	39.86
363	NDF	Urban Water Project	20/12/2004	15/12/2044	20.05
364	NDF	Land Administration Project	20/12/2004	15/12/2043	33.76
365	NDF	Urban Environment Sanitation Project II	20/12/2004	15/12/2044	33.58
366	NORB	Rural Fibre Optic Backbone Link, Data Center Project	25/06/2012	30/06/2025	91.80
	NORB	Power System Reinforcement project*	12/10/2012	12/11/2025	-
	NORB	Environmental Monitoring Laboratory at Univ. of Mines & Tech (UMaT)	30/11/2016	31/07/2027	9.10
	NTF	Nsawam Apedwa Road Pj. "NTF"	01/04/2004	01/11/2028	5.80
	OFID	Korle Lagoon Ecological Restoration Pj.	07/07/1995	07/07/2029	10.93
	OFID	Rural Health Services Project	19/02/1997	19/08/2029	10.45
	OFID	Achimota-Anyinam Road Rehab. Proj. "USD"	29/02/2000	15/09/2029	10.26
	OFID	Poverty Reduction Project	08/06/2000	15/12/2029	4.88
	OFID	Korle Lagoon Ecological Restor. Pj II	22/05/2001	15/12/2029	8.94
	OFID	Enhanced HIPC Initiative Relief	31/07/2002	15/02/2029	13.85
	OFID	Aniyinam -Kumasi Road Rehab. USD	31/07/2002	15/02/2029	15.40
	OFID	Second Poverty Reduction Project	12/05/2004	15/11/2029	17.67
	OFID	Accra Tema Rail Rehabilitation Project	04/02/2004	15/08/2029	12.62
	OFID	Second Rural Health Services Project (OPEC)	21/12/2005	15/07/2025	21.17
	OFID	Primary Schools Project	05/09/2007	15/03/2027	16.61
	OFID	Cancer Diseases Hospitals Project Trauma and Acute Care Centre Project	12/03/2009	15/09/2028	2.87
	OFID	J	13/10/2012	13/10/2032	0.29
	OFID	Integrated Rural Development Project	29/01/2013	15/08/2032	14.79
	PTIC RZB	Procurement of Goods for the GAF Upgrading of Technical and Vocational Education Pi	27/03/2010	01/12/2018	32.20
	RZB	Four Constituencies Water Supply Scheme	17/06/2010	30/06/2024	32.56 46.80
	RZB	Four Constituencies Water Project Phase 2	26/04/2012 05/10/2012	30/09/2029 05/03/2030	42.21
	RZB	Turnkey Construction of 10 Polyclinics in the Central Region	31/12/2015	30/06/2028	84.31
	RZB	Design, Construction, Equipping & Furnishing of Five (5) District Hospitals and One (1) Polyclinic*	01/01/2016	31/12/2028	04.31
$\overline{}$	SARG	College of Science in Accra Project	28/11/1985	30/09/2014	0.18
	SARG	The Support of Economical Dev. Project	27/07/1987	01/02/2037	8.83
-	SARG	Health Centres Project	13/12/1993	31/08/2017	1.93
	SARG	NPC II - Saudi Resch of Interest Arrears	31/12/2002	01/07/2042	2.38
	SARG	NPC II - Saudi Resch of Principal (Current)	31/12/2002	01/07/2042	10.47
	SARG	NPC II - Saudi Resch of Interest (Current)	31/12/2002	01/07/2042	0.91
	SARG	Tetteh Quarshie Mamfe Road Project	29/06/2004	01/03/2024	21.51
	SARG	Rehabilitation & Expansion of Bolgatanga Regional Hospital Pj.	05/11/2008	31/08/2038	27.44
398	SARG	Construction of Trauma and Acute Care Center*	06/11/2012	31/08/2042	-
399	SCB	Self- Help Electrification Programme in Five Regions HUNAN	09/05/2016	10/05/2023	60.95
400	SOGE	Supply &. Installation of Modular Steel Bridges	20/11/2008	12/12/2017	11.64
401	SOGE	E - Government Project	06/01/2009	06/01/2019	24.84
402	SOGE	Construction of 132 megawatt Thermal Plant	30/06/2009	04/05/2023	393.31
403	SOGE	Supply of Fire Tenders	30/06/2010	25/11/2019	57.78
404	SOGE	Takoradi Thermal Power Project - Additional Loan	11/08/2011	15/03/2026	221.98
405	SOGE	Accra Asphaltic Overlay Project (Resurfacing of Streets of Accra)	03/07/2015	29/06/2022	200.88
406	SOGE	Rehabilitation of Ghana Foreign Missions	25/08/2016	31/05/2023	3.41
	SPAG	Medical Equipment Supply Cardio Cent. Korlebu/Kath	29/02/2004	20/10/2020	
	SPAG	Supply Medical Equipment For Hospital Network	20/02/2004	20/10/2020	4.91
	SPAG	Supply of Medical Equip for National Hospital Nk	18/05/2007	17/10/2023	35.17
	SPAG	Supply of Refrigeration for Fishing Sector	29/06/2007	17/10/2023	26.67
	SPAG	Supply of Border Surveillance Digital System Pj	07/03/2008	07/09/2024	3.85
	SPAG	Supply of 26 Steel Bridges Project	07/03/2008	14/01/2025	19.05
	SPAG	Supply of 26 Steel Bridges Project	13/10/2008	07/09/2024	22.87
	SPAG	Irrigation and Underground Water Systems	28/11/2011	10/11/2027	27.55
	UNCM	Purchase and Installation of Equipment and Machinery	03/09/2013	02/02/2019	40.17
	UNCR	Supply of Two Ferries for Renovation of Adomi Bridge	04/04/2013	30/09/2022	47.77
	UNCR	Construction of Five (5) Polyclinics IV	28/12/2016	30/06/2037	17.81
418	VTB	United Nations Peacekeeping	08/12/2014	30/06/2020	449.00
	Total				69,455.49

<sup>\*</sup>new loans which have not yet been disbursed

# **Appendix 3: List of Loans Signed in 2017**

S/N	Creditor	Project/Financing Title	Sector	Terms	USD Equivalent
	Non. Concessional Loans	-			394,557,750.0
1	Banco Santander of Spain	Development of Kumasi International	Ministry of	Interest: 6M Euribor + 1.30% p.a.	9,703,125.0
	(ECA Facility)	Airport	Transport	Grace period: 2 years	
	•		1	Tenor: 12 years	
				Commitment fee: 0.70% p.a.	
				Structuring fees: 1.50% flat	
2	Deutsche Bank Ag. and	Development of Kumasi International	Ministry of	Interest: 6M US LIBOR + 5.05% p.a.	81,296,875.0
		Airport	Transport	Grace period: 2 years	, ,
	(Tied Loan Facility)		•	Tenor: 5 years	
	, , , , , , , , , , , , , , , , , , , ,			Commitment fee: 2.00% p.a.	
				Structuring fee: 1.50% flat	
				Risk mitigation: 2.00% p.a.	
3	Deutsche Bank S.p.A. (ECA	Development of the University of	Ministry of	Interest: CIRR + 2.15% p.a.	48,423,437.5
		Environment and Sustainable	Education	Structuring fee: 0.50% flat	,,
	i welling)	Development Development		Arrangement fee: 1.50% flat	
		2 c veropinent		Commitment fee: 1.25% p.a.	
				Grace period: 2 years	
				Tenor: 12 years	
4	Deutsche Bank S n A (Tied	Development of the University of	Ministry of	Interest: 1.25% p.a.	8,545,312.5
•	Loan Facility)	Environment and Sustainable	Education Education	Service fee: 0.75% p.a.	0,5 15,512.5
	Louis rucinty)	Development	Education	Commitment fee: 0.5% p.a.	
		Be veropinem		Grace period: 5 years	
				Tenor: 25 years	
5	World Bank	Additional Financing for Sustainable	Ministry of Water		45,000,000.0
5		Rural Water and Sanitation Project		Service fee: 0.75% p.a.	+3,000,000.0
		rear water and summation Froject	and Sumunon	Commitment fee: 0.5% p.a.	
				Grace period: 5 years	
				Tenor: 25 years	
6	World Bank	Macro Economic Stability and	Ministry of	Interest: 1.25% p.a.	201,589,000.0
U	World Dank	Competitiveness	Finance	Service fee: 0.75% p.a.	201,307,000.0
		Competitiveness	manec	Commitment fee: 0.5% p.a.	
				Grace period: 5 years	
				Tenor: 25 years	
	Concessional Loans			Tellor. 23 years	100,039,500.0
7		The Public Financial Management	Ministry of	Interest: 1.00% p.a.	49,350,000.0
,	Affican Development Bank	and Private Sector Competitiveness		Service fe: 0.75% p.a.	49,550,000.0
		Support Programme Phase II	Tillance	Commitment fee: 0.5% p.a.	
		Support Frogramme Fliase II		Grace period: 5 years	
				Tenor: 30 years	
8	African Davalanmant Rank	Greater Accra Sustainable and	Ministry of	Interest: 1.00% p.a.	50,689,500.0
0	Afficali Developinent Bank		Sanitation	Service fe: 0.75% p.a.	30,089,300.0
		Livelihood Improvement Project	Samtation	Commitment fees: 0.5% p.a.	
				Grace period: 5 years	
	D			Tenor: 35 years	12 250 000 0
9	Domestic Standard loans Société Générale Ghana	Purchase of 275 vehicles for	Government	Interest: 5 500/ n c	12,250,000.0
9	Limited	Members of 7th Parliament during the		Interest: 5.50% p.a. Grace period: N/A	11,250,000.0
			wiaciiiiei y		
		Parliamentary Life of 2017-2020		Tenor: 3.5 years	
10	Société Générale Ghana	Purchase of 24 Vehicles for Members	Covernment	Interest: 5 500/ n c	1,000,000.0
10	Limited	of the Council of State	Government Machinery	Interest: 5.50% p.a.	1,000,000.0
	Limited	of the Council of State	iviaciiiiei y	Grace period: N/A Tenor: 3.5 years	
				Tollor. 3.3 years	
	Total	I .	l	l .	E04 947 350 0
	Total				506,847,250.0

Appendix 4A: List of Government's On-lent Facilities (in millions of GH¢), 2017

S/N	Name of Institution	Loan Total Service Outs		Disbursed Outstanding Debt	Total Repayment	Balance as at 31-Dec-2017	
		(In Millions of Gh¢)					
1	VRA	1,415.9	1,283.5	678.4	1,094.4	1.0	1,093.4
2	ECG	847.9	679.2	286.6	643.3	6.5	636.8
3	GWCL	4,264.5	3,989.3	133.8	3,909.1	20.1	3,889.0
4	GRIDCo	452.2	224.4	15.9	211.2	-	211.2
5	GACL	441.6	441.6	-	441.6	-	441.6
6	KMA	761.8	761.8	-	761.8	-	761.8
7	MMTL	104.2	104.2	41.1	63.2	1.4	61.8
8	TOR	299.0	225.2	-	225.2	-	225.2
9	MOH/GHS	94.1	94.1	-	94.1	-	94.1
10	STC	72.0	72.0	4.0	72.4	-	72.4
11	ADB	329.5	329.5	-	329.3	-	329.3
13	CCMA	198.7	198.7	103.3	231.4	-	231.4
14	UMaT	34.4	34.4	-	34.6	-	34.6
	Total	9,316.0	8,438.0	1,263.1	8,111.6	29.0	8,082.6

Appendix 4B: List of Government's On-lent Facilities (in millions of US\$), 2017

S/N	Name of Institution	Loan Amount	Total Disbursed	Total Debt Service Overdue	Disbursed Outstanding Debt	Total Repayment	Balance as at 31-Dec-2017	
		(In Millions of US\$)						
1	VRA	320.6	290.6	153.6	247.8	56.1	247.6	
2	ECG	192	153.8	64.9	145.7	32.6	144.2	
3	GWCL	965.6	903.3	30.3	885.2	199.4	880.6	
4	GRIDCo	102.4	50.8	3.6	47.8	-	47.8	
5	GACL	100	100.0	-	100	-	100.0	
6	KMA	172.5	172.5	-	172.5	-	172.5	
7	MMTL	23.6	23.6	9.3	14.3	3.2	14.0	
8	TOR	67.7	51.0	-	51	1	51.0	
9	MOH/GHS	21.3	21.3	-	21.3	-	21.3	
10	STC	16.3	16.3	0.9	16.4	-	16.4	
11	ADB	74.6	74.6	-	74.6	-	74.6	
13	CCMA	45	45.0	23.4	52.4	-	52.4	
14	UMaT	7.8	7.8	-	7.8	-	7.8	
	Total	2,109.4	1,910.6	286.0	1,836.8	291.3	1,830.1	

# **Appendix 5: List of On-Lending Agreements Signed in 2017**

S/N	Borrower Project Title		Agreement	Terms	USD Equivalent	
			Date			
1	Bui Power Authority	Bui Hydroelectric Project		Interest Rate: 2.75% p.a Repayment period: 15 years Grace period: 5 years Payment Currency: Cedi	343,853,060.7	
				equivalent of the USD		
	National Information Technology Agency (NITA)	Rural Fibre Optic Backbone Link, Data Centre and Provision of Managed Services Project		Interest Rate: 2.00% p.a Repayment period: 10 years Grace period: 7 months Payment Currency: Cedi equivalent of the EUR	43,060,102.5	
	Total					

# **Appendix 6: List of Government's Guaranteed Loans, 2017**

S/N	Creditor	Institution	Project Title	Date of Guarantee	Maturity <b>Date</b>	Guaranteed Amount (USD Equiv.)	Current Liability (USD Equiv.)
1	Kuwait Fund for Arab	GRIDCo	Kuwait Fund Debt Relief Loan	01/01/2001	01/12/2042	33,554,237.9	33,554,237.9
	Economic Development						
2	Kuwait Fund for Arab	GRIDCo	Aboadze-Volta Transmission Line Pj.	23/03/2003	01/11/2029	16,639,750.0	7,131,297.7
	Economic Development						
3	Exim Bank of United States	BOST	Bulk Oil Storage Transportation	31/07/2007	20/06/2022	109,533,785.0	58,856,157.5
4	KBC Bank N.V.	GPHA	Takoradi Port Expansion Project-1	10/03/2012	26/05/2030	246,250,000.0	209,312,500.0
5	Societe Générale	GRIDCo	Tumu-Han-Wa Transmission Project	04/04/2012	04/10/2023	60,185,462.5	35,934,949.3
6	Societe Générale	GRIDCo	Sub-stations Reliability EnhancementProject (SREP)	04/04/2012	04/04/2024	42,568,081.4	27,492,536.4
7	Befesa	GWCL	Befesa Water Desalination	13/04/2012	25/02/2038	426,195,000.0	385,420,420.5
8	Standard Chartered Bank	ACRPL	Accra Compost and Recycling Plant Limited	18/05/2012	15/12/2018	18,058,690.7	14,512,322.5
9	Nordea Bank	GRIDCo	Reinforcement Project (Bawku-Zebilla)	11/10/2012	11/10/2024	42,500,000.0	29,750,000.0
10	KBC Bank N.V.	GPHA	Takoradi Port Expansion Project-2	10/12/2015	23/05/2026	200,000,000.0	191,052,469.1
	Total						993,016,890.9