

THEME:



# The Budget Statement and Economic Policy

## of the Government of Ghana for the 2025 Financial Year

Presented to Parliament by **DR. CASSIEL ATO FORSON (MP) MINISTER FOR FINANCE**On Tuesday March 11, 2025

On the Authority of
HIS EXCELLENCY JOHN DRAMANI MAHAMA
PRESIDENT OF THE REPUBLIC OF GHANA

In accordance with Section 28 of the Public Financial Management Act, 2016 (Act 921)

### THE 2025 BUDGET STATEMENT AND ECONOMIC POLICY OF GOVERNMENT

The Budget Statement and Economic Policy of the Government of Ghana for the 2025 Financial Year is available for public access.

To purchase a physical copy, please contact the Ministry's Public Relations Office at:

#### **Ministry of Finance**

Public Relations Office New Building, Ground Floor, Rooms 001 and 003 P. O. Box MB 40 Accra – Ghana

Electronic copies can be downloaded from our website (www.mofep.gov.gh)

#### **TABLE OF CONTENTS**

List of TablesList of Figures	v
Acronyms and Abbreviations	
SECTION 1: INTRODUCTION	
SECTION 2: GLOBAL ECONOMIC DEVELOPMENTS & OUTLOOK	
SECTION 3: STATE OF GHANA'S ECONOMY AS AT END 2024	10
Status of IMF-Supported Programme	10
Update on Arrears/Payable Accumulation	11
Update on Debt Service Obligations	14
Energy Sector Fiscal Risks	
Cocoa Sector Fiscal Risks	
Financial Sector Risks	
2024 Fiscal Performance	
2024 Revenue Performance	
2024 Expenditure Performance (Commitment basis)	
2024 Budget Balances & Financing Operations	
Public Debt Developments in 2024	
Ghana's Debt Restructuring Update	
Other Commercial Debt Restructuring	
Petroleum Receipts for Jan-Dec 2024	
SECTION 4: 2025 AND MEDIUM-TERM POLICY OBJECTIVES AND TARGETS	48
Introduction	48
Fiscal Policy Objectives	49
2025 Fiscal Framework	
2025 Macroeconomic Targets	
2025 Expenditure Measures	
2025 Revenue Measures	
2025 Resource Allocation	
2025 Budget Balances and Financing Operations	
2025 Petroleum Receipts and Utilisation Projection	
2025 Debt Policy Objectives and Liability Management	
2025 Key Initiatives and Outlook for the Ghana Stock Exchange	
Medium-Term Vision and Policy Objectives	
SECTION 5: KEY POLICY INITIATIVES AND RESOURCE ALLOCATION	69
SECTION 6: SECTORAL PERFORMANCE AND OUTLOOK	74
Introduction	74
Administration Sectors	
Economic Sectors	
Infrastructure Sectors	
Social Sectors	
Public Safety Sectors	115
SECTION 7: CONCLUSION	123

APPENDICES	126
Appendix 1A: Gross Domestic Product (GDP) at Constant 2013 Prices by Economic Activity (Gh¢	
Million)	126
Appendix 1B: Gross Domestic Product (GDP) at Current Market Prices by Economic Activity (Gh¢	
Million)	127
Appendix 1C: Growth Rates of Gross Domestic Product at Constant 2013 Prices (percent)	128
Appendix 2A: Summary of Central Government Operations	
Appendix 2B: Economic Classification of Central Gov't Revenue – 2024	131
Appendix 2C: Economic Classification of Central Gov't Expenditure – 2024	131
Appendix 3A: Summary of Central Government Operations – 2025	
Appendix 3B: Economic Classification of Central Gov't Revenue – 2025	135
Appendix 3C: - Economic Classification of Central Gov't Expenditure	136
Appendix 4A: MDA Expenditure Allocation (GH¢) – 2025	
Appendix 4B: MDA Expenditure Allocation (GH¢) – 2026	155
Appendix 4C: MDA Expenditure Allocation (GH¢) – 2027	
Appendix 4D: MDA Expenditure Allocation (GH¢) – 2028	
Appendix 5A: 2025 Indicative Ceilings (GH¢) – OLGS and RCCs	173
Appendix 6: 2025 MMDAs Indicative Ceilings (GH¢) – Greater Accra Region	176
Appendix 7A: Non-Tax Revenue / Internally Generated Funds (NTR/IGF) 2024 Proj Vs Actuals and	ĺ
(2025-2028) Medium Term Projections	
Appendix 7B: Non-Tax Revenue / Internally Generated Funds (NTR/IGF) 2024 Proj Vs Actuals and	
2025 Projections (GH¢'000)	
Appendix 8A: Non-Tax Revenue / Internally Generated Funds (NTR/IGF) 2025-2028 Medium-Term	
Estimates (GH¢'000)	
Appendix 8B: 2025 Internally Generated Funds Retention (Expenditure) Breakdown by MDAS	
Appendix 8C: 2026 Internally Generated Funds Retention (Expenditure) Breakdown by MDAS	
Appendix 8D: 2027 Internally Generated Funds Retention (Expenditure) Breakdown by MDAS	
Appendix 8E: 2028 Internally Generated Funds Retention (Expenditure) Breakdown by MDAS	
Appendix 9: Government's measures to implement the recommendations of Parliament in respect	
the Auditor-General's report	
••	235
Appendix 10B: Loans Signed in 2024	
Appendix 10C: List of Projects to be Funded from Non-Concessional Sources	
Appendix 10D: List of Projects to be Funded from Concessional Borrowing Sources	
Appendix 10E: Ghana's 2024 Credit Ratings Performance	
Appendix 11: Bilateral and Multilateral Grants Signed in 2024	240

#### **List of Tables**

Table 1: Global Economic Growth Rates	6
Table 2: Global Inflation (Average Annual)	7
Table 3: Commodity Prices	7
Table 4: Ghana's performance on the rationalized ECOWAS macroeconomic convergence criteria as of December 2024	9
Table 5: Central Government Payables as at end 2024 (GH¢ million)1	.1
Table 6: Summary of Arrears/Payables as at end-Dec 2024 (GH¢Million)1	.1
Table 7: Summary of Arrears/Payables as at end-Dec 2024 (GH¢Mn)- Admin Sector1	.2
Table 8: Summary of Arrears/Payables as at end-Dec 2024 (GH¢Mn)- Economic Sector 1	.2
Table 9: Summary of Arrears/Payables as at end-Dec 2024 (GH¢Mn)- Infrastructure Sector 1	.2
Table 10 : Summary of Arrears/Payables as at end-Dec 2024 (GH¢Mn)- Social Sector 1	.3
Table 11: Summary of Arrears/Payables as at end-Dec 2024 (GH¢Mn)- Public Safety 1	.3
Table 12: Summary of Arrears/Payables as at end-Dec 2024 (GH¢Mn)- Wages & Salaries 1	.3
Table 13: Summary of Arrears/Payables as at end-Dec 2024 (GH¢Mn)- Other Covered Entitie	
Table 14: MDA Expenditure Commitments as at end-Dec 2024 (GH¢Mn)1	.4
Table 15: Upcoming Provisional Domestic Debt Service (2025-2028) in GH¢ million1	.5
Table 16: Bilateral and Commercially Funded Projects1	.7
Table 17: Energy Sector Shortfall Payments in 20241	.9
Table 18: Financial Sector Clean-Up Costs2	<b>1</b>
Table 19: Beneficiaries of GFSF-Banks (GH¢Mn)2	<u>2</u>
Table 20: Beneficiaries of GFSF-Insurance (GH¢Mn)2	<u>2</u>
Table 21: Beneficiaries of GFSF-Collective Investment Scheme (GH¢Mn)2	<u>2</u>
Table 22: Update on GFSF Approved Programme Allocations (GH¢Mn)2	23
Table 23: Summary of 2024 Fiscal Performance2	<u>2</u> 4
Table 24: Summary of 2024 Revenue Performance2	<u>2</u> 6
Table 25: Summary of 2024 Expenditure Performance2	28
Table 26: Summary of 2024 Financing Operations3	80
Table 27: Total Crude Oil Production in Barrels3	39
Table 28: Crude Oil Receipts from liftings only in 20244	ŀO
Table 29: Crude Oil Receipts from all Sources in 20244	ŀO
Table 30: Analysis of Petroleum Receipts in 2024 (US\$Mn)4	1
Table 31: Distribution of Petroleum Receipts in 20244	<b>!2</b>
Table 32: 2024 ABFA Budget Allocation vs. Actual Utilisation by Priority Areas (GH¢Mn)4	13
Table 33: Growth in the Agriculture Sector and Subsectors4	<b> 5</b>
Table 34: Growth in the Industry Sector and Subsectors4	<b> 5</b>
Table 35: Growth in the Industry Sector and Subsectors4	ŀ6

Table 36: 2025 and Medium-Term Projected Petroleum Receipts (US\$Mn	)60
Table 37: 2025 and Medium-Term Petroleum Revenue Distribution (US\$	Mn)61
Table 38: Summary of Central Government Fiscal Operations (% of GDP)	66

#### **List of Figures**

Figure 1: Stalled Projects under Bilateral Loans	16
Figure 2: Years required to complete stalled projects within ceilings for Bilateral Loans	<b>17</b>
Figure 3: Public Debt Trends in Nominal (GH¢ billion) & Percentages (2019-2024)	31
Figure 4: Evolution of Ghana's Long-Term Local Currency Rating by Fitch, S&P, & Moody's (2003-2024)	33
Figure 5: Evolution of Ghana's Long-Term Foreign Currency Rating by Fitch, S&P, & Moody's (2003-2024)	
Figure 6: Yearly Return of the GSE Composite Index Vs the GSE Financial Stock Index (2011 to 2024)	
Figure 7: Movement in Rates 2020-2024	37
Figure 8 Yield Curve (at Constant Maturity) end 2024	37
Figure 9: Share of Petroleum Receipts from all Sources in 2024	41
Figure 10: Real GDP Growth (percent), 2016-2024	44
Figure 11: 2025 Resource Mobilisation (in GH¢ Million)	58
Figure 12: 2025 Resource Allocation (in GH¢ Million)	<b>59</b>
Figure 13: Sectoral Real GDP Growth, 2024-2028 (percent)	67

#### **Acronyms and Abbreviations**

AIDS Acquired Immunodeficiency Syndrome
AfCFTA African Continental Free Trade Area

AfDB African Development Bank
ADB Agricultural Development Bank

AETA Agriculture for Economic Transformation Agenda

ADR Alternative Dispute Resolution
ABFA Annual Budget Funding Amount

AHIES Annual Household Income and Expenditure Survey

AMCs Asset Management Companies AUM Assets Under Management

BoG Bank of Ghana
BTA Bank Transfer Advice

BECE Basic Education Certificate Examination

CAR Capital Adequacy Ratio

CAPI Carried and Participating Interest

CWM Cash Waterfall Mechanism

CDPA Chief Directors' Performance Agreement CHAG Christian Health Association of Ghana

CEF-PS Circular Economy Framework for the Plastics Sector

CSOs Civil Society Organisations

CHRAJ Commission on Human Rights and Administrative Justice

CI Composite Indicator

CFP Comprehensive Foreign Policy

CRAs Credit Rating Agencies
CBG Consolidated Bank Ghana

CAGD Controller and Accountant-General's Department

CPESDPs Coordinated Programme for Economic and Social Development Policies

CIT Corporate Income Tax

CSIR Council for Scientific and Industrial Research

CRAG Credit Rating Agency Ghana DSA Debt Sustainability Analysis

DFI Department of Factories Inspectorate

DUR Department of Urban Roads

DIDT Discounted Industrial Development Tariff

DACF District Assemblies Common Fund
DDEP Domestic Debt Exchange Programme

ECOWAS Economic Community of West African States

ETA Economic Transformation Agenda ECG Electricity Company of Ghana

E-SPAR Electronic Staff Performance Appraisal Reporting EMDEs Emerging Market and Developing Economies

ESL Energy Sector Levies

ESLA Energy Sector Levies and Accounts EPA Environmental Protection Agency FWSC Fair Wages and Salaries Commission

FGP Feed Ghana Programme FDA Food and Drugs Authority

NACAP National Anti-Corruption Action Plan

FDI Foreign Direct Investment FoBs Forward Operating Bases GAEC Ghana Atomic Energy Commission GHANEPS Ghana Electronic Procurement System

GFSF Ghana Financial Stability Fund GFIM Ghana Fixed Income Market

GOLDBOD Ghana Gold Board

GIS Ghana Immigration Service

GIIF Ghana Infrastructure Investment Fund GIPC Ghana Investment Promotion Centre GLMIS Ghana Labour Market Information System

GhLA Ghana Library Authority

GNCCI Ghana National Chamber of Commerce and Industry

GNPC Ghana National Petroleum Corporation

GPFs Ghana Petroleum Funds

GPSNP Ghana Productive Safety Net Project

GRA Ghana Revenue Authority GSE Ghana Stock Exchange

GSE-CI Ghana Stock Exchange's Composite Index GTCDP Ghana Tree Crops Diversification Project GMRA Global Master Repurchase Agreement GARID Greater Accra Resilience and Development

GDP Gross Domestic Product

HRMIS Human Resource Management Information System

IPPs Independent Power Producers

ITs Indicative Targets

IBP Integrated Bank of Projects

IPPD Integrated Payroll and Personnel Database

ISS Integrated Social Services
IPCs Interim Payment Certificates
IGF Internally Generated Funds

ICMA International Capital Markets Association

IMF International Monetary Fund

IMF-ECF International Monetary Fund- Extended Credit Facility

IC Investment Committee IDR Issuer Default Rating

LUSPA Land Use and Spatial Planning Authority

LIs Legislative Instruments

LEAP Livelihood Empowerment Against Poverty

LDP Livestock Development Project

MTEF Medium Term Expenditue Framework
MTDS Medium-Term Debt Management Strategy

MTNDPF Medium-Term National Development Policy Framework

MoUs Memoranda of Understanding

MMAs Metropolitan and Municipal Assemblies

MMScf Million Standard Cubic Feet

MIIF Mineral Income and Investment Fund

MEST Ministry of Environment, Science and Technology

MYTO Multi-year Tariff Order

NACAP National Anti-Corruption Action Plan
NAP National Apprenticeship Programme
NCCE National Commission for Civic Education
NDPC National Development Planning Commission
NADMO National Disaster Management Organization

NEPP National Electronic Pharmacy Platform

NEF National Equity Fund

NHIL National Health Insurance Levy
NHF National Homeownership Fund
NIA National Identification Authority
NIB National Investment Bank

NASAC National Schools Athletics Championship

NCA Natural Capital Accounting

NTR Non-Tax Revenues

OGM Office of Government Machinery

OASL Office of the Administrator of Stool Lands

OHCS Office of the Head of Civil Service

OCC Official Creditor Committee
ORF Onshore Receiving Facility
PIT Personal Income Tax
PLHIV Persons Living with HIV
PWDs Persons with Disability
PHF Petroleum Holding Fund
PSP Private Sector Participation

PSCM Procurement and Supply Chain Management

PI Productive Inclusion

PAC Public Accounts Committee
PECs Public Employment Centres

PEs Public Entities

PFM Act Public Financial Management Act

PIP Public Investment Plan
PLC Public Limited Company
PPA Public Procurement Authority

PRAAD Public Records and Archives Administration Department

PSOs Public Service Organisations

PURC Public Utilities Regulatory Commission
QPCs Quantitative Performance Criteria
REITs Real Estate Investment Trusts
RCCs Regional Co-ordinating Council

RTDP Roots and Tubers Development Project

RACTA Royal Academy of Chiefs and Traditional Authorities

SGN Sankofa-Gye Nyame

SEC Securities and Exchange Commission

SSSS Single Spine Salary Structure

SVDP Special Voluntary Disclosure Programme

S&P Standard & Poor's

SHC State Housing Company Limited

SIGA State Interests and Governance Authority

SONA State of the Nation Address SOEs State-Owned Enterprises SSA Sub-Saharan Africa

TDCL TDC Ghana Limited

TVET Technical and Vocational Education and Training

TGD Transformational Grains Development

TEN Tweneboa Enyenra-Ntomme

WBCMO World Bank Commodity Markets Outlook

YEA Youth Employment Agency

#### **SECTION 1: INTRODUCTION**

- Right Honourable Speaker, on the authority of His Excellency the President, John Dramani Mahama and pursuant to Articles 179 and 180 of the 1992 Constitution of the Republic of Ghana, and sections 21 and 23 of the Public Financial Management Act, 2016 (Act 921), I respectfully present to this august House the Budget Statement and Economic Policy of Government for the 2025 Financial Year.
- 2. Today marks a moment of great significance and I have the singular honour to stand before this House to present, on behalf of His Excellency President John Dramani Mahama, following his extraordinary mandate, the maiden budget of his new administration.
- 3. I am deeply grateful to His Excellency the President for entrusting me with this responsibility.
- 4. Mr. Speaker, I beg to move that this House approves the Financial Policy of Government for the year ending 31st December 2025.
- 5. Respectfully, I also submit to this august House the following statutory reports as required by law:
  - the 2024 Annual Report on the Petroleum Funds, in line with Section 48 of the Petroleum Revenue Management Act, 2011 (Act 815), as amended;
  - the 2024 Energy Sector Levies Report, in accordance with Section 6 of the Energy Sector Levies Act, 2015 (Act 899); and
  - the 2024 Annual Report on collection and utilisation of African Import Union Levy in line with Section 7 of the African Union Import Levy Act, 2017 (Act 952).
- 6. Mr. Speaker, with this Budget, I will also be seeking a review of the following Acts to support the policies of government aimed at stabilizing the economy and promoting inclusive growth:
  - Petroleum Revenue Management Act, 2011 (Act 815);
  - Ghana Infrastructure Investment Fund Act, 2014, (Act 877);
  - Minerals Income Investment Fund Act, 2018 (Act 978);
  - Energy Sector Levies Act, 2015, (Act 899);
  - Ghana Cocoa Board Act, 1984, PNDCL 81 (and its amendment);
  - Earmark Funds Capping and Realignment Act, 2017 (Act 947);
  - Public Procurement Authority Act, 2003 (Act 663) as amended with Act 914;
  - Ghana Education Trust Fund (GETFund) Act, 2000 (Act 581);
  - Fiscal Responsibility Act, 2018 (Act 982) and incorporate into a comprehensive Public Financial Management Act; and
  - Revenue Administration Act, 2016 (Act 915).
- 7. Mr. Speaker, we remain committed to the pursuit of our 24-Hour Economy policy aimed at stimulating economic growth and job creation. This policy will contribute to addressing Ghana's structural economic challenges by creating an integrated, efficient

- and increasingly export-driven industrial economy that fully utilises our national resources, capital and labour power.
- 8. We will be presenting the 24-Hour Economy policy to Parliament in due course. In this respect, the Labour Act, the Ghana Investment Promotion Centre Act and other enabling legislations will be reviewed.
- 9. Mr. Speaker, as part of efforts to stabilise the Cedi through foreign exchange and gold reserve accumulation, I will also submit a Bill to provide a legal framework for the establishment of the Ghana Gold Board for the consideration of this Honourable House.
- 10. Mr. Speaker, this Budget Speech is an abridged version of the 2025 Budget Statement and Economic Policy of Government.
- 11. I respectfully request the Hansard Department to capture the entire Budget Statement and Economic Policy of Government for the year ending 31st December 2025.
- 12. Mr. Speaker, standing here evokes a sense of nostalgia as I reflect on my journey in public service. From my early days as a young parliamentarian in 2009, destiny has guided my path—from a backbencher and a member of the Finance Committee, to Deputy Minister for Finance, to Ranking Member of the Finance Committee, to Minority Leader, to Majority Leader and now, Minister responsible for Finance.
- 13. The invaluable experience I gained in this chamber has shaped my perspective, sharpened my focus, and prepared me for the task at hand. I fully commit to supporting the President to fix the economy.
- 14. I take this opportunity to extend my profound gratitude to the people of Ajumako Enyan Essiam, and to Mr. Speaker and members of this House, for your unwavering support throughout the years.
- 15. Mr. Speaker, this esteemed House is a sanctuary of rigorous debate, principled cooperation, and at times, constructive disagreement—all in the pursuit of the greater good of our beloved country.
- 16. I look forward to working with you, the Right Honourable Speaker, and my colleagues on both sides of the aisle, to reset Ghana's economy through sound policy and structural reforms that will propel our nation forward.
- 17. Mr. Speaker, there comes a time in a nation's history when fundamental challenges must be confronted, difficult choices must be made, and a new course must be set for the future.
- 18. For Ghana, that defining moment is now!
- 19. President John Dramani Mahama made a commitment to reset Ghana for jobs, accountability and prosperity for all, as captured in the NDC Manifesto. In this regard, the theme for this budget is "Resetting the Economy for the Ghana we Want".
- 20. Mr. Speaker, the democratic ideals we tirelessly fought for, are being hailed. Our democracy has been consolidated with yet another peaceful transition of power.

- 21. That notwithstanding, our youth face an uncertain future with growing unemployment and hopelessness. This suggests that the dividends of democracy, such as economic prosperity and social justice, remain elusive.
- 22. Mr. Speaker, the choices before us are clear: we can either continue on a path of self-destruction by not confronting the problems or we can embark on a journey of fundamental reforms and transformation—one that resets our economic model, redefines our priorities, honours our social contract and provides opportunities for all.
- 23. Mr. Speaker, President Mahama has chosen the path of reforms and transformation. He will fix the economy. He will restore hope. And lead us to build the Ghana we want together.
- 24. This budget was preceded by the National Economic Dialogue on the theme "Resetting Ghana Building the Economy We Want Together" on 3rd and 4th March, 2025. Through this consensus-building dialogue, the people demanded decisive action and real solutions to the severe challenges that plaque us.
- 25. Mr. Speaker, the 2025 budget is the culmination of the true aspirations, felt needs and genuine desires of the people of Ghana, expressed through engagements with diverse stakeholders.
- 26. As part of our broad consultations ahead of the budget, we recently engaged traders at major trading centers, including the Makola Market, to listen to their concerns, gauge their expectations and elicit their inputs.
- 27. Mr. Speaker, the extensive consultations revealed that the overriding concern among Ghanaian traders and the business community, remains price and exchange rate instability.
- 28. Apart from eroding their working capital, exchange rate volatilities make effective business planning impossible and increase the cost of doing business.
- 29. This budget outlines far-reaching measures which will be implemented in close collaboration with the Bank of Ghana, to effectively and efficiently manage the exchange rate and inflation.
- 30. Mr. Speaker, we also engaged the youth of Ghana in a dialogue on new media as part of our pre-budget consultations.
- 31. Mr. Speaker, during my engagement with the youth it was revealed that 321 pharmacists who were employed since June 2023 have not received their salaries. We will take urgent steps to remedy this situation.
- 32. This conversation was an eye-opening experience one that strengthened my belief that the voices of the youth matter in designing policies that directly or indirectly impact their lives and future.
- 33. Mr. Speaker, in 2016, I came to this Chamber, on behalf of the then Minister for Finance, Honourable Seth Terkper, and led the passage of the Public Financial

- Management Act (2016) Act 921 to deploy a robust Public Financial Management (PFM) System.
- 34. Even though Ghana's Public Financial Management Act remains one of the best in the world, its poor implementation has rendered our Public Financial Management system weak, allowing for abuse and costly infractions.
- 35. Mr. Speaker, President Mahama's Government is committed to the full implementation of this critical legislation.
- 36. Accordingly, we will enforce the sanctions regime, link contracting and public procurement to budgetary provisions in the Medium-Term Expenditure Framework and seek parliamentary approval for all multi-year commitments as required by law.
- 37. We will comply with procurement processes and link them to approved Budgets. We will also respect the limits of the appropriation approved by this august House.
- 38. We will rationalise the management of compensation of employees, including conducting headcounts.
- 39. Mr. Speaker, I now turn my attention to:
  - the state of the Ghanaian economy in 2024;
  - macroeconomic policies, targets, and measures for 2025 and the medium-term;
  - policy initiatives and budget allocations; and
  - sectoral performance and outlook.

## SECTION 2: GLOBAL ECONOMIC DEVELOPMENTS & OUTLOOK

#### **Global Economic Developments & Outlook**

#### Growth

- 40. Mr. Speaker, according to the January 2025 edition of the International Monetary Fund's (IMF) World Economic Outlook report, the global economy remains on a steady path, though with significant variations across countries. While some economies exhibit resilience, others continue to grapple with macroeconomic and structural challenges.
- 41. Global GDP growth is predicted to reach 3.2 percent at the end of 2024, down from 3.3 percent in 2023. China's economic growth rate fell short of forecasts, but the United States maintained solid momentum, mostly due to strong household consumption. Due to increased political and policy uncertainty, the Euro Area's economy worsened toward the end of 2024, especially in the manufacturing sector.
- 42. Further, global growth is projected to remain steady but subdued at 3.3 percent in 2025 and 2026, compared to 3.2 percent in 2024, which is well below the historical average of 3.7 percent recorded between 2000 and 2019. The prospects for global growth are still hampered by persistent inflationary pressures, especially in emerging markets and developing economies (EMDEs), dwindling fiscal support, and slower improvements in structural reforms.
- 43. Mr. Speaker, it is anticipated that advanced economies will see a slight slowdown in growth, going from 1.4 percent in 2024 to 1.3 percent in 2025. The US is expected to grow by 2.7 percent in 2025, outpacing its peers, thanks to strong labor market conditions and resilient consumer demand. On the other hand, weak manufacturing activity and increased geopolitical uncertainty are predicted to keep growth in the Euro Area and Japan at 1.0 and 1.2 percent, respectively. Due to the high level of policy uncertainty and the sluggish pace of fiscal reforms, investor confidence in these areas is still fragile. With the help of focused fiscal measures meant to stabilize the real estate market, China's growth is predicted to stay steady at 4.6 percent in 2025. Negative risks, however, include a slowdown in domestic consumption and weak external demand
- 44. Economic growth in the Sub-Saharan Africa (SSA) region remained subdued at 3.8% though higher than the previous year's growth of 3.6% with resource-intensive economies lagging behind the rest of the region, particularly oil exporters as these economies continue to struggle with structural weaknesses in the business environment and governance. Mr. Speaker, growth in SSA is projected to strengthen to 4.1 percent in 2025 and 4.3 percent in 2026, supported by easing financial conditions and continued declines in inflation. In sum, nearly half of SSA economies are expected to experience improved growth trajectories over the next two years.

**Table 1: Global Economic Growth Rates** 

No.	Items	2019	2020	2021	2022	2023	2024*	2025**
1	World	2.8	-2.8	6.3	3.5	3.3	3.2	3.3
2	Advance Economies	1.7	-4.2	5.6	2.6	1.7	1.7	1.9
3	Emerging Markets & Developing Economies	3.6	-1.8	6.9	4.1	4.4	4.2	4.2
4	Sub-Saharan Africa	3.2	-1.6	4.7	4	3.6	3.8	4.2
5	ECOWAS	3.6	-0.6	4.4	3.9	3.5	3.8	4.3

Source: World Economic Outlook, Jan 2025. \* Projected outturn, \*\*Projection

#### **Inflation: Trends & Outlook**

- 45. Mr. Speaker, world headline inflation continued its decline in 2024 ending the year at 5.8%, from 6.9% in 2023. The reduction was driven largely by moderating energy and food prices, improving supply chain dynamics, and the delayed impacts of stringent monetary policy measures. World Inflation is expected to decline further to 4.2 percent in 2025.
- 46. In many advanced economies, annual inflation rates have dropped below target levels, primarily due to a decline in fuel prices throughout the previous year and the stabilization of food prices. Inflation in advanced economies decreased from 4.6 percent in 2023 to 2.6 percent in 2024 largely on the back of sustained monetary tightening, stabilized wage growth, normalization of supply chains, and a reduction in core goods prices. Inflation is projected to decline further to 2.0% in Advanced economies in 2025
- 47. Emerging Market and Developing Economies (EMDEs), headline inflation also continued its downward trend ending 2024 at 7.9 percent down from 8.1 percent in 2023. This progress persisted despite temporary increases observed in some economies during the latter half of the year. Inflation in these economies is projected to ease to 5.9 percent in 2025, influenced by evolving demand patterns, supply disruptions, and policy measures.
- 48. Sub-Saharan Africa's inflation decreased from 15.8 percent in 2023 to 13.1 percent in 2024 and is expected to further decline to 12.3 percent in 2025. This decline is driven largely by enhanced macroeconomic stability, smaller fiscal deficits, and the stabilization of currency exchange rates over the same timeframe.
- 49. Mr. Speaker, within the Economic Community of West African States (ECOWAS), inflationary pressures are diminishing due to falling food prices and effective policy adjustments. Nevertheless, the region remains susceptible to external shocks, including disruptions in global trade and climate-related events that affect food supply as shown in Table 1.

**Table 2: Global Inflation (Average Annual)** 

No.	Items	2019	2020	2021	2022	2023	2024*	2025**
1	World	3.5	3.2	4.7	8.7	6.9	5.8	4.2
2	Advance Economies	1.4	0.7	3.1	7.2	4.6	2.6	2.0
3	Emerging Markets & Developing Economies	5.1	5.1	5.9	9.8	8.1	7.9	5.9
4	Sub-Saharan Africa	8.2	10.1	11	14.5	15.8	13.1	12.3
5	ECOWAS	8.1	10.2	12.7	17	20.9	17.2	16.7

Source: World Economic Outlook, Jan 2025. \* Projected outturn, \*\*Projection

#### **World Commodity Prices**

- 50. Mr. Speaker, global commodity markets are experiencing heightened uncertainties driven by geopolitical tensions, supply chain disruptions, and fluctuating demand patterns. Recent data from the World bank Commodity Markets Outlook reflects moderate increases in the prices of oil and gold, while agricultural commodities like cocoa have seen more substantial price volatility due to weather-related supply challenges.
- 51. In 2024, Brent crude oil prices averaged US\$80.70 per barrel, driven by OPEC+'s decreased output and waning global demand. As demand growth slows and supply constraints loosen, analysts predict that prices will level off at US\$73 per barrel in 2025 (Table 2). Prior to falling to their current levels, oil prices peaked in mid-2022 at US\$120 per barrel, according to historical data.
- 52. In addition, gold prices averaged US\$2,388 per troy ounce in 2024, buoyed by safehaven demand amidst geopolitical tensions and inflationary pressures. Projections for 2025 suggest prices will remain stable at US\$2,325 per troy ounce, supported by sustained demand from investors and central banks due to easing global uncertainties.
- 53. Mr. Speaker, according to World Bank Commodity Markets Outlook, cocoa prices rose sharply in 2024, reaching US\$7,330 per metric ton from US\$3,200 per metric ton in 2023. Prices are expected to decrease in 2025 to approximately \$6,000 per metric ton.

**Table 3: Commodity Prices** 

No.	Items	2019	2020	2021	2022	2023	2024*	2025**
1	Brent Crude (US\$/bbl)	64.03	42.30	70.44	99.80	84.00	80.70	73.00
2	Gold (US\$/oz)	1,393	1,770	1,800	1,801	1,850	2,388	2,325
3	Cocoa Beans (Mt)	2,341	2,370	2,430	2,390	3,200	7,330	6,000

Source: World Bank Commodity Markets Outlook, October, 2024.

<sup>\*</sup> Projected outturn, \*\*Projection

#### **ECOWAS Sub-Region: Macroeconomic Developments**

- 54. Mr. Speaker, the Economic Community of West African States (ECOWAS) sub-region is navigating a mixed economic landscape in 2025, with growth projected at 4.1 percent from 3.8 percent in 2024. This is underpinned by continued recovery efforts, structural reforms, and enhanced trade integration.
- 55. Economies such as Cote d'Ivoire and Senegal are leading the way with robust growth trajectories, driven by diversification strategies and increased investments in infrastructure and human capital. However, oil-exporting countries such as Nigeria and Ghana, in the sub-region continue to face challenges from fluctuating energy prices and high public debt levels, while insecurity and political instability in some member states pose risks to long-term stability.

#### **Inflation in the Region**

56. Mr. Speaker, inflation remains a key concern across the ECOWAS region, with an average inflation rate of 11.5 percent projected for 2025, down from 13.2 percent in 2024. The decline reflects the effects of tighter monetary policies, stabilization of local currencies, and reduced food and energy price pressures. However, inflation remains elevated in several member states such as Sierra Leone, Nigeria and the Gambia due to supply chain disruptions, weather-related shocks affecting agriculture, and currency depreciation in import-dependent economies.

#### **Outlook for the Region**

57. Mr. Speaker, the outlook for ECOWAS remains cautiously optimistic, with growth expected to be strengthened due to ongoing structural reforms, sustained investments in infrastructure, regional trade initiatives, and improved governance. Efforts to harmonize monetary policies and foster regional integration under the ECOWAS Vision 2050 framework are expected to enhance trade and economic cooperation. However, downside risks such as adverse weather conditions, political instability, and external economic shocks, including volatility in global commodity markets, could undermine progress.

#### **Summary of the Macroeconomic Convergence**

- 58. ECOWAS member states have made progress toward meeting the rationalized convergence criteria. However, only a few countries, such as Ivory Coast and Senegal, have consistently met key targets, including fiscal deficit and inflation thresholds. High debt levels and fiscal imbalances however remain significant challenges for the region.
- 59. Mr. Speaker, Ghana's performance under the convergence criteria has been checkered in recent times. Out of the four (4) primary and two (2) secondary rationalized macroeconomic convergence criteria, Ghana met two Primary Criteria, namely the central bank deficit financing and the gross external reserves as shown in Table 3. In addition, Ghana met one of the two secondary criteria, namely, the public debt to GDP ratio, largely on account of the completion of the Eurobond debt restructuring. This marks an improvement compared to the preceding year.

60. The table below summarizes Ghana's performance on the rationalized ECOWAS macroeconomic convergence criteria as of December 2024:

Table 4: Ghana's performance on the rationalized ECOWAS macroeconomic

convergence criteria as of December 2024

No.	Convergence Criteria	Target	Ghana
Prima	ary Criteria		
1	Budget Deficit (Inc. Grants)/GDP	≤ 3%	5.2% (Not Achieved)
2	Inflation (annual average)	≤ 5%	22.9% (Not Achieved)
3	Central Bank Budget Deficit Financing	10%	zero financing (Achieved)
4	Gross External Reserves	≥ 3 months	4.0 Months (Achieved)
Seco	ndary Criteria		
5	Nominal Exchange Rate	± 10%	-19.20% (Not achieved)
6	Public Debt /GDP	≤ 70%	61.8% (Achieved)

Source: BoG/MoF

61. Despite these challenges, Ghana is projected to improve its performance by the end of 2025, benefiting from ongoing macroeconomic reforms aimed at fiscal consolidation, enhanced revenue mobilization, and monetary stability.

## SECTION 3: STATE OF GHANA'S ECONOMY AS AT END 2024

- 62. Mr. Speaker, to put the assessment of the Ghanaian economy in proper perspective, it will be useful to first restate the macro-fiscal targets for 2024:
  - i. Overall real GDP growth rate of 3.1 percent;
  - ii. Overall Non-Oil real GDP growth rate of 2.8 percent;
  - iii. End-period December year-on-year inflation of 15.0 percent;
  - iv. Overall budget deficit (Commitment basis) of 4.2 percent of GDP;
  - v. Primary balance surplus (Commitment basis) of 0.5 percent of GDP; and
  - vi. Gross International Reserves (including oil funds and encumbered assets) to cover not less than 3.0 months of imports.
- 63. Mr. Speaker, we have inherited a precarious economic condition beset by daunting fiscal challenges characterized by large accumulation of MDA arrears/payables, energy sector financing shortfalls, and fiscal risks from the cocoa and financial sectors. Weak commitment control system and reckless public spending have reversed the progress made in fiscal consolidation under the IMF-supported Programme which commenced in 2023.

#### **Status of IMF-Supported Programme**

- 64. Mr. Speaker, despite the gains made under the IMF-supported Programme since its implementation in May 2023, the economy is still fragile and remains in distress.
- 65. Mr. Speaker, key performance targets, under the Quantitative Performance Criteria (QPCs), Indicative Targets (ITs) and Monetary Policy Consultative Clause (MPCC), to be assessed in the upcoming 4<sup>th</sup> review of the Programme by the IMF staff scheduled for April 2025 such as the primary balance (commitment), inflation, and social protection spending for end-December 2024, are likely missed. In addition, all structural benchmarks due by end-December 2024 and January 2025 are likely missed.
- 66. Mr. Speaker, 2024 did not witness any improvement in inflation as inflation ended the year at 23.8%, which is 0.6 percentage points higher than the 23.2% recorded at the end of 2023. The 2024 end-period inflation also exceeded the budget target of 15% by 8.8 percentage points and the IMF central target of 18% by 5.8 percentage points, triggering a discussion with the IMF under the Monetary Policy Consultation Clause (MPCC).
- 67. Mr. Speaker, the primary balance (commitment) worsened from a deficit of 0.2% of GDP in 2023 to a deficit of 3.9% in 2024, which is 4.4 percentage points worse than the target surplus of 0.5% for the year 2024.

#### **Update on Arrears/Payable Accumulation**

- 68. Mr. Speaker, at the end of December 2024, total central government arrears/payables amounted to GH¢67.5 billion (5.7% of GDP) consisting of MDA outstanding Interim Payment Certificates (IPCs) and invoices of GH¢49.2 billion and outstanding Bank Transfer Advice (BTAs) of GH¢18.3 billion at the Controller and Accountant-General's Department (CAGD) as shown in Table 5.
- 69. Mr. Speaker, as part of measures to address these mounting accumulated arrears/payables, we will conduct an audit of these claims to validate their true quantum and eligibility.

Table 5: Central Government Payables as at end 2024 (GH¢ million)

No.	Items	Amount	% of GDP
1	Payables at MDAs (Outstanding IPC/Invoices)	49,237.23	4.2
2	Payables at the CAGD (Outstanding BTAs)	18,278.84	1.6
3	Total Payables	67,516.07	5.7

Source: MoF

70. Mr. Speaker the breakdown of the Arrears/Payables are presented in Tables 6, 7, and 8.

Table 6: Summary of Arrears/Payables as at end-Dec 2024 (GH¢Million)

		OUTSTA	NDING IP	C / IN	OICE	OUTSTANDING BTAs				Total
No	Item	CAPEX	G&S	COE	Sub- Total	CAPEX	G&S	COE	Sub- Total	
1 2 3 4 5	Administration Economic Infrastructure Social Public Safety	2,268 5,264 19,583 597 4,040	735 2,515 2,511 5,627 1,452	5 7 - 413 37	3,009 7,787 22,094 6,637 5,530	689 560 764 138 241	1,568 207 35 1,118 268	431 0 1 328 215	2,688 768 799 1,584 723	5,697 8,555 22,893 8,221 6,254
	Sub-Total	31,753	12,840	463	45,057	2,392	3,196	975	6,562	51,619
6 7	Subvented P.E. Wages & Salaries <sup>1</sup>	0 0	0 0	0 0	0 0	0 0	0 0	686 1,256	686 1,256	686 1,256
	MDAs' Total	31,753	12,840	463	45,057	2,392	3,196	2,918	8,505	53,562
8	Statutory Funds Total	0	2,171	0	2,171	0	8,469	0	8,469	10,640
9 10	IPPs Payment Transfers to GIIF	0	2,010 0	0	2,010 0	0	923 382	0	923 382	2,932 382
	GRAND TOTAL	31,753	17,021	463	49,237	2,392	12,970	2,918	18,279	67,516

Table 7: Summary of Arrears/Payables as at end-Dec 2024 (GH¢Mn)- Admin Sector

Sn	Covered Entity	Outstanding IPC / Invoice	Outstanding BTAs	Total
1	Office of Government Machinery	192.2	575.2	767.5
2	Office of the Head of Civil Service	0.0	0.7	0.7
3	Parliament of Ghana	0.0	231.7	231.7
4	Audit Service	0.0	0.0	0.0
5	Public Services Commission	0.0	0.0	0.0
6	Electoral Commission	0.0	211.9	211.9
7	Ministry of Foreign Affairs	101.6	47.9	149.5
8	Ministry of Finance	1,316.2	1,582.5	2,898.7
9	Ministry of Local Government, Chieftaincy and Religious Affairs	1,399.0	36.4	1,435.4
10	National Media Commission	0.0	0.0	0.0
11	National Development Planning Commission	0.0	0.6	0.6
12	Right to Information Commission	0.0	1.4	1.4
13	Total	3,009.0	2,688.4	5,697.4

Table 8: Summary of Arrears/Payables as at end-Dec 2024 (GH¢Mn)- Economic Sector

Sn	Covered Entity	Outstanding IPC / Invoice	Outstanding BTAs	Total
13	Ministry of Food and Agriculture	2,228.7	154.6	2,383.3
14	Ministry of Fisheries and Aquaculture	673.0	16.4	689.3
15	Ministry of Lands and Natural Resources	1,822.4	72.0	1,894.4
16	Ministry of Trade, Agribusiness and Industry	0.0	114.7	114.7
17	Ministry of Tourism, Culture and Creative Arts	9.0	8.5	17.6
18	Ministry of Environment, Science and Technology	20.1	86.1	106.2
19	Ministry of Energy and Green Transition	3,033.8	315.2	3,349.0
	Total	7,787.0	767.5	8,554.5

Table 9: Summary of Arrears/Payables as at end-Dec 2024 (GH¢Mn)-Infrastructure Sector

Sn	Covered Entity	Outstanding IPC / Invoice	Outstanding BTAs	Total
20	Ministry of Works, Housing and Water Resources	1,604.5	14.8	1,619.3
21	Ministry of Roads and Highways	15,429.1	593.1	16,022.1
22	Ministry of Communication, Digital Technology and Innovations	3,115.2	77.8	3,193.0
23	Ministry of Transport	1,945.1	36.3	1,981.4
24	Ministry of Sanitation and Water Resources	0.0	77.2	77.2
	Total	22,093.8	799.2	22,893.0

Table 10 : Summary of Arrears/Payables as at end-Dec 2024 (GH¢Mn)- Social Sector

Sn	Covered Entity	Outstanding IPC / Invoice	Outstanding BTAs	Т	otal
25	Ministry of Education	4,	324.8	380.4	4,705.2
26	Ministry of Labour, Jobs, and Employment		6.5	39.8	46.3
27	National Pensions Regulatory Authority	,	0.0	0.0	0.0
28	Ministry of Sports and Recreation		263.1	68.1	331.2
29	National Commission for Civic Education	n	8.8	15.2	24.0
30	Ministry of Youth Development and Empowerment		0.0	0.0	0.0
31	Ministry of Health	1,	956.7	327.5	2,284.3
32	Ministry of Gender, Children and Socia Protection		76.9	752.9	829.9
33	National Labour Commission		0.0	0.0	0.0
	Total	6,6	36.9	1,583.9	8,220.9

Table 11: Summary of Arrears/Payables as at end-Dec 2024 (GH¢Mn)- Public Safetv

-	Saicly				
	Sn	Covered Entity	Outstanding IPC / Invoice	Outstanding BTAs	Total
	34	Office of the Attorney-General and Ministry of Justice	30.2	3.7	33.9
	35	Office of the Legal Aid Commission	0.0	2.1	2.1
	36	Ministry of Defence	3,987.2	288.1	4,275.4
	37	Commission on Human Rights and Administrative Justice	0.0	14.5	14.5
	38	Judicial Service	72.9	66.4	139.3
	39	Ministry of the Interior	1,439.7	348.6	1,788.3
	40	Office of the Special Prosecutor	0.0	0.0	0.0
		Total	5,530.1	723.4	6,253.5

Table 12: Summary of Arrears/Payables as at end-Dec 2024 (GH¢Mn)- Wages & Salaries

Sn	Covered Entity	Outstanding IPC / Invoice	Outstanding BTAs	Total
41	Subvented P.E.	0.0	686.3	686.3
42	Wages & Salaries	0.0	1,256.1	1,256.1
	Total	0.0	1,942.5	1,942.5
	TOTAL MDA	45,056.8	8,505.0	53,561.8

Table 13: Summary of Arrears/Payables as at end-Dec 2024 (GH¢Mn)- Other Covered Entities

Sn	Covered Entit	Outstanding y IPC / Invoice	Outstanding BTAs	Total
	1 National Health Fund (NH		2,886.4	3,457.4
:	2 District Assemblies Comm (DACF)	307.7	3,274.4	3,582.1
	Ghana Education Trust Fu (GETFund)	nd 681.2	189.3	870.5
	4 Road Fund	601.0	395.9	996.9
	5 SSNIT&NPRA	0.0	1,723.4	1,723.4
	SSNIT	0.0	675.1	675.1
	NPRA	0.0	1,048.3	1,048.3
	6 Energy Fund	9.9	0.0	9.9
	Statutory Funds Total	2,170.8	8,469.4	10,640.3
	7 IPPs Payment	2,009.6	922.7	2,932.3
	8 Transfers to GIIF	0.0	381.7	381.7
	Sub-Total GRAND TOTAL	2,009.6 49,237.2	1,304.4 18,278.8	3,314.0 67,516.1

- 71. Mr. Speaker, this total central government arrears/payables reported exclude the following;
  - i. US\$1.73 billion owed to Independent Power Producers (IPPs);
  - ii. GH¢68 billion owed by the Electricity Company of Ghana (ECG)
  - iii. GH¢32 billion owed by the Ghana Cocoa Board (COCOBOD);
  - iv. GH¢5.75 billion owed by Road Fund
- 72. Mr. Speaker, in addition, preliminary data compiled by the Ministry of Finance show that MDAs have committed government through contracts awarded to the tune of over GH¢194.3bn (16.5% of GDP) as shown in Table 10, most of which were without commencement certificates. The commitments under Ministry of Roads alone amount to GH¢103.6 billion. Mr. Speaker, these commitments have also been programmed for auditing.

Table 14: MDA Expenditure Commitments as at end-Dec 2024 (GH¢Mn)

Sn	Sectors	CAPEX	G&S	СоЕ	Total
1	Administration	11,941	1,141	0	13,082
2	Economic	16,321	1,052	7	17,380
3	Infrastructure	115,952	17,693	0	133,645
4	Social	23,664	1,766	0	25,430
	o/w Agenda 111	21,724			21,724
5	Public Safety	4,786	0	0	4,786
7	Total	172,664	21,652	7	194,323

#### **Update on Debt Service Obligations**

- 73. Mr. Speaker, apart from the huge arrears and commitments, our fiscal situation is further complicated by huge bullet debt service and constrained financing options.
- 74. Currently, the Government's options to financing the budget is limited to only the treasury bill market following the debt restructuring programme.

- 75. Moreover, the forthcoming debt service of both Domestic and Eurobond debts obligations will profound implications for fiscal sustainability and balance of payments.
- 76. Mr. Speaker, the Domestic Debt Exchange Programme has resulted in huge domestic debt service payments. Over the next four years, the country is expected to pay about GH¢150.3 billion, representing 11.6% of GDP in domestic debt service obligation alone, of which 73.3% due in 2027 (GH¢57.6 billion) and 2028 (GH¢52.5 billion), as shown in Table 15.

Table 15: Upcoming Provisional Domestic Debt Service (2025-2028) in GH¢ million

No.	Item	Annual Payment Dates	2025	2026	2027	2028	Total
				in n	nillions of	GH¢	
1)	DDEP Cedi	18 <sup>th</sup> Feb. & 19 <sup>th</sup>	15,552	18,656	16,965	13,238	64,411
	Securities Interest	Aug. 2025					
2)	DDEP Cedi	16 <sup>th</sup> Feb. & 17 <sup>th</sup>			32,962	32,820	65,782
	Maturities	Aug. 2028	-	-			
3)	DDEP US\$	3rd Mar & 1st	341	341	341	185	1,208
	Securities Interest	Sept.					
4)	DDEP US\$	30th Aug. & 28th			5,683	5,683	11,366
	Maturities	Aug, 2025	-	-			
5)	DDEP Holdout	Various weeks	959	691	341	134	2,125
	Cedi Interest						
6)	DDEP Holdout	Various weeks	1,484	1,795	1,267	457	5,003
	Cedi Maturities						
7)	DDEP Holdout	19th May & 17th	17	17			34
	US\$ Interest	Nov 2025			-	-	
8)	DDEP Holdout	16th Nov. 2026		279			279
	US\$ Maturities		-		-	-	
	Total		18,353	21,779	57,559	52,517	150,208

Source: MoF

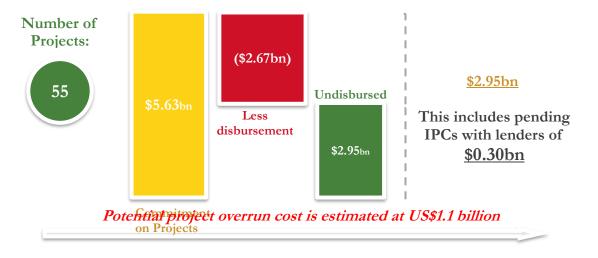
- 77. Mr. Speaker, the debt service obligations of 2027 and 2028 are major humps. These humps are cancerous and pose significant risk to the economy, but we shall fix it!
- 78. Mr. Speaker, our debt service obligation for this financial year is equally burdensome with significant humps in February (GH¢9.9 billion), July (GH¢6.2 billion) and August (GH¢10.1 billion).
- 79. Mr. Speaker, the fiscal challenges are further compounded by the significant short-term treasury bill maturities that we have inherited.
- 80. These obligations, totaling about GH¢111.1 billion, require rollover on a weekly basis, placing additional pressure on cash flow and liquidity requirement.
- 81. Mr. Speaker, beyond domestic maturities, Ghana faces significant external debt service obligation over the next four years totaling US\$8.7 billion, representing 10.9% of GDP., with heavy concentration in 2027 and 2028.
- 82. Again, 55% of the total external debt service of US\$8.7 billion is due to be serviced in 2027 (US\$2.5 billion) and 2028 (US\$2.4 billion).

- 83. Mr. Speaker, it seems the debt restructuring undertaken by the previous administration was designed to be 2027/2028-heavy.
- 84. Mr. Speaker, in spite of all these upcoming domestic and external debt service obligations, no buffers were built to cushion these unprecedented debt service burdens.
- 85. Mr. Speaker, as at 7th January 2025, the debt service reserve dollar account (Sinking Fund) had a balance of about US\$64,000 against US\$319 million in 2016 and the debt service reserve Cedi account had GH¢143 million against GH¢430 million in 2016.

#### **Stalled Projects under Bilateral Loans**

- 86. Mr. Speaker, due to the bilateral creditor debt restructuring undertaken by the previous administration, a staggering number of 55 projects have come to a halt.
- 87. This leaves a massive amount of about US\$3 billion in undisbursed loans and about US\$300 million in outstanding interim payment certificates (IPCs).
- 88. Some of these projects are Effia Nkwanta Regional Hospital Kejetia Market Phase 2, Bolgatanga-Bawku-Pulimakom road project and Tema-Aflao road project.
- 89. Delayed payments and demobilization from site could result in cost over-runs of about US\$1.1 billion.

Figure 1: Stalled Projects under Bilateral Loans



- 90. Mr. Speaker, the IMF-supported Programme imposes an annual disbursement ceiling of US\$250 million for official bilateral loans. This constraint means that it will take a minimum of 12 years from the re-commencement of disbursements to complete these 55 stalled projects, as shown in Figure 1.
- 91. We will be engaging, in the coming days, to resolve this.

IMF Limit revised Recommendation IMF Limit IMF Limit revised OCC Limit Recommendation 

Figure 2: Years required to complete stalled projects within ceilings for Bilateral Loans

92. Mr. Speaker, the 55 stalled projects are presented in Table 16

Table 16: Bilateral and Commercially Funded Projects

No.	Project Title	Sector
1	Construction of 14 Pedestrian Bridges	MRH
2	Kumasi Roads and Drainage Extension Project	MRH
3	Construction of the Tema-Aflao Road Project- Phase 1	MRH
4	Paa Grant Interchange and Sekondi and Takoradi Township- P1	MRH
5	Eastern Corridor Road- Lot 1	MRH
6	New Bridge Across the Volta River	MRH
7	Accra Intelligent Traffic Management Project (La beach road and traffic management)	MRH
8	Rehabilitation of Dome-Kitase Road Project	MRH
9	50 No. Composite Bridges and Related Civil Works	MRH
10	Obetsebi Lamptey Interchange- Phase 2	MRH
11	Bolgatanga Bawku Pulimakom Road Project	MRH
12	Kumasi Inner City Roads	MRH
13	PTC Roundabout Interchange Project, Takoradi	MRH
14	Sunyani Inner City Roads	MRH
15	Design, Fabrication and Supply of 89 clear-span two-lane rapid-response bridges	MRH
16	Construction of Drinking Water Facilities in Wenchi	MWHWR
17	Sekondi-Takoradi Water Supply Project	MWHWR
18	Expansion and Rehabilitation of Keta Water Supply Project	MWHWR
19	Rehabilitation and Upgrading of Potable Water System in Yendi	MWHWR
20	Techiman Water Supply Project	MWHWR
21	Sunyani Water Supply Expansion Project	MWHWR
22	Tarkwa Water Supply	MWHWR
23	Modernisation of Komfo Anokye Teaching Hospital Project	MOH
24	Eastern Regional Hospital at Koforidua- Phase 1	МОН
25	Tema and Nkoranza Hospitals and Central Medical Stores	МОН
26	Effia Nkwanta Regional Hospital and Agona Regional Hospital	МОН
27	Bolgatanga Regional Hospital Project	MOH

No.	Project Title	Sector
28	Four District Hospitals and one 40-Bed Polyclinic	МОН
29	Supply and Installation of Medical Equipment Project	MOH
30	Establishment of the USED project-Bunso	MOED
31	Establishment of 9 State of the Art TVET	MOED
32	Integrated E-Learning Laboratories in SHS	MOED
33	Establishment of the USED project-Somenya	MOED
34	Polytechnics, Technical and Vocational Training Centres Upgrading Project of Ghana	MOED
35	Expansion and Development of Existing Senior High School Project	MOED
36	Renewable Energy Programme: Pilot Photovoltaic System	MOEN
37	Renewable Energy and Energy Efficiency Programme	MOEN
38	Northern Ghana Rural Electricity Infrastructure and Access Project	MOEN
39	Accra-Kumasi Transmission Line Project	MOEN
40	Government Goes Solar	MOEN
41	New Performance Oriented Public Financial Management- Ghana Audit Service	MOF
42	New Performance Oriented Public Financial Management- Ghana Revenue Authority	MOF
43	Ghana Integrated Financial Management Information System (GIFMIS) ICT Upgrade Project	MOF
44	Green Credit Line	MOF
45	Third Outgrower and Value Chain Fund (OVCF III)	MOFA
46	Strengthening of Agricultural and Mechanization Services Centres (AMSECs) in Ghana	MOFA
47	Kumasi Airport Redevelopment-Phase 3	MOT
48	Improvement of Volta Lake Transport System Project	MOT
49	Design and Construction of 84km Railway Line between Tema and Akosombo	МОТ
50	Construction of sections of the Western Railway	MOT
51	Construction of the Takoradi Market	MLGCRA
52	Kumasi Central Market (Tranche 2 of Phase 2)	MLGCRA
53	Supply of Armoured Vehicles for the Ministry of Defence	MOD
54	Ghana Rural Telephony and Digital Inclusion Project	MOC
55	Integrated National Security Communication Enhancement Network - Phase 2	MOI

Source: MoF

#### **Energy Sector Fiscal Risks**

- 93. Mr. Speaker, Ghana's energy sector is plagued with serious challenges which needs to be addressed urgently to ensure reliable, affordable, efficient and sustainable energy supply for the reset agenda.
- 94. Mr. Speaker, the increasing energy sector financing shortfalls in recent times is posing significant fiscal risks to the country's finances. The increasing shortfall is due mainly to (i) large collection inefficiencies, (ii) high distribution (system) losses, (iii) high generation cost due to lack of competition and limited renewable capacity in the generation mix, (iv) non-cost reflective tariffs, (v) non-adherence to the guidelines of the Cash Waterfall Mechanism (CWM), (vi) large energy sector SOE inefficiencies, and (vii) provision of subsidies to some private sector operatives.
- 95. Mr. Speaker, in 2024, the MoF supported the energy sector with the payments of about US\$1.5 billion, equivalent to GH¢20.8 billion, as shown in Table 14. These resources could have been used for development programmes like roads, schools, and hospitals if the sector inefficiencies were resolved.

Table 17: Energy Sector Shortfall Payments in 2024

i able :	17: Energy Sector Shortfall Payments in 2024	
No	Item	Amount (US\$'million)
1	IPPs Legacy Debt/ Arrears Payment	
1.1	Amandi Energy	72.97
1.2	Cenpower	140.44
1.3	AKSA	51.83
1.4	Cenit	30.00
1.5	Karpower	70.00
1.6	Sunon Asogli	30.00
	Sub-Total	395.25
2	Fuel Suppliers	
2.1	Sankofa gas (LC drawdown repayments & Invoices)	605.36
2.2	West Africa Gas Co. (WAPCO)	10.00
2.3	Stratcon Ltd	54.99
2.4	Tullow Ghana Ltd	50.00
2.5	Chase Petroleum	44.78
2.6	Special Fuel Account (HFO) Stratcon Ltd	10.00
	Sub-Total	775.12
3	SOEs and Others	
3.1	Electricity Company of Ghana	13.50
3.2	Bui Power Authority	216.07
3.3	Africa Energy Investment Corp	20.83
	Sub-Total	250.40
_		
4	Arbitral Award	40.75
4.1	Messrs GPGC	43.75
_	0 17.1	4 444
5	Grand Total	1,464.52

96. Mr. Speaker, a recent exercise conducted by the energy sector financing modelling team under the ESRP shows that the Business as Usual (BAU) energy sector financing shortfall has increased significantly to US\$2.23 billion for 2025, even after the rather large spending in 2024. The shortfall for the period 2023-2026 has been estimated at

- US\$8.94 billion, equivalent to GH¢145.8 billion. This is over 20 times more than the allocation for Goods and Services for all MDAs for 2025.
- 97. Mr. Speaker, in addition to the energy sector shortfall which relates to current invoices, there are large unpaid legacy arrears due the Independent Power Producers (IPPs.). The legacy arrears which stood at US\$1.3 billion at the end of 2022 have been negotiated to be paid over the medium-term.

#### **Cocoa Sector Fiscal Risks**

- 98. Mr. Speaker, the cocoa sector faces declining production and financing challenges in recent times amidst record-high world market prices of cocoa. The financial challenges are characterized by high debt, low output, roll-over contract, and quasi-fiscal expenditures including cocoa roads which account for about 66.8 percent of total Cocobod debt.
- 99. Mr. Speaker, cocoa production has dropped nearly 50% over the past three years. In the 2023/2024 crop season, COCOBOD could not supply about 330 thousand tonnes of cocoa contracts, thereby rolling them over for subsequent supply and payment in the following years.
- 100. Mr. Speaker, existing forward sales contracts locked in lower prices than current market rates. Revenue losses of US\$840 million for both COCOBOD and the Ghanaian farmer.
- 101. Mr. Speaker, the rolled-over contracts resulted in additional losses of US\$495 million. This implies that for every tonne of cocoa delivered this year in fulfilment of the rolled-over contracts, COCOBOD and the Ghanaian farmer would lose US\$4,000 in revenue.
- 102. Mr. Speaker, there are also risks in relation to market price differentials and smuggling. The large gap between market prices and farmer payments encourages smuggling and threatens long-term sustainability of the industry.
- 103. Mr. Speaker, COCOBOD's quasi-fiscal spending, especially on cocoa roads and fertilizer subsidies, possess significant risks to government.
- 104. Mr. Speaker, COCOBOD's outstanding debt amounts to GH¢32.5 billion, of which GH¢9.7 billion is due to be paid at the end of September 2025. Outstanding cocoa road contracts reached GH¢21 billion in 2024, of which only GH¢4.4 billion has been accounted for in COCOBOD financial statements.

#### **Financial Sector Risks**

105. Mr. Speaker, the financial sector still struggles even after spending GH¢30.3 billion in the financial sector clean-up exercise by the end of 2024. This comprised GH¢26.9 billion spending for the banks, Savings & Loans companies, Financial Houses, Micro-Finance Institutions, and Asset Management companies as shown in Table 15. The rest of the cost, GH¢3.3 billion, was spent on GAT, NIB, and CBG. Mr. Speaker, despite this huge financial sector clean-up cost, the impact has been negligible.

Table 18: Financial Sector Clean-Up Costs

No.	Industry	2017	2018	2019	2020	2021	2024	Total		
1	(Financial Sector Resolution in Billions of GH¢)									
1.1	Banks	1,600	9,800	1,490	0	0	0	12,890		
1.2	S&Ls, FHs and MFIs	0	0	1,099	7,800	0	0	8,899		
1.3	AMC's	0	0	0	976	3,480	700	5,156		
1.4	Sub-Total 1	1,600	9,800	2,589	8,776	3,480	700	26,945		
2	(Other Financial Sector Interventions in Billions of GH¢)									
2.1	GAT	0	0	802	0	0	0	802		
2.2	NIB	240	0	500	800	57	500	2,097		
2.3	CBG	0	450	0	0	0	0	450		
2.4	Sub-Total 2	240	450	1,302	800	57	500	3,349		
3	Total Cost	1,840	10,250	3,891	9,576	3,537	1,200	30,294		

- 106. Mr. Speaker, Government, by the end of December 2020, completed the bailout exercise for depositors of banks and specialized deposits-taking institutions which had their licenses revoked. The bailout for investors of the defunct Asset Management Companies (AMCs), however, lingers into 2025.
- 107. Mr. Speaker, following the DDEP in 2022 and its impact on the balance sheet of the financial sector, the Government established the Ghana Financial Stability Fund (GFSF) to help mitigate the impact of the debt operation on the financial sector through the provision of solvency and liquidity support for the sector. The estimated resource envelope for the Fund was about GH¢22.8 billion (US\$1.5 billion) under the IMF-supported Programme.
- 108. At the end of December 2024, an amount of GH¢5.7 billion recapitalization bonds were released to operationalize the solvency window (Fund A2) of the GFSF, targeting mainly state-owned and indigenously owned financial institutions.
- 109. Mr. Speaker, a total of GH¢5.47 billion has so far been approved and disbursed to eleven (11) financial institutions, including four (4) banks, four (4) capital market operators and three (3) insurers. The Fund A2 is governed by a 9-member Investment Committee (IC), chaired by the Ministry of Finance. The Fund A2 is earmarked for impact assessment on beneficiary institutions.
- 110. Mr. Speaker, Fund A1 which is US\$250 million loan facility from the World Bank, is designed to further support the solvency window for all Banks and SDIs. This Fund is yet to receive parliamentary approval.
- 111. Mr. Speaker, the beneficiaries of the GFSF are presented in Tables 16, 17, and 18

Table 19: Beneficiaries of GFSF-Banks (GH¢Mn)

No	Institution	Approved Face Value of Bond	Investm ent Type	Application Date	IC Approval Date
1	Consolidated Bank Ghana	2,500	Equity	2/10/2023	29/11/2023
2	SSNIT/Cal Bank Plc	250	Equity		14/02/2024
3	Agricultural Development Bank Plc	1,300	Equity	19/10/2023	14/02/2024
4	Agricultural Development Bank Plc	560	Equity		
5	Prudential Bank Limited	250	Equity	31/03/2024	23/05/2024
6	Sub-Total	4,860			

Table 20: Beneficiaries of GFSF-Insurance (GH¢Mn)

No.	Institution	Approved Investment Face Value of Type Bond		Application Date	IC Approval Date	
1	SIC Life Insurance Company	250	Equity		23/02/20 24	
2	Vanguard Life Assurance	27.6	Equity	19/02/2024	17/05/2024	
3	Best Assurance	32.9	Equity	19/02/2024	17/05/2024	
4	Best Assurance	13.2	Loan			
6	Sub-Total	323.7				

Table 21: Beneficiaries of GFSF-Collective Investment Scheme (GH¢Mn)

No.	Institution	Approved Face Value of Bond	Investment Type	Application Date	IC Approval Date
1	Fidelity Fixed Income Trust	5.0	Loan	19/12/2023	29/12/2023
2	EDC Ghana Fixed Income Trust	106.4	Loan	19/12/2023	29/12/2023
3	Stanbic Income Fund Trust	11.1	Loan	19/12/2023	29/12/2023
4	Databank Plc	167.5	Loan	19/12/2023	29/12/2023
5	Sub-Total	290.0			

- 112. Mr. Speaker, out of the total amount of GH¢ 8.55 billion earmarked under Fund A1 and Fund A2 of the GFSF to support relevant financial sector institutions, 64% (GH¢ 5.49 billion) has been utilised as at end of Dec 2024 as shown in Table 18. The Fund A1, made up of World Bank support of GH¢2.85 billion is not yet operational. This means that 96.3% of the Fund A2 (GH¢ 5.7 billion) has been utilised.
- 113. Mr. Speaker, of the total committed allocations of GH¢3.8 billion for addressing legacy issues in the financial sector, an amount of GH¢1.4 billion, representing 36.8% has been utilised for NIB recapitalization and Asset Management Companies (AMCs).

Table 22: Update on GFSF Approved Programme Allocations (GH¢Mn)

No.	Approved Programme Allocations	Committed Allocations	Actual Expenditure
Fund A	GFSF (Mitigating the impact of DDEP on the Fina Sector)	ancial	
A1	World Bank Supported Fund A1 Programme*	2,850	0
A2	Fund A2 Programme (Government Recapitalisation Bonds)	5,700	5,490
1	Banking Sector	5,150	4,860
2	Insurance sector	250	320
3 4	Capital market operations Fund A2 Secretariat Operations	300	290 20
•	Sub-Total	8,550	5,490
Fund B	Addressing Legacy Issues in the Financial Sector		
B1	NIB Recapitalisation	2,300	700
B2	Asset Management Companies (Gold Coast Fund Management)	1,500	700
	sub-total	3,800	1,400
	Grand Total	12,350	6,890

114. Mr. Speaker, the National Investment Bank's (NIB) situation is dire, posing significant fiscal risk to the economy as emphasized in the published 4<sup>th</sup> Review document of the IMF-supported Programme. Under the IMF-supported Programme, the NIB is to achieve a positive Capital Adequacy Ratio (CAR) by March 2025 after capital injection and be fully capitalized by December 2025. NIB's capital gap as at Dec 2023 was GH¢2.3 billion of which government's recapitalisation to date is GH¢1.6 billion.

#### **2024 Fiscal Performance**

- 115. Mr. Speaker, I will now update the House on fiscal performance for the 2024 financial year.
- 116. Mr. Speaker, the fiscal performance in 2024 was characterized by robust revenue collection but with significant expenditure overruns. In addition, large arrears/payables were accumulated. In summary, Mr. Speaker, provisional data show that:
  - i. the primary balance (commitment), the key fiscal anchor, under the IMF-Supported Programme, worsened from a deficit of 0.2% of GDP at the end of 2023 to a deficit of 3.9% at the end of 2024, that is 4.4 percentage points worse than the target surplus of 0.5% of GDP as shown in Table 19;
  - ii. on cash basis, the primary balance was a deficit of 1.2% of GDP against a target deficit of 0.6%;
  - iii. the overall fiscal balance (Commitment) for 2024 was a deficit of 7.9% of GDP against a target deficit of 4.2% whilst the Overall Fiscal Balance (cash) was a deficit of 5.2% of GDP against a target of 5.3%; and
  - iv. revenue exceeded the target by 5.3% (GH¢9.4 billion) whilst Expenditures (commitment) surpassed the target by 27.1% (GH¢59.5 billion) largely on the back of arrears build-up and more than anticipated foreign-financed capex spending.

- 117. Mr. Speaker, the fiscal performance for 2024 shows a reversal of the effort made in 2023 as primary balance on commitment basis worsened from a deficit of 0.2% in 2023 to a deficit of 3.9% of GDP in 2024. The same trend was observed for the overall fiscal balance.
- 118. Mr. Speaker, Total Revenue and Grants was GH¢186,593 million, 5.3 percent above the revised target of GH¢177,220 million;
- 119. Total Expenditure (Commitment, including discrepancy) was GH¢279,241 million, 27.1 percent above the revised target of GH¢219,749 million;
- 120. Overall Fiscal Balance (Commitment) was a deficit of GH¢92,647 million (7.9% of GDP) against the target of GH¢42,529 million (4.2% of GDP). The corresponding primary balance was a deficit of GH¢45,855 million (3.9% of GDP) against a surplus target of GH¢5,469 million (0.5% of GDP); and
- 121. On cash basis, the overall Fiscal Balance was a deficit of GH¢61,411 million (5.2% of GDP) against the target of GH¢54,142 million (5.3% of GDP). The corresponding primary balance was a deficit of GH¢14,618 million (1.2% of GDP) against a target deficit of GH¢6,144 million (0.6% of GDP).

Table 23: Summary of 2024 Fiscal Performance

	Indicators (GH¢ million)	202	3	2024						
No.		Prov. Jan-Dec	y/y (%)	Budget	Rev. Budget	Proj.	Prov. Jan-Dec	De (GH¢)	ev (%)	y/y (%)
1	Total Revenue & Grants	136,011	40.7	176,414	177,220	178,681	186,593	9,373	5.3	37.2
	% of GDP	<i>15.3</i>		16.8	17.4	17.0	<i>15.9</i>			
2	Total Exp. (Commitment, Incl Discrepancy) <sup>1</sup>	167,514	-0.8	226,681	219,749	219,070	279,241	59,491	27.1	66.7
	% of GDP	18.9		21.6	21.5	20.8	23.7			
3	Overall Balance (Commitment)	-31,503		-50,267	-42,529	-40,389	-92,647	- 50,118	117.8	194.1
	% of GDP	<i>-3.5</i>		-4.8	-4.2	<i>-3.8</i>	<i>-7.9</i>			
4	Primary Balance (Commitment)	-2,155		5,666	5,469	5,039	-45,855	- 51,324	- 938.4	2,027.6
	% of GDP	<i>-0.2</i>		0.5	0.5	0.5	<i>-3.9</i>			
5	Arrears clearance (net )	3,516	- 130.2	-11,613	-11,613	-11,613	31,237	42,850	- 369.0	788.4
	% of GDP	0.4		-1.1	-1.1	-1.1	2.7			
	o/w Clearance of Arrears & Outstanding Payables	-10,436		-11,613	-11,613	-11,613	<i>-36,279</i>			
	o/w Payables build-up	13,953		0	0	0	67,516			
6	Overall Balance (cash)	-27,987		-61,880	-54,142	-52,002	-61,411	-7,268	13.4	119.4
	% of GDP	<i>-3.2</i>		<i>-5.9</i>	<i>-5.3</i>	<i>-4.9</i>	<i>-5.2</i>			
7	Primary Balance (Cash)	1,361		-5,947	-6,144	-6,574	-14,618	-8,475	137.9	- 1,174.2
	% of GDP	0.2		-0.6	-0.6	-0.6	-1.2			
8	Nominal GDP	887,748		1,050,978	1,020,180	1,053,875	1,176,220			
Mem	o Item									
9	Total Exp. (Cash) <sup>2</sup>	163,998	1.4	238,294	231,362	230,683	248,004	16,642	7.2	51.2
	% of GDP	18.5		22.7	22.7	21.9	21.1			
	o/w Discrepancy	-12,865	239.3	0	0	0	-3,760			

Source: MoF

#### **2024 Revenue Performance**

- 122. Mr. Speaker, Total Revenue and Grants was GH¢186,593 million (15.9% of GDP), 5.3 percent above the revised target of GH¢177,220 million (17.4% of GDP) as shown in Table 20. The performance was driven primarily by the higher-than-programmed Oil and Gas receipts and higher Non-oil Tax revenue outturn which outpaced shortfalls in Non-Tax Revenue, ESLA receipts, and Grants disbursements for the period.
- 123. Non-oil Tax Revenue (Net) amounted to GH¢140,983 million (12.0% of GDP), exceeding the target of GH¢135,925 million (13.3% of GDP) by 3.7 percent and represents an annual growth of 37.4 percent. The higher than programmed outturn is explained by the strong performance in Income and Property Taxes and International Trade Taxes which outweighed the shortfalls in Domestic Goods and Services Taxes for the period. Key revenue handles including Personal Income Tax (PIT), Corporate Taxes, Mineral royalties and Import Duties exceeded their respective target by 4.0 percent, 13.1 percent, 68.4 percent, and 5.3 percent respectively. In contrast, Taxes on Domestic Goods and Services was 9.8 percent below the period target explained by the weak performances in all the sub revenue handles for the period.
- 124. Non-Tax Revenue (non-oil) which comprises MDAs' IGF Retention, IGF Lodgment, Fees & User Charges, and Dividends amounted to GH¢18,071 million (1.5% of GDP), 15.6 percent above the target of GH¢15,638 million (1.5% of GDP), mainly on account of higher MDAs Retention and lodgment.
- 125. Mr. Speaker, Receipts from upstream oil and gas activities amounted to GH¢19,834 million (1.7% of GDP), exceeding the target of GH¢14,978 million (1.5% of GDP) by GH¢4,856 million (32.4%), primarily driven by higher-than-programmed crude oil prices which averaged US\$80.04 per barrel compared to a target of US\$75.44 per barrel and higher volumes.

- 126. Other revenues comprising of SSNIT Contribution to NHIL and proceeds from the Energy Sector Levies (ESL) was GH¢5,989 million (0.5% of GDP), 20.8 percent below the period target of GH¢7,564 million (0.7% of GDP).
- 127. Mr. Speaker, Grants disbursements by development partners amounted to GH¢1,716 million (0.1% of GDP), 44.9 percent below the programmed target of GH¢3,115 million (0.3% of GDP), largely on the back of non-disbursement of project grants by some DPs. The inflows were exclusively from Project Grants.

Table 24: Summary of 2024 Revenue Performance

	Table 24. S			- / Keven	ac i ciio		24			
	Indicators (GH¢	202					)24			
No.	million)	Prov.	y/y	Budget	Rev.	Proj.	Prov.	De		y/y
	-	Jan-Dec	(%)	<b>_</b>	Budget	,.	Jan-Dec	(GH¢)	(%)	(%)
1	Total Revenue & Grants	136,011	40.7	176,414	177,220	178,681	186,593	9,373	5.3	37.2
	% of GDP	<i>15.3</i>		16.8	<i>17.4</i>	17.0	<i>15.9</i>			
2	Domestic Revenue	133,360	39.6	173,299	174,105	175,566	184,878	10,773	6.2	38.6
	% of GDP	<i>15.0</i>		<i>16.5</i>	<i>17.1</i>	<i>16.7</i>	<i>15.7</i>			
3	Non-oil Tax Revenue	102,597	47.4	135,919	135,925	138,585	140,983	5,059	3.7	37.4
	% of GDP	11.6		12.9	13.3	13.2	12.0			
4	Non-Oil Non- Tax Revenue	12,443	47.2	14,838	15,638	15,638	18,071	2,434	15.6	45.2
	% of GDP	1.4		1.4	1.5	1.5	1.5			
5	Oil and Gas Receipt	12,625	4.7	14,978	14,978	14,978	19,834	4,856	32.4	57.1
	% of GDP	1.4		1.4	1.5	1.4	1.7			
6	Other Revenue	5,695	5.0	7,564	7,564	6,364	5,989	-1,575	- 20.8	5.2
	% of GDP	0.6		0.7	0.7	0.6	0.5	0		
7	Grants	2,652	137.1	3,115	3,115	3,115	1,716	-1,399	- 44.9	- 35.3
	% of GDP	0.3		0.3	0.3	0.3	0.1	0		
				Memo	o Item					
	Non-oil									
8	Domestic	<i>120,734</i>		<i>158,321</i>	<i>159,127</i>	<i>160,587</i>	165,044	5,917	3.7	<i>37</i>
	Revenue									
	% of GDP	13.6		15.1	<i>15.6</i>	<i>15.2</i>	14.0	0.1		
9	Non-oil Public Revenue	115,040		150,757	151,562	154,223	159,055	7,492	4.9	38
	% of GDP	13.0		14.3	14.9	14.6	13.5	0.1		
	C M-5	_								

Source: MoF

#### **2024 Expenditure Performance (Commitment basis)**

- 128. Mr. Speaker, Total Expenditure (Commitment, including discrepancy) amounted to GH¢279,241 million (23.7% of GDP), 27.1 percent above the budgetary provision of GH¢219,749 million (21.5% of GDP). The outturn represents a nominal y/y growth of 66.7 percent compared to the outturn of GH¢167,514 million (18.9% of GDP) recorded in same period in 2023. All expenditure lines exceeded their respective targets for the period except for Interest Payment, Goods and Services and Other Expenditure.
- 129. Mr. Speaker, Primary Expenditure (Commitment, including discrepancy) which is Non-Interest Expenditures (Commitment), amounted to GH¢232,488 million (19.8 percent of GDP), 35.3 percent above the target of GH¢171,750 million (16.8 percent of GDP).
- 130. Compensation of Employees amounted to GH¢67,189 million (5.7% of GDP), above the target of GH63,683 million (6.2% of GDP) by 5.5 percent. Wages and Salaries constituted 89.8 percent of the total Compensation and amounted to GH¢60,352 million (5.1% of GDP), 5.9 percent above the target of GH¢57,005 million (5.6% of GDP).
- 131. Mr. Speaker, expenditure on the Use of Goods and Services amounted to GH¢11,509 million (1.0% of GDP) below the programmed level of GH¢12,082 million (1.2% of GDP) by 4.7 percent.
- 132. Mr. Speaker, Grants to Other Government Units accrued a total amount of GH¢46,426 million (3.9% of GDP) in 2024 for transfer to all earmarked funds against the target of GH¢40,920 million (4.0% of GDP). The overage is mainly on account of higher than programmed transfer to GNPC explained by higher oil receipt.
- 133. Mr. Speaker, Interest Payments amounted to GH¢46,792 million (4.0% of GDP), 2.5 percent below the target of GH¢47,999 million (4.7% of GDP). Domestic Interest payments amounted to GH¢40,058 million and constituted 85.6 percent of Total Interest Payments for the period whiles External Interest Payments amounted GH¢6,734 million and constituted the remaining 14.4 percent.
- 134. Other expenditure mainly comprising Energy Sector Levies (ESL) transfers and Energy Sector Payment Shortfalls amounted to GH¢24,939 million (2.1% of GDP), 6.1 percent below the target of GH¢26,557 million (2.6% of GDP).
- 135. Mr. Speaker, Capital Expenditure amounted to GH¢29,389 million (2.5% of GDP), surpassing the target of GH¢28,509 million (2.8% of GDP) by 3.1 percent. Domestically Financed CAPEX amounted to GH¢14,733 million against a target of GH¢18,028 million while Foreign Financed CAPEX constituted 49.9 percent of Total CAPEX, amounting to GH¢14,656 million, against the target of GH¢10,481 million.
- 136. Mr. Speaker, arrears accumulation has been a major challenge to Ghana's fiscal consolidation efforts over the past eight years. Arrears consist of outstanding payments at CAGD (also referred to as outstanding BTAs) and outstanding claims (outstanding IPC/invoice) which are claims held at the various Ministries and requests submitted by line Ministries to the Ministry of Finance as well as amounts due statutory funds.

- 137. Mr. Speaker, as at end-December 2024, total arrears amounted to GH¢67,516 million consisting of outstanding claims of GH¢49,237 million and outstanding BTAs of GH¢18,279 million. The total arrears reported exclude outstanding IPP claims.
- 138. Mr. Speaker, the total outstanding claims of GH¢49,237 million is made up of MDAs' total of GH¢45,057 million, Energy Sector Payment shortfalls of GH¢2.0 billion and Statutory Fund claims of GH¢2.2 billion.
- 139. Mr. Speaker, MDAs' total outstanding claims of GH¢45.1 billion is as a result of a stock-taking exercise of MDAs' end 2024 outstanding liabilities which included both claims which had already been submitted to MoF and those yet to be submitted. Government has programmed to audit these arrears/payables to validate the quantum before payments are made.

Table 25: Summary of 2024 Expenditure Performance

		202	3			2	024			
No.	Indicators (GH¢ million)	Prov.	у/у	Budget	Rev.	Proj.	Prov.	De		у/у
	Total Exp.	Jan-Dec	(%)		Budget		Jan-Dec	(GH¢)	(%)	(%)
1	(Commitment, Incl Discrepancy)1	167,514	-0.8	226,681	219,749	219,070	279,241	59,491	27.1	66.7
	% of GDP	18.9		21.6	21.5	20.8	23.7			
2	Primary Expenditures (Commitment, Incl Discrepancy)1	138,167	12.2	170,748	171,750	173,642	232,448	60,698	35.3	68.2
	% of GDP	<i>15.6</i>		<i>16.2</i>	16.8	16.5	19.8			
3	Compensation of Employees	50,808	28.8	63,683	63,683	63,683	67,189	3,506	5.5	32.2
	% of GDP	<i>5.7</i>		6.1	6.2	6.0	<i>5.7</i>			
	o/w Wages and Salaries	45,354		57,005	57,005	57,005	60,352			
4	Use of Goods and Services	8,446	-32.7	11,065	12,082	11,741	11,509	-573	-4.7	36.3
	% of GDP	1.0		1.1	1.2	1.1	1.0			
5	Grants to Other Gov't Units	31,173	27.0	39,589	40,920	40,920	46,426	5,506	13.5	48.9
	% of GDP	3.5		3.8	4.0	3.9	3.9			
6	Capital Expenditure	21,111	-12.5	28,720	28,509	29,312	29,389	880	3.1	39.2
	% of GDP	2.4		2.7	2.8	2.8	2.5			
	o/w Domestic Financed	9,148		18,239	18,028	16,045	14,733	-3,295	- 18.3	61.1
	o/w Foreign Financed	11,964		10,481	10,481	13,267	14,656	4,175	39.8	22.5
7	Other Expenditure	13,764	-25.9	27,691	26,557	27,986	24,939	-1,618	-6.1	81.2
	% of GDP	1.6		2.6	2.6	2.7	2.1			
8	Other Outstanding Expenditure Claims	0		0	0	0	49,237			
	% of GDP	0.0		0.0	0.0	0.0	4.2			
8	Interest Payment	29,348	-35.8	55,932	47,999	45,428	46,792	-1,207	-2.5	59.4
	% of GDP	3.3		5.3	4.7	4.3	4.0			
	o/w Domestic	27,573	-18.6	36,893	41,533	41,533	40,058	-1,474	-3.5	45.3
Mon	o/w Foreign no Item	1,775	-85.0	19,039	6,466	3,895	6,734	268	4.1	279.4
8	Total Exp. (Cash)	163,998	1.4	238,294	231,362	230,683	248,004	16,642	7.2	51.2
	% of GDP	0.4	4.7	-1.1	-1.1	-1.1	2.7	20,012	- 14	7 - 1 -
	o/w Arrears clearance (net change)	3,516	- 130.2	-11,613	-11,613	-11,613	31,237	42,850	-	-
	o/w Discrepancy	-12,865	239.3	0	0	0	-3,760	-3,760		
	O/W Discrepancy	-12,003	239.3	U	υ	Ü	-3,700	-5,700		

Source: MoF

#### **2024 Budget Balances & Financing Operations**

- 140. Mr. Speaker, Government's fiscal operations for 2024 resulted in an overall cash deficit of GH¢61,411 million (5.2% of GDP), against the target of GH¢54,142 million (5.3% of GDP). The cash deficit was financed from both domestic and external sources. The corresponding Primary Balance (on cash basis) was a deficit of GH¢14,618 million (1.2% of GDP), against the target deficit of GH¢6,144 million (0.6% of GDP).
- 141. Net domestic financing amounted to GH¢41,537 million (3.5% of GDP), against the target of GH¢40,195 million (3.9% of GDP) and accounted for 67.6 percent of total financing. Of the total NDF, the Non-Bank sector financed GH¢48,194 million while financing from commercial banks was GH¢1,063 million. Bank of Ghana financing was a net buildup of GH¢7,720 million.
- 142. Mr. Speaker, Foreign Financing (Net) amounted to GH¢21,817 million (1.9% of GDP), against the target of GH¢15,222 million (1.5% of GDP), explained mainly by higher disbursements of project and programme loans. Project loan disbursements amounted to GH¢12,940 million (1.1% of GDP), against the target of GH¢8,092 million (0.8% of GDP). Programme loan disbursements amounted to GH¢17,054 million (1.4% of GDP), against the target of GH¢13,130 million (1.3% of GDP).

Table 26: Summary of 2024 Financing Operations

	Tudiontovo	202	3			20	024			
No.	Indicators (GH¢ million)	Prov. Jan-Dec	y/y (%)	Budget	Rev. Budget	Proj.	Prov. Jan-Dec	De (GH¢)	ev (%)	y/y (%)
1	<b>Total Financing</b>	27,987	-57.0	61,880	54,142	52,002	61,411	7,268	13.4	119.4
	% of GDP	<i>3.2</i>		<i>5.9</i>	<i>5.3</i>	4.9	<i>5.2</i>			
2	Foreign Financing	11,219	16.9	464	15,222	18,008	21,817	6,595	43.3	94.5
	% of GDP	1.3		0.0	1.5	1.7	1.9			
3	Borrowing	<i>15,484</i>		21,222	21,222	24,008	29,994	8,772	41.3	93.7
4	o/w Project Loans	9,312		8,092	8,092	10,878	12,940	4,848	59.9	39.0
5	o/w Programme Loans	6,172		13,130	13,130	13,130	17,054	3,924	29.9	176.3
6	Amortisation (due)	-4,265		-20,759	-6,000	-6,000	-8,177	<i>-2,177</i>	36.3	91.7
7	Domestic Financing	16,767	-69.8	61,416	38,920	33,994	39,594	673	1.7	136.1
	% of GDP	1.9		<i>5.8</i>	3.8	<i>3.2</i>	3.4			
8	o/w Domestic (net)	16,532		62,691	40,195	35,268	41,537	1,342	3.3	151.3
9	o/w Ghana Petroleum Funds	-964		-1,033	-1,033	-1,033	-1,806	-772	74.8	87.2
10	o/w Sinking Fund	1,200		-241	-241	-241	<i>-138</i>	104	-42.9	
11	Primary Balance	1,361	- 107.0	-5,947	-6,144	-6,574	-14,618	- 8,475	137.9	- 1,174.2
	% of GDP	0.2		-0.6	-0.6	-0.6	-1.2			
12	Nominal GDP	887,748		1,050,978	1,020,180	1,053,875	1,176,220			

Source: MoF

#### **Public Debt Developments in 2024**

#### **Public Debt Stock**

- 143. Mr. Speaker, as at end December 2024, provisional data indicate that gross central government and guaranteed debt was GH¢726.7 billion (US\$49.4 billion) from GH¢610 billion (US\$52.4 billion) in 2023. This represents 61.8 percent of GDP in 2024 compared to 68.7 percent of GDP in 2023. This reduction in debt-to-GDP ratio and the dollar component of our debt stock is as a result of the outcome of the Eurobond debt restructuring.
- 144. Mr. Speaker, the total public debt stock comprises external debt of GH¢416.8 billion (US\$28.3 billion) and domestic debt of GH¢309.8 billion (US\$21.1 billion). The external debt accounts for 57.4 percent of the total public debt stock, while domestic debt accounts for 42.6 percent. In terms of GDP, the external and the domestic debts account for 35.4 percent and 26.3 percent, respectively, as shown in Figure 3.

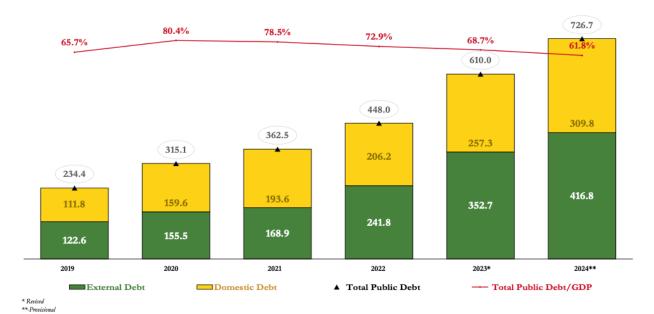


Figure 3: Public Debt Trends in Nominal (GH¢ billion) & Percentages (2019-2024)

Source: MoF

#### **ESLA Bond Programme**

- 145. Mr. Speaker, as part of the Government's plan to refinance Energy Sector Legacy Debt, E.S.L.A. PLC was incorporated in September 2017 as an independent special purpose vehicle to issue debt securities and, among other things, refinance Energy Sector Debt. Following the completion of the DDEP in 2023, the debt of E.S.L.A. PLC is now reported as part of central government debt.
- 146. Mr. Speaker, the value of outstanding ESLA bonds as at end December 2022 was GH¢8.4 billion. In 2023, a principal repayment of GH¢187.9 million was made and an amount of GH¢7.1 billion exchanged, leaving a total holdout bond of GH¢1.1 billion.
- 147. Mr. Speaker, in 2024, following a series of corporate actions, the E.S.L.A. PLC programme was wound down with an outstanding balance of zero.

#### **Daakye Trust Programme**

- 148. Mr. Speaker, Daakye Trust PLC was established by GETFund in May 2020 as a Special Purpose Vehicle (SPV), to issue debt securities to settle GETFund's Creditor and Contractor Debt. The debt issuance was backed by a 2.5 percent GETFund Levy which was capped in accordance with the Earmarked Funds Capping and Realignment Act, 2017 (Act 947).
- 149. Mr. Speaker, in 2023, outstanding Daakye bonds of GH¢2.5 billion were exchanged for government bonds as part of the DDEP. Following the completion of the DDEP in 2023, the debt of Daakye Trust PLC is now reported as part of central government debt. From this year, GETFund receivables are now free from collateralisation.

#### **Ghana Fixed Income Market Developments**

- 150. Mr. Speaker, the Ghana Fixed Income Market (GFIM) traded volumes increased by 76.8 percent to GH¢174.0 billion in 2024. The short-term government instruments dominated trading, accounting for GH¢120.4 billion (69.2 percent of total trades). Long-term government securities contributed GH¢50.0 billion (28.8 percent), while corporate bonds made up 2.0 percent of the total trades. The government's continued dependence on short-term instruments for financing was the primary factor driving this surge, with treasury bills leading secondary market activity.
- 151. Mr. Speaker, market liquidity rose sharply from 68.1 percent to 108.3 percent, spurred by an increase in yields. Additionally, liquidity in government notes and bonds improved from 14.3 percent to 22.2 percent, indicating a growing investor confidence.

#### **Key Market Developments in 2024**

- 152. Mr. Speaker, in May 2024, the Ghana Fixed-Income Market launched the Commercial Paper Issuance & Admission Rules to deepen the domestic debt market. This initiative gave corporate issuers the opportunity to raise short-term debt securities at competitive market rates, while providing investors avenue to diversify their portfolios.
- 153. Mr. Speaker, in July 2024, the Securities and Exchange Commission (SEC), in partnership with various stakeholders, launched the Green Bond Guidelines, following the GFIM's introduction of Green and Sustainable Bonds rules in 2022. These guidelines aim to foster integrity in the green bond market, promote transparency, and ensure adequate reporting. The initiative will support the sustainable infrastructure development of the country, including renewable energy projects.
- 154. Mr. Speaker, in August 2024, the International Capital Markets Association (ICMA) published a Global Master Repurchase Agreement (GMRA) legal opinion for Ghana, upon the request by the Bank of Ghana and GFIM. This document addressed the enforceability of GMRA's netting provisions and its validity under Ghanaian law, which enhances market transparency and regulatory robustness.

#### **Developments in Sovereign Credit Ratings for 2024**

- 155. Mr. Speaker, globally, sovereigns witnessed mixed credit rating outcomes across regions on the back of divergent macroeconomic and monetary policy trends. Many sovereigns in Africa, however, witnessed upgrades in their credit ratings on the back of growing optimism about the region's economic prospects. The positive ratings were experienced in countries that saw economic rebound driven by surges in commodity prices and economic reforms. The confidence of credit rating agencies (CRAs) in the ability of African Sovereigns to meet fiscal financing needs and build sufficient reserves also impacted positively.
- 156. Mr. Speaker, Ghana's credit rating story is not different from the rest of Africa. Despite the upgrade in the ratings for local currency issuances, the ongoing external debt restructuring has restricted foreign currency issuance ratings at default.
- 157. Mr. Speaker, S&P Global Ratings on 14<sup>th</sup> October 2024 affirmed Ghana's Local Currency Issuer Rating at 'CCC+' with stable outlook and the Foreign Currency Issuer Rating at

Selective Default 'SD'. However, following the completion of the Eurobonds exchange, S&P assigned a 'CCC+' rating to the newly issued Eurobond notes. We anticipate a positive review of the foreign currency rating by S&P, on completion of the external commercial debt restructuring.

- 158. Mr. Speaker, on 11<sup>th</sup> October 2024, Moody's Investors Service upgraded both Ghana's long-term issuer rating (foreign) and long-term issuer rating (local) to 'Caa2' from 'Ca' and 'Caa3', respectively, with 'Positive' outlook. These upgrades recognized Ghana's extensive debt restructuring and fiscal consolidation efforts, which alleviated financial pressures.
- 159. Mr. Speaker, similarly, on 10<sup>th</sup> October 2024, Fitch Ratings upgraded the Long-Term Local-Currency Issuer Default Rating (IDR) to 'CCC+' from 'CCC', while the Long-Term Foreign-Currency IDR remained at 'RD'.

Figure 4: Evolution of Ghana's Long-Term Local Currency Rating by Fitch, S&P, & Moody's (2003-2024)

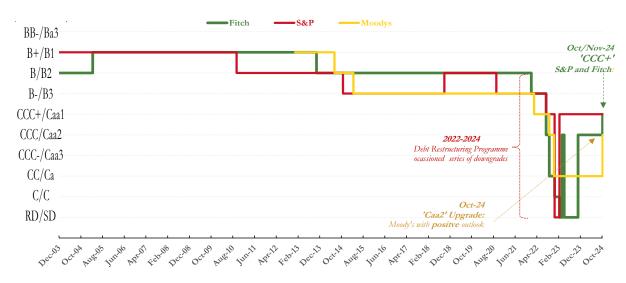
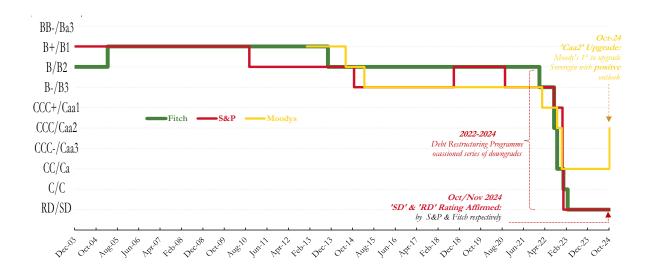


Figure 5: Evolution of Ghana's Long-Term Foreign Currency Rating by Fitch, S&P, & Moody's (2003-2024)



#### **Equities Market Performance**

- 160. Mr. Speaker, the Ghana Stock Exchange's Composite Index (GSE-CI), delivered an impressive return of 56.2 percent in 2024 (see Figure 6, yearly return 2011 to 2024), making it the best-performing exchange in Africa. This remarkable performance marks the third positive return for the market since 2018, resulting in an average return of 12.7 percent over the seven-year period. Further, the market capitalization surpassed GH¢100.0 billion, for the first time in its history, ending the year with a reported market value of GH¢111.4 billion.
- 161. Mr. Speaker, several companies listed on the exchange in 2024. Approximately GH¢1.6 billion in additional capital was raised by two listed banks (ADB and CAL Bank) and a new listing from a mining company (Atlantic Lithium).
- 162. Mr. Speaker, domestic investor participation including pension funds, saw a decline from 48.3 percent in 2023 to 44.1 percent in 2024. In nominal terms, domestic participation rose from GH¢789.9 million to GH¢1.9 billion reflecting a growth of 140.4 percent.
- 163. Mr. Speaker, in 2024, the GSE renewed its ISO certification for Business Continuity and Information Security. This certification demonstrates the GSE's commitment to maintaining high industry standards and facilitates its transition from a frontier to an emerging market, which is consistent with its objective of becoming a globally recognized securities market.
- 164. Mr. Speaker, the GSE also launched its new Over-the-Counter Market (GSE OTC) for listing and trading securities issued by public companies not listed on any of the Exchange's markets. This new platform offers the benefit of trading a variety of financial instruments, such as ordinary shares, preference shares, derivatives, depositary receipts, and securities issued by collective investment schemes such as unit trusts, mutual funds, hedge funds, and Real Estate Investment Trusts (REITs). The objective of this initiative is to expand the pool of investment opportunities available in the capital market.

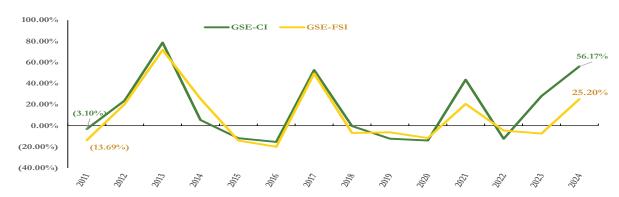


Figure 6: Yearly Return of the GSE Composite Index Vs the GSE Financial Stock Index (2011 to 2024)

### Ghana's Debt Restructuring Update

#### **Background**

- 165. Mr. Speaker, you may recall that the government commenced the debt restructuring programme in 2022 to restore debt sustainability and economic stability. The domestic debt exchange was completed in 2023. The government further reached an agreement with the Official Creditor Committee (OCC) and completed the Eurobond restructuring in 2024.
- 166. Mr. Speaker, as of now, the restructuring process is approximately 93 percent completed, which includes the exchange of US\$20.3 billion domestic notes and bonds, US\$13.1 billion outstanding Eurobonds, and US\$5.1 billion in official bilateral debt. The remaining 7 percent relates to debt of US\$2.7 billion owed to commercial creditors.

#### **Eurobond Exchange Programme**

- 167. Mr. Speaker, Ghana reached an Agreement-in-Principle (AIP) with the ad hoc committees of the Eurobond holders' groups on 24th June 2024. This followed months of negotiations between Ghana and the bondholders. On 8th July 2024, the OCC assessed the AIP with the bondholders as consistent with the Comparability of Treatment principle. This is in accordance with the MoU, which requires the OCC to evaluate all AIP reached by other creditor groups.
- 168. Mr. Speaker, the Eurobond Exchange Offer and Consent Solicitation was launched on 5th September 2024 to exchange US\$13.1 billion of outstanding Eurobonds for new notes. The exchange resulted in a 37 percent nominal reduction in the value of the outstanding Eurobonds (equiv. of US\$5 billion), debt service relief of circa US\$4.3 billion within the IMF programme period (2023-2026) and coupon reduction averaging 4 percent from 8 percent prior to the exchange.
- 169. Mr. Speaker, in October 2024, first instalment payment of US\$501 million was made under the new Eurobond notes. In January 2025, government made the second instalment payment of US\$349.52 million.

#### **Bilateral Debt Restructuring**

- 170. Mr. Speaker, on 28<sup>th</sup> January 2025, Ghana signed an MoU with the OCC to restructure official bilateral debt, totaling US\$5.1 billion. The MoU formalises the AIP reached on 12<sup>th</sup> January 2024. The AIP outlines the key parameters for the debt restructuring, including a cut-off date of 31<sup>st</sup> December 2022, and a limit on disbursements during the IMF programme period (2023-2026). The agreement includes an extension of debt service repayments and provides approximately US\$2.8 billion in debt service relief.
- 171. Mr. Speaker, the significance of signing this MoU cannot be overstated, as it sets the stage for negotiations to begin with each OCC member country regarding implementation of the MoU. We have initiated data reconciliation and validation exercises with several OCC members as we prepare to sign the bilateral agreements.
- 172. Mr. Speaker, we have set an ambitious goal of finalizing the bilateral agreements by June 2025. We look forward to the support of this august House in achieving this objective within the established timeframe.

#### **Other Commercial Debt Restructuring**

- 173. Mr. Speaker, the final category of the debt to be restructured is the commercial debt of approximately US\$2.7 billion owed to Chinese commercial lenders, plurilateral institutions, and private banks. Ghana has initiated direct engagements with these creditors and is currently reconciling and validating data with the key lenders.
- 174. Mr. Speaker, we have also begun discussions on draft Non-Disclosure Agreements to be signed with the lenders. Following this, a financial proposal for the restructuring will be presented to the lenders. We expect to reach an agreement with the commercial creditors soon.

#### **Domestic Debt Market Performance**

- 175. Mr. Speaker, Ghana's Domestic Debt Exchange Programme (DDEP), initiated in December 2022, has significantly impacted the country's fiscal and economic landscape. The DDEP adversely affected the government's access to the bond market leading to reliance on T-bills issuances to finance the Budget.
- 176. Mr. Speaker, government relied mainly on the issuance of short-term securities to finance the budget, with net proceeds of GH¢45.4 billion (Prosper to confirm with the NDF), from gross issuance of GH¢243.0 billion, against maturity of GH¢197.6 billion.
- 177. Mr. Speaker, in 2024, the government honoured DDEP bond coupon payments totaling GH¢19.0 billion (cash payments of GH¢12.1 billion and payment-in-kind of GH¢6.9 billion) to bondholders. Again, in February 2025, government successfully honoured the fourth coupon of GH¢9.5 billion (including PIK payments of GH¢3.5 billion).
- 178. Mr. Speaker, timely payment of DDEP bond coupons and the government's proactive engagement with market participants will facilitate effective communication with bondholders and improve transparency, thereby restoring investor confidence and market stability.

#### 2024 Yield Curve

179. Mr. Speaker, as of end December 2024, interest rates on the 91-day, 182-day, and 364-day treasury bills were 28.04 percent, 28.68 percent, and 30.07 percent, respectively, compared to the same period in 2023, when the interest rates were 29.36 percent, 31.95 percent, and 32.49 percent. The decline in interest rates were primarily due to gradual improvement in investor confidence. See Figure 7 and Figure 8

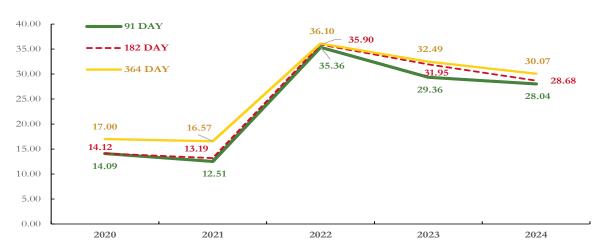
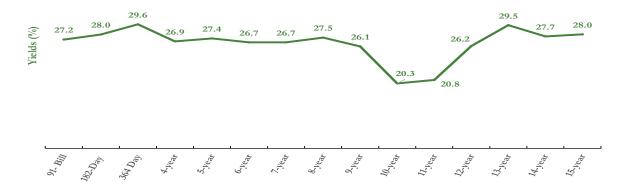


Figure 7: Movement in Rates 2020-2024





#### The 2024 Debt Sustainability Analysis

- 180. Mr. Speaker, government updated the 2024 Debt Sustainability Analysis (DSA) in line with the revised medium-term fiscal framework of the 2025 medium term budget framework and the third IMF Review macro-framework.
- 181. Mr. Speaker, the DSA assessed Ghana's public debt distress in light of the macro-fiscal developments and agreements with the OCC and Eurobond holders. In evaluating the solvency and liquidity status of the public debt portfolio, the DSA considered current and future debt service obligations on Ghana's debt dynamics over the medium to long-term.

182. Mr. Speaker, the DSA assessment classified Ghana's external and public debt risk rating at 'high risk' of debt distress. The Present Value (PV) of the total debt-to-GDP ratio and the external debt service-to-revenue ratio remain elevated above DSA thresholds in the near-term but expected to be within the landing zone by 2028.

#### The 2024 Medium Term Debt Strategy

- 183. Mr. Speaker, government's Medium-Term Debt Management Strategy (MTDS) for the period 2024-2027 was developed in fulfilment of section 59 of the PFM Act.
- 184. Mr. Speaker, the MTDS for 2024 focused on the appropriate financing mix to mitigate costs and risks in the debt portfolio and sought to continue government's debt operations programme to promote debt sustainability while meeting financing needs.
- 185. Mr. Speaker, the strategy proposed issuances of treasury bills and re-opening of bonds on the domestic market to finance the 2024 Budget. It also proposed building cash buffers for debt and cash management purposes from domestic sources. The strategy further proposed external financing under the IMF-ECF programme and the World Bank DPO to support the 2024 Budget implementation.
- 186. Mr. Speaker, in line with the strategy, government raised a total of GH¢41.5 billion (net issuance in government securities), 3.2 percent more than the revised net domestic financing target of GH¢40.2 billion. The additional borrowing was used to build buffers for debt operations. Government also received US\$960.0 million from the IMF and US\$300.0 million from the World Bank to support the implementation of the 2024 Budget.
- 187. Mr. Speaker, as part of efforts to bring the debt levels to a sustainable path, debt limit of US\$231.5 million in present value terms was placed on non-concessional external borrowing. At end-December 2024, total new non-concessional debt of US\$35.2 million in present value terms was contracted.
- 188. Mr. Speaker, market conditions in 2024 adversely affected the cost and risk indicators of the public debt portfolio, particularly refinancing and interest rates risks of domestic debt. The weighted average interest rate for domestic debt increased from 13.7 percent (2023) to 16.2 percent (2024). The domestic debt portfolio showed Average Time to Maturity (ATM) of 4.8 years (2024) from 6.1 years (2023), under the refinancing risk. In terms of maturity profile, 38.0 percent of domestic debt will be maturing in 2025, which is explained by the high proportion of T-Bills issued during the year. This resulted in higher domestic short-term financing and posed a high refinancing risk on the debt portfolio.
- 189. Mr. Speaker, following the restructuring of the Eurobonds, the weighted average interest rate reduced to 3.4 percent in 2024 from 5.3 percent in 2023. Also, about 85.4 percent of the debt portfolio is at a fixed interest rate compared to 92.1 percent in 2023.

## Petroleum Production, Receipts and Utilisation In 2024 Petroleum Production

190. Mr. Speaker, total crude oil production for Ghana and its partners in 2024 was 48.24 million barrels. Of the 48.24 million barrels, Greater Jubilee's output was 31.85 million barrels, Tweneboa Enyenra-Ntomme (TEN) was 6.78 million barrels, and Sankofa-Gye Nyame (SGN) was 9.61 million barrels, representing 66.02 percent, 14.06 percent, and 19.91 percent of the total output respectively. The monthly production of crude oil is presented in Table 27.

Table 27: Total Crude Oil Production in Barrels

No.	Month	Jubilee field	TEN field	SGN field	Total
1	Jan-24	2,771,107	560,152	884,837	4,216,096
2	Feb-24	2,629,031	530,542	798,463	3,958,036
3	Mar-24	3,056,353	600,859	862,499	4,519,711
4	Apr-24	2,679,895	594,128	832,218	4,106,241
5	May-24	2,698,329	593,453	829,714	4,121,496
6	Jun-24	2,570,305	571,311	794,281	3,935,897
7	Jul-24	2,806,558	579,331	834,300	4,220,189
8	Aug-24	2,717,975	576,507	772,734	4,067,216
9	Sep-24	2,538,346	542,908	614,561	3,695,815
10	Oct-24	2,562,588	568,224	792,191	3,923,003
11	Nov-24	2,404,088	523,165	776,034	3,703,287
12	Dec-24	2,414,471	543,860	814,712	3,773,043
13	Total	31,849,046	6,784,440	9,606,544	48,240,030

Source: MoF

- 191. Mr. Speaker, the 2024 crude oil production of 48.24 million is 0.02 percent lower than the 2023 levels of 48.25 million barrels and 5.9 percent lower than the 2024 benchmark crude oil of 51.25 million barrels.
- 192. The marginal reduction in crude oil output is generally due to increasing gas to oil ratio, high water production in the Jubilee and TEN fields, as well as scale formation in several wells in the Sankofa field.
- 193. Out of the total crude oil production of 48.24 million, Ghana National Petroleum Corporation (GNPC), on behalf of the State, lifted 8.55 million barrels. The liftings by GNPC included 5.72 million barrels from the Jubilee, 0.99 million barrels from TEN, and 1.83 million barrels from Sankofa Gye Nyame (SGN).
- 194. Mr. Speaker, a total of 280,441 MMScf of gas was produced in 2024 from the three producing fields, namely, Sankofa Gye-Nyame, Jubilee and TEN field. Of the total gas produced, 115,455 MMScf was delivered for power generation and nonpower gas users. Of the 115,455 MMScf, 81,795 MMScf of gas was transported from the SGN Field to power producers via the Onshore Receiving Facility (ORF) for power generation. Similarly, 32,798 MMScf was transported from the Greater Jubilee field whiles 862 MMScf was transported from the TEN Field.

#### **Petroleum Receipts for Jan-Dec 2024**

195. Mr. Speaker, receipts from crude oil liftings only for the period January to December 2024 amounted to US\$843.52 million (GH¢12.4 billion), comprising the 75th – 80th Jubilee liftings, the 23rd & 24th TEN liftings, and the 14th and 16th liftings from the Sankofa Gye-Nyame field, as shown in Table 28.

Table 28: Crude Oil Receipts from liftings only in 2024

NO.	ITEM	UNIT	JUBILEE	TEN	SANKOFA	TOTAL
1	No. of liftings		6	2	3	11
2	Volume of lift	barrels	5,720,037	1,989,176	2,831,224	10,540,437
3	Average Selling Price	US\$	83.04	75.62	77.02	80.05
4	Pricing Option Fees	US\$	0.08	-	-	-
5a	Value of Lift	US\$	475,448,447	150,425,176	217,648,905	843,522,529
5b	value of Lift	GH¢	6,989,329,902	2,211,325,306	3,199,547,726	12,400,202,934

Source MoF

196. Mr. Speaker, total petroleum receipts from all sources (i.e., proceeds from crude oil liftings and other petroleum receipts) into the Petroleum Holding Fund (PHF) for January to December 2024 amounted to US\$1.4 billion (GH¢20.0 billion), as shown in Table 26.

Table 29: Crude Oil Receipts from all Sources in 2024

No.	Item	Unit	JUBILEE	TEN	SGN	OTHER RECEIPTS	Total
1	Royalties	US\$Mn	132.37	39.07	68.54	0	239.98
2	Carried and Participating Interest	US\$Mn	343.08	111.35	149.11	0	603.54
3	Corporate Income Tax	US\$Mn	0	0	0	502.87	502.87
4	Surface Rentals	US\$Mn	0	0	0	0.51	0.51
5	PHF Income	US\$Mn	0	0	0	10.82	10.82
6	Interest on late payment	US\$Mn	0	0	0	0.07	0.07
7a	Total Petroleum Receipts	US\$Mn	475.45	150.43	217.65	514.27	1,357.79
7b	Total redoledili Receipts	GH¢Mn	6,989.33	2,211.33	3,199.55	7,560.05	19,960.25

Source MoF

197. Mr. Speaker, the 2024 petroleum receipts from all sources, amounting to US\$1.4 billion, is 27.81 percent higher than the 2023 actual receipts of US\$1.1 billion, and 26.62 percent higher than the 2024 projected receipts. The increase in the receipts was mainly on account of higher number of liftings received (11 liftings) in 2024 compared to 9 liftings for the same period in 2023, and an increase in Corporate Income Tax (CIT). The details of the analysis are shown in Table 26.

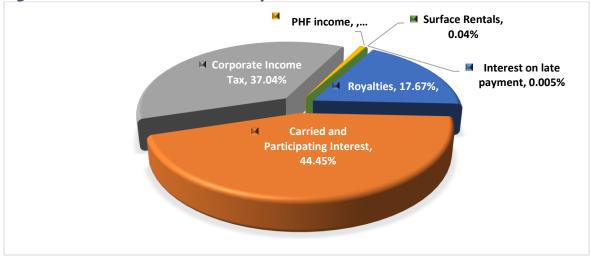
Table 30: Analysis of Petroleum Receipts in 2024 (US\$Mn)

No.	Item	Unit	2020	2021	2022	2023	2024	Deviation (2024 vrs 2023)
1	Royalties	US\$Mn	195.36	185.68	302.95	219.61	239.98	20.38
1.1	Jubilee	US\$Mn	51.43	86.55	157.97	132.30	132.37	0.07
1.2	TEN	US\$Mn	48.09	33.43	47.37	18.97	39.07	20.10
1.3	SGN	US\$Mn	95.83	65.70	97.61	68.33	68.54	0.21
2	Carried and Participating Interest	US\$Mn	300.93	392.93	733.85	470.67	603.54	132.86
2.1	Jubilee	US\$Mn	133.30	224.31	409.42	342.90	343.08	0.18
2.2	TEN	US\$Mn	137.07	95.29	135.00	54.07	111.35	57.28
2.3	SGN	US\$Mn	30.56	73.33	189.42	73.70	149.11	75.41
3	Surface Rentals	US\$Mn	0.93	0.83	0.69	0.77	0.51	(0.26)
4	Corporate Income Tax	US\$Mn	181.32	203.85	388.89	365.20	502.87	137.68
5	PHF income	US\$Mn	0.34	0.03	2.38	6.07	10.82	4.75
6	Interest on Late Payment	US\$Mn	0.18	-	-	-	0.07	0.07
7a	Total Petroleum Receipts	US\$Mn	679.05	783.33	1,428.76	1,062.32	1,357.79	295.47
7b	rotat i etroteum neceipts	GH¢Mn	2,151.58	4,594.44	13,656.80	12,370.01	19,960.25	7,590.24

Source: MoF & BoG

198. An analysis of petroleum receipts revealed that Carried and Participating Interest (CAPI) contributed the highest (44.5%) to total petroleum receipts for the period, followed by Corporate Income Tax (37%) and Royalties (17.7%), as shown in Figure 8. Surface Rental, PHF income and Interest on late payment contributed 0.8 percent to petroleum receipts for the period under review.

Figure 9: Share of Petroleum Receipts from all Sources in 2024



Source: MoF & BoG

#### **Petroleum Revenue Distribution in 2024**

199. Mr. Speaker, Section 4 of the Petroleum Revenue Management (Amendment) Act, 2015 (Act 893) requires that not more than 70 percent of the Benchmark Revenue shall be paid into the Annual Budget Funding Amount (ABFA) and not less than 30 percent shall be paid into the Ghana Petroleum Funds (GPFs). Of the amount transferred into the GPFs, the Ghana Heritage Fund (GHF) shall receive not less than 30 percent, with the rest transferred into the Ghana Stabilisation Fund (GSF). The 2024 petroleum receipts were, thus, distributed based on the provisions of the PRMA as indicated.

- 200. Mr. Speaker, the total petroleum receipts distributed was US\$1.4 billion from the 2024 total receipts of US\$1.4 billion and US\$0.29 million from undistributed petroleum receipts from 2023.
- 201. Of the amount of US\$1.4 billion distributed, the National Oil Company (GNPC) received a total of US\$280.59 million, made up of Equity Financing Cost of US\$138.41 million and GNPC's share of the net Carried and Participating Interest (CAPI) of US\$142.89 million as shown in Table 28.
- 202. The ABFA received a total of US\$493.25 million to support the Budget, while the GPFs received US\$584.25 million, in accordance with the PRMA, with the GSF receiving US\$408.97 million and the GHF US\$175.27 million.
- 203. Of the ABFA receipt of US\$493.25 million, US\$24.66 million was transferred to the District Assemblies Common Fund (DACF), US\$69.06 million to the Ghana Infrastructure Investment Fund (GIIF) for Agenda 111 projects and US\$98.50 million to ABFA-Financed Accra Tema Motorway project. The Net ABFA after these transfers came to US\$301.03 million.

Table 31: Distribution of Petroleum Receipts in 2024

No.	Item	Unit	Jubilee	TEN	SGN	Total
1	Transfer to GNPC	US\$Mn	154.99	71.59	54.02	280.59
1.1	o/w Equity Financing cost	US\$Mn	80.61	17.04	40.75	138.41
	o/w Net Carried and Participating					
1.2	Interest	US\$Mn	74.38	54.54	13.27	142.19
	GoG Net Receipts for Distribution to					
2	ABFA and GPFs	US\$Mn	548.66	47.17	180.63	776.46
2.1	o/w Gross ABFA	US\$Mn	84.14	23.50	84.58	192.22
	o/w GIIF ABFA Capex (Agenda					
2.1.1	111)	US\$Mn	29.95	7.73	31.38	69.06
	o/w ABFA-Financed Accra Tema					
2.1.2	Motorway project	US\$Mn	43.50	13.00	42.00	98.50
2.1.3	o/w DACF	US\$Mn	10.69	2.76	11.21	24.66
2.1.4	o/w Net ABFA	US\$Mn	129.76	31.75	139.53	301.03
2.2	o/w GPFs	US\$Mn	464.52	23.68	96.05	584.25
2.2.1	o/w GSF	US\$Mn	325.17	16.57	67.23	408.97
2.2.2	o/w GHF	US\$Mn	139.36	7.10	28.81	175.27
3	Total Payments	US\$Mn	703.65	118.76	234.65	1,057.06
	10tal Layments	GH¢Mn	10,344.01	1,745.78	3,449.46	15,539.25

Source: MoF & BoG

#### **ABFA Allocation and Utilisation**

204. The ABFA allocations for 2024 were made in line with Section 21(4) of the PRMA, which requires that at least 70 percent of ABFA is used to fund public investment expenditures. Consequently, of the total allocation of GH¢8.0 billion, GH¢5.7 billion was earmarked for Public Investment Expenditure (Capex) and GH¢2.4 billion for Goods and Services, equivalent to 70 percent and 30 percent respectively.

- 205. Out of the total programmed allocation of GH¢8.0 billion, actual ABFA inflows amounted to GH¢7.0 billion, added to the end 2023 ABFA balance of GH¢592.57 million, resulting in a total of GH¢7.6 billion available for utilisation. Of the GH¢7.0 billion, an amount of GH¢7.6 billion was utilised for the period, leaving a balance of GH¢11.51 million unutilised.
- 206. Mr. Speaker, the GH¢7.6 billion utilised represents 99.8 percent of the total actual funds available to be utilised on the priority areas of GH¢7.6 billion, and 94.7 percent of the 2024 Annual Budget of GH¢8.0 billion.
- 207. Table 29 provides a summary of utilisation by the priority areas. Details of the projects that benefitted from the ABFA allocation for the period under review can be found in the Appendix 9 of the 2024 Annual Report on the Petroleum Funds.

Table 32: 2024 ABFA Budget Allocation vs. Actual Utilisation by Priority Areas

(GH¢Mn)

Priority Area	2024 Budget	Actual Utilisation	Variance	Actual / Budget %	% Actual by Priority Area
	Α	В	C=B-A	D=C/A%	Total Utilisation
A GRICULTURE	600	600.05	0.05	0.0%	7.9%
PHYSICAL INFRASTRUCTURE AND SERVICE DELIVERY IN					
EDUCATION AND HEALTH	2,401	2,398	-3.33	-0.1%	31.5%
Education Service Delivery	2,401	2,398	-3.33	-0.1%	31.5%
ROADS, RAIL AND OTHER CRITICAL INFRASTRUCTURE	5,024	4,604	-420.09	-8.4%	60.5%
Road Infrastructure	1,530	1,530	0.00	0.0%	20.1%
Rail Infrastructure	247	247	0.00	0.0%	3.3%
Other Critical Infrastructure	3,247	2,827	-420.09	-12.9%	37.1%
O/W DACF	402	352	-50.20	-12.5%	4.6%
O/W GIF Agenda 111	1,125	1,035	-89.82	-8.0%	13.6%
O/W ABFA-Financed Accra Tema Motorway Project	1,669	1,389	-280.08	-16.8%	18.3%
PUBLIC INTEREST AND ACCOUNTABILITY COMMITTEE	11	9	-2.03	-18.1%	0.1%
TOTAL	8,036	7,611	-425.40	-5.3%	100.0%

Source MoF

#### **Real Sector Developments in 2024**

#### **Overall GDP**

- 208. Mr. Speaker, provisional 2024 GDP statistics published by the Ghana Statistical Service (GSS) yesterday, 10<sup>th</sup> March 2025, indicate that overall real GDP grew by 5.7 percent in 2024, compared with the 3.1 percent growth recorded in 2023. The key drivers of this growth were largely Information and communication, Construction, and Mining and Quarrying which recorded growth rates of 15.8 percent, 9.6 percent and 9.4 percent, respectively.
- 209. Similarly, Non-Oil GDP expanded by 6.0 percent in 2024, compared to 3.6 percent in 2023 and higher than the projected Non-oil GDP growth target of 2.8 percent for 2024.

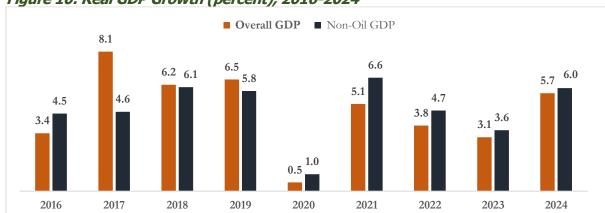


Figure 10: Real GDP Growth (percent), 2016-2024

Source: MoF/GSS

#### **Sector Developments**

210. The Industry Sector registered the highest growth profile with a growth rate of 7.1 percent, followed by the Services Sector at 5.9 percent and the Agriculture Sector at 2.8 percent.

#### **Agriculture**

- 211. Mr. Speaker, the Agriculture Sector recorded a growth of 2.8 percent in 2024 compared to a growth of 5.9 percent in 2023. The growth in the sector was underpinned by the expansion in Livestock (3.5%), Crops (3.2%) and Fishing (2.5%) sub-sectors despite the contraction in the Forestry and Logging (5.8%) subsector.
- 212. Mr. Speaker, it is important to note that the output in the Cocoa sector continues to be on a decline, contracting significantly by 22.4 percent in 2024, largely reflecting the adverse climatic effects related to the El Nino phenomenon.

**Table 33: Growth in the Agriculture Sector and Subsectors** 

No.	Sector/Subsectors	2016	2017	2018	2019	2020	2021	2022	2023	2024
1.	AGRICULTURE	2.7	6.2	4.9	4.7	7.3	8.5	4.2	5.9	2.8
2	Crops	2.2	7.2	5.8	5.3	8.6	8.9	3.8	6.7	3.2
3	o.w. Cocoa	-7.0	9.2	3.7	<i>5.4</i>	1.4	10.4	0.9	-0.3	-22.4
4	Livestock	5.4	5.7	5.4	5.4	5.4	5.5	5.5	6.5	3.5
5	Forestry and Logging	2.9	3.4	2.4	-1.7	-9.4	4.4	1.7	-6.2	-5.8
6	Fishing	3.1	-1.4	-6.8	1.7	14.1	14.2	8.8	4.1	2.5

Source: MoF/GSS

#### **Industry**

213. Mr. Speaker, the Industry Sector, the highest performing sector, registered a growth of 7.1 percent in 2024, compared to a contraction of 1.7 percent in 2023. The robust output was supported by the Mining and Quarrying (9.4%), Construction (9.6%), Manufacturing (3.9%) and the Electricity (2.0%) subsectors while the Water and Sewerage subsector contracted by 0.9 percent over the review period.

**Table 34: Growth in the Industry Sector and Subsectors** 

No.	Sector/Subsectors	2016	2017	2018	2019	2020	2021	2022	2023	2024
1.	INDUSTRY	4.3	15.6	10.5	6.4	-2.5	-0.5	0.6	-1.7	7.1
2	Mining and Quarrying	-0.2	30.8	23.3	12.6	-9.2	-12.2	8.9	1.7	9.4
3	o.w. Oil***	-15.6	80.3	7.9	14.4	-4.6	-12.6	-8.5	-3.5	1.1
5	Manufacturing	7.9	9.5	4.1	6.3	1.9	8.1	-2.5	6.7	3.9
6	Electricity	-5.8	19.4	5.5	6.0	9.9	7.9	-3.5	0.9	2.0
7	Water and Sewerage	-11.8	6.1	-3.6	-4.4	2.2	26.0	-4.8	-10.8	-0.9
8	Construction	8.4	5.1	1.1	-4.4	3.1	6.0	-6.8	2.5	9.6

Source: MoF/GSS

#### **Services**

214. Mr. Speaker, the Services Sector, grew by 5.9 percent in 2024 compared to 5.7 percent growth in 2023. Information and Communication subsector maintained the highest growth rate at 15.8 percent, followed by Financial and Insurance Activities at 7.8 percent, Transport and Storage at 5.8 percent, Accommodation & Food Service Activities at 4.8 percent, Health and Social Work at 4.4 percent, and Wholesale and Retail Trade; Repair Of Vehicles, Household Goods at 3.6 percent.

**Table 35: Growth in the Industry Sector and Subsectors** 

Sector/Subsectors	2016	2017	2018	2019	2020	2021	2022	2023	2024
SERVICES	2.8	3.4	2.8	7.6	0.7	9.4	6.3	5.7	5.9
Trade; Repair of Vehicles, Household Goods	-0.4	8.2	2.8	3.7	-2.9	6.3	1.3	0.3	3.6
Accommodation & Food Service Activities	2.3	7.6	3.2	6.0	-37.0	4.7	0.0	4.0	4.8
Transport and Storage	1.1	8.9	1.1	4.3	4.1	7.2	4.0	3.9	5.8
Information and communication	5.6	4.2	13.1	46.5	21.5	31.7	21.2	19.5	15.8
Financial and Insurance Activities	8.0	-17.7	-8.2	1.6	9.3	2.4	9.8	5.4	7.8
Real Estate	3.2	3.8	-6.5	19.9	11.7	8.9	-3.9	4.1	1.5
Professional, Administrative & Support Service activities	-4.2	2.9	0.3	5.1	-6.2	10.8	-7.8	4.2	1.1
Public Administration & Defence; Social Security	8.9	4.2	4.3	3.7	10.0	25.5	6.1	4.5	2.7
Education	2.3	6.3	3.9	9.4	7.8	-3.9	10.2	4.4	2.7
Health and Social Work	4.0	14.1	22.6	10.4	5.9	7.6	9.2	8.3	4.4
Other Service Activities	-0.1	5.3	3.1	2.6	-17.2	11.1	-1.3	2.0	-2.1
	SERVICES Trade; Repair of Vehicles, Household Goods Accommodation & Food Service Activities Transport and Storage Information and communication Financial and Insurance Activities Real Estate Professional, Administrative & Support Service activities Public Administration & Defence; Social Security Education Health and Social Work	Trade; Repair of Vehicles, Household Goods  Accommodation & Food Service Activities  Transport and Storage  Information and communication  Financial and Insurance Activities  Real Estate  Professional, Administrative & Support Service activities  Public Administration & Defence; Social Security  Education  2.8  2.8  2.9  2.3  2.3  2.3  2.4  2.5  2.5  2.6  2.7  2.8  2.8  2.8  2.9  2.9  2.9  2.9  2.9	SERVICES2.83.4Trade; Repair of Vehicles, Household Goods-0.48.2Accommodation & Food Service Activities2.37.6Transport and Storage1.18.9Information and communication5.64.2Financial and Insurance Activities8.0-17.7Real Estate3.23.8Professional, Administrative & Support Service activities-4.22.9Public Administration & Defence; Social Security8.94.2Education2.36.3Health and Social Work4.014.1	SERVICES         2.8         3.4         2.8           Trade; Repair of Vehicles, Household Goods         -0.4         8.2         2.8           Accommodation & Food Service Activities         2.3         7.6         3.2           Transport and Storage         1.1         8.9         1.1           Information and communication         5.6         4.2         13.1           Financial and Insurance Activities         8.0         -17.7         -8.2           Real Estate         3.2         3.8         -6.5           Professional, Administrative & Support Service activities         -4.2         2.9         0.3           Public Administration & Defence; Social Security         8.9         4.2         4.3           Education         2.3         6.3         3.9           Health and Social Work         4.0         14.1         22.6	SERVICES         2.8         3.4         2.8         7.6           Trade; Repair of Vehicles, Household Goods         -0.4         8.2         2.8         3.7           Accommodation & Food Service Activities         2.3         7.6         3.2         6.0           Transport and Storage         1.1         8.9         1.1         4.3           Information and communication         5.6         4.2         13.1         46.5           Financial and Insurance Activities         8.0         -17.7         -8.2         1.6           Real Estate         3.2         3.8         -6.5         19.9           Professional, Administrative & Support Service activities         -4.2         2.9         0.3         5.1           Public Administration & Defence; Social Security         8.9         4.2         4.3         3.7           Education         2.3         6.3         3.9         9.4           Health and Social Work         4.0         14.1         22.6         10.4	SERVICES         2.8         3.4         2.8         7.6         0.7           Trade; Repair of Vehicles, Household Goods         -0.4         8.2         2.8         3.7         -2.9           Accommodation & Food Service Activities         2.3         7.6         3.2         6.0         -37.0           Transport and Storage         1.1         8.9         1.1         4.3         4.1           Information and communication         5.6         4.2         13.1         46.5         21.5           Financial and Insurance Activities         8.0         -17.7         -8.2         1.6         9.3           Real Estate         3.2         3.8         -6.5         19.9         11.7           Professional, Administrative & Support Service activities         -4.2         2.9         0.3         5.1         -6.2           Public Administration & Defence; Social Security         8.9         4.2         4.3         3.7         10.0           Education         2.3         6.3         3.9         9.4         7.8           Health and Social Work         4.0         14.1         22.6         10.4         5.9	SERVICES         2.8         3.4         2.8         7.6         0.7         9.4           Trade; Repair of Vehicles, Household Goods         -0.4         8.2         2.8         3.7         -2.9         6.3           Accommodation & Food Service Activities         2.3         7.6         3.2         6.0         -37.0         4.7           Transport and Storage         1.1         8.9         1.1         4.3         4.1         7.2           Information and communication         5.6         4.2         13.1         46.5         21.5         31.7           Financial and Insurance Activities         8.0         -17.7         -8.2         1.6         9.3         2.4           Real Estate         3.2         3.8         -6.5         19.9         11.7         8.9           Professional, Administrative & Support Service activities         -4.2         2.9         0.3         5.1         -6.2         10.8           Public Administration & Defence; Social Security         8.9         4.2         4.3         3.7         10.0         25.5           Education         2.3         6.3         3.9         9.4         7.8         -3.9           Health and Social Work         4.0         14.1	SERVICES         2.8         3.4         2.8         7.6         0.7         9.4         6.3           Trade; Repair of Vehicles, Household Goods         -0.4         8.2         2.8         3.7         -2.9         6.3         1.3           Accommodation & Food Service Activities         2.3         7.6         3.2         6.0         -37.0         4.7         0.0           Transport and Storage         1.1         8.9         1.1         4.3         4.1         7.2         4.0           Information and communication         5.6         4.2         13.1         46.5         21.5         31.7         21.2           Financial and Insurance Activities         8.0         -17.7         -8.2         1.6         9.3         2.4         9.8           Real Estate         3.2         3.8         -6.5         19.9         11.7         8.9         -3.9           Professional, Administrative & Support Service activities         -4.2         2.9         0.3         5.1         -6.2         10.8         -7.8           Public Administration & Defence; Social Security         8.9         4.2         4.3         3.7         10.0         25.5         6.1           Education         2.3         6.3	SERVICES         2.8         3.4         2.8         7.6         0.7         9.4         6.3         5.7           Trade; Repair of Vehicles, Household Goods         -0.4         8.2         2.8         3.7         -2.9         6.3         1.3         0.3           Accommodation & Food Service Activities         2.3         7.6         3.2         6.0         -37.0         4.7         0.0         4.0           Transport and Storage         1.1         8.9         1.1         4.3         4.1         7.2         4.0         3.9           Information and communication         5.6         4.2         13.1         46.5         21.5         31.7         21.2         19.5           Financial and Insurance Activities         8.0         -17.7         -8.2         1.6         9.3         2.4         9.8         5.4           Real Estate         3.2         3.8         -6.5         19.9         11.7         8.9         -3.9         4.1           Professional, Administrative & Support Service activities         -4.2         2.9         0.3         5.1         -6.2         10.8         -7.8         4.2           Public Administration & Defence; Social Security         8.9         4.2         4.3

Source: GSS

#### **Price Developments**

- 215. Mr. Speaker, headline inflation picked up slightly to 23.8 percent in December 2024, up from 23.2 percent in 2023. This marginal increase in inflation was largely due to the fiscal slippage witnessed in 2024.
- 216. Food inflation remained relatively high, despite easing marginally, on a year-on-year basis, to 27.8 percent in December 2024 from 28.7 percent recorded in December 2023 while non-food inflation increased by 1.6 percentage points (ppts) to 20.3 percent in December 2024, from 18.7 percent in December 2023. Inflation for imported goods declined to 17.9 percent in December 2024 from 21.8 percent in December 2023, while the inflation for locally produced items increased to 26.4 percent in December 2024 from 23.8 percent in December 2023.

#### **External Sector Developments and International Reserves**

- 217. Mr. Speaker, the external sector position improved significantly in 2024 on account of an increased trade surplus, strong remittance inflows and lower capital outflows.
- 218. The current account recorded a provisional surplus of US\$3.8 billion, compared with a surplus of US\$1.4 billion in 2023, driven mainly by higher gold and crude oil exports, as well as strong remittance inflows.

219. As a result of the favourable external sector developments, international reserves build-up in 2024 was faster than programmed. Gross International Reserves (GIR) increased to a stock position of US\$8.98 billion at the end of 2024 and was enough to cover 4.0 months of imports, exceeding the target floor of 3 months of imports cover. This compares favourably with the end-December 2023 GIR of US\$5.92 billion (2.7 months of imports).

#### **Exchange Rate Developments**

- 220. Mr. Speaker, supported by the strong reserves position, commercial banks' participation in the gold purchase programme for foreign currency, positive sentiments from the progress made in the debt restructuring and continued tight liquidity management, the cedi regained some value in the last quarter of the year.
- 221. By the end of 2024, the currency had depreciated by 19.2 percent, 17.8 percent and 13.7 percent against the US dollar, British Pound and Euro respectively. In the first two months of 2025, the Ghana cedi has depreciated by 5.3 percent, 5.9 percent and 5.8 percent against the US dollar, the British Pound and the Euro respectively. Compared to the same period last year, the Ghana Cedi depreciated by 4.7 percent, 4.2 percent and 2.9 percent.

#### **BOG Equity Position**

- 222. Mr. Speaker, in 2022, a total operating loss of GHC60.8 billion together with a total reserve fund position of GHC5.7 billion resulted in a negative equity position of GHC55.1 billion for the Bank of Ghana. The negative equity position increased to GHC66.4 billion by the end of 2023.
- 223. The financial account for 2024 is still under audit and will be published in due course when they have been certified by the auditors.

#### **Financial/Banking Sector Developments**

- 224. The banking sector continues to be profitable, well-capitalised and liquid. Assets of the banking sector grew by 33.8 percent in 2024. Capital Adequacy Ratio (CAR) with reliefs grew marginally to 14.0 percent in December 2024 from 13.9 percent in December 2023.
- 225. However, CAR without reliefs rose to 11.3 percent in December 2024, higher than the 8.3 percent recorded in December 2023. Profits went up in 2024 relative to 2023, but the pace of growth slowed, resulting in the moderation of profitability indicators during the period.
- 226. In the outlook, elevated credit risk remained the main upside risk to the banking sector. The industry's Non-Performing Loans (NPL) ratio increased to 21.8 percent in December 2024, from 20.6 percent in December 2023.

# SECTION 4: 2025 AND MEDIUM-TERM POLICY OBJECTIVES AND TARGETS

#### Introduction

- 227. Mr. Speaker, it is what it is. The state of our economy is troubling, but we will fix it! It will require some sacrifices, truthfulness, transparency and discipline. We will need bold measures to confront the situation head-on.
- 228. Mr. Speaker, the sacrifice must come from all stakeholders, beginning with the government. Thankfully, His Excellency, President John Dramani Mahama, appreciates this and has significantly downsized his government including reducing the number of his ministers to 60 from the initial 123, and later 88, of the previous government. He has also reduced the number of government ministries from 30 to 23.
- 229. Mr. Speaker, as part of it's contribution to the resetting agenda, organised labour has followed suit by working with government and employers' association to agree on a modest increase in base pay and minimum wage for 2025. On behalf of His Excellency the President, I would like to express our profound gratitude to organised labour and employers.
- 230. Mr. Speaker, ordinary Ghanaians have also sacrificed from contending with the negative impact of severe currency depreciation, hyperinflation, high food inflation, principal and interest haircuts, soaring interest rates, among others.
- 231. Mr. Speaker, it is now time for the peoples' representatives, the Parliament of Ghana and the judiciary to follow suit. I would also like to call on all other stakeholders, including the business community, faith-based organisations, academia and civil society to support this national call.
- 232. Mr. Speaker, our immediate task is to reset our nation to restore good governance, reduce the excruciating suffering of our people and set our country on a trajectory of economic transformation.
- 233. Mr. Speaker, our vision is to build a prosperous and democratic state anchored on the principles of freedom and justice, providing equal opportunities for all. Through this vision, we will work together to **build the Ghana we all want.**
- 234. Mr. Speaker, the resetting agenda will be anchored on:
  - i. restoring hope in our democracy, renewing trust in public officials, and helping every Ghanaian attain their full potential;
  - ii. offering a trusted hand to the vulnerable, particularly women and youth and creating a new Ghana for coming generations;
  - *iii.* stimulating demand by patronising *made-in-Ghana goods under the 24-hour Economy Policy.*
- 235. Mr. Speaker, I would like to first present government's immediate and bold measures to address the current challenges we are confronted with, followed by the medium-term vision, policy objectives and targets.

#### **Fiscal Policy Objectives**

- 236. Mr. Speaker, consistent with Section 14 of the Public Financial Management Act, 2016 (Act 921), the fiscal policy objectives of this government is to support the economic transformation agenda to ensure the macroeconomic stability of the country within the macroeconomic and fiscal framework. More specifically, the fiscal policy objectives of government include:
  - rationalising government expenditure and eliminating wasteful expenditure;
  - ii. optimising domestic revenue mobilisation through the broadening of the tax base, increased non-tax revenue collection, adopting enhanced tax compliance measures, and modernisation of tax administration through digital technology;
  - iii. increasing the share of domestic capital expenditure to spur economic growth and job creation;
  - iv. reducing public debt to sustainable levels and adopting prudent debt management practices to support debt sustainability;
  - v. reducing the fiscal deficit progressively in accordance with an amended Fiscal Responsibility Act to promote fiscal and debt sustainability; and
  - vi. restoring confidence in Ghana's economy.

#### **Fiscal Policy Strategy**

- 237. Mr. Speaker, our foremost objective is to foster economic growth, accelerate job creation, and reduce cedi depreciation. To achieve this, it is crucial that we establish macroeconomic stability and ensure debt sustainability.
- 238. Mr. Speaker, we are confident that by prioritizing these foundational elements, we can cultivate an environment where individuals can prosper and businesses can thrive in Ghana.
- 239. Mr. Speaker, in recent years, the government promised more than they could deliver and procured more than they could afford. I repeat. The government promised more than they could deliver and procured more than they could afford.
- 240. Mr. Speaker, why would anyone promise to build 111 hospitals and fail to allocate enough resources to complete them? And not be able to operationalise a single hospital after spending an equivalent of a whooping US\$400 million, which is enough to complete and operationalise 22 District Hospitals.
- 241. Mr. Speaker, why would anyone leave the Sinking Fund empty, if not because you have no intention to repay your debts? Or to kick the can down the road for the next government to inherit.
- 242. Mr. Speaker, such fiscal indiscipline and recklessness must come to an end, and we are committed to changing course.

- 243. Mr. Speaker, Ghanaians, through the recent National Economic Dialogue, have expressed a clear desire for the fiscal deficit and public debt to be reduced through cuts in government spending rather than through only tax measures. We wholeheartedly agree!
- 244. Mr. Speaker, going forward, we will tailor our expenditures to align with our fiscal realities. After all, whoever pays off their debt gets rich!
- 245. Mr. Speaker, we are poised to implement a three-pronged approach to achieve our objectives, beginning with this budget:
  - i. Recalibrate the fiscal adjustment. We believe that prioritizing a spending-led fiscal adjustment can initiate a positive cycle. Firstly, it will help lower inflation and curb the depreciation of the cedi. Secondly, it will lessen government's reliance on borrowing, which in turn will reduce the crowding out of the private sector and lower interest rates. Lastly, this approach will ease the strain on monetary policy, allowing the Bank of Ghana greater flexibility to reduce monetary policy rates, ultimately resulting in lower bank lending rates;
  - ii. **Deliver a shock therapy.** We are implementing a form of "shock therapy" to the economy by making significant spending cuts this year, thereby reducing the government's financing needs and frontloading fiscal adjustment. This is the downpayment for our policy credibility and creditworthiness;
  - iii. **Restore fiscal responsibility.** Moving forward, we will enhance public financial management by: i) Empowering ministers to effectively manage their budgets; ii) Ensuring strict compliance with the commencement certificate system; iii) Passing and enforcing the revised Fiscal Responsibility Act; and iv) Enforcing sanctions for non-compliance; and

#### **2025 Fiscal Framework**

- 246. Mr. Speaker, the government's fiscal strategy is focused on restoring macroeconomic stability as well as fiscal and debt sustainability over the medium-term.
- 247. The 2025 fiscal framework reflects a bold and front-loaded fiscal adjustment following the large accumulation of arrears/payables in 2024.
- 248. Mr. Speaker, a key pillar of our fiscal consolidation strategy is to reduce the fiscal deficit to sustainable levels to support the debt sustainability agenda.
- 249. Mr. Speaker, to ensure effective fiscal monitoring, the government will continue to assess fiscal effort through the Primary Balance (commitment) which serves as the main fiscal anchor.

#### **2025 Macroeconomic Targets**

- 250. Mr. Speaker, in pursuit of the overarching macroeconomic objectives, the following macroeconomic targets are set for the 2025 fiscal year:
  - i. Overall Real GDP growth of at least 4.0 percent;
  - ii. Non-Oil Real GDP growth of at least 4.8 percent;
  - iii. End-Period inflation rate of 11.9 percent;
  - Primary Balance on Commitment basis at a surplus of 1.5 percent of GDP; and
  - Gross International Reserves (including oil funds and encumbered/pledged assets) to cover not less than 3 months of imports.

#### **2025 Expenditure Measures**

- 251. Mr. Speaker, to contain public expenditure and bring public finances back on a sustainable path, we will improve the quality and efficiency in public spending and rationalise expenditure to spur growth.
- 252. Mr. Speaker, the following expenditure measures will be implemented in the 2025 fiscal year and the medium-term to support the fiscal consolidation agenda:
  - i. conduct a comprehensive audit to validate the quantum of outstanding claim (arrears) and commitments as at 31st December 2024;
  - ii. review/audit the current business process for budget preparation and implementation with a view to simplifying and improving the process to support value for money, prevent arrears accumulation, and control commitments;
  - iii. ensure mandatory use of the "Blanket Purchase Order" to capture multiyear commitments/contracts in line with MTEF ceilings;
  - iv. amend the Public Procurement law to provide for an Independent Valuefor-Money Office to scrutinize government procurements above a threshold determined by Parliament;
  - amend the Public Procurement Act to make commencement certificates and budgetary provisions prerequisites for all procurements to be paid by central government;
  - vi. in 2025, we will fully integrate GHANEPS with GIFMIS to ensure that only MDAs' projects/purchase orders that have approved budgets and allotments can obtain procurement approvals to award contracts;
  - vii. operationalise the Compliance Desk at the Ministry of Finance to monitor reports on commitments and arrears accumulation to enable them among others, publish a PFM league table for compliance and/or non-compliance of the PFM provisions. This will include list of MDAs that are compliant and/or non-compliant;
  - viii. strictly enforce sanctions under Sections 96 to 98 of PFM Act for breaches of the PFM Act, especially those that relate to arrears accumulation and commitment control;
  - ix. cut wasteful expenditures on inefficient and/or duplicative programmes to reduce expenditure under the fiscal consolidation programme. In this regard, selected expenditure items including the GhanaCARES, the

- YouStart and the One District One Factory will be eliminated;
- x. reassign the functions of the Development Authorities (CODA, NDA, and MBDA) to the District Assemblies;
- xi. amend the Petroleum Revenue Management Act, 2011 (Act 815) (PRMA) to allocate all ABFA for infrastructure projects (development expenditures). Consistent with the supreme court ruling on DACF allocation, 5% of ABFA will be allocated to DACF for Development Expenditures;
- xii. National Health Insurance Levy (NHIL) will receive full allocation under the Earmarked Funds Capping and Realignment Act, 2017 (Act 947). This will enable the NHIS, in addition to honouring its claims payment, implement the MahamaCare, the Free Primary Health Care, and close the funding gap created by the suspension of USAID support for healthcare.
- xiii. similarly, the Road Fund will receive full allocation under the Earmarked Funds Capping and Realignment Act, 2017 (Act 947). This will provide additional resources for road maintenance to curtail the deterioration of our road infrastructure;
- xiv. reduce the GNPC's share of net Carried & Participating Interest (CAPI) from 30% to 15% and fully restore transfers to GNPC under the Earmarked Funds Capping and Realignment Act, 2017 (Act 947). Consistent with Section 16 (3a) of the PRMA Amendment Act, 2016 (Act 893), we request for approval from Parliament to reduce the share of the National Oil Company's share of net CAPI from 30% to 15% to support our fiscal consolidation agenda;
- xv. amend the Mineral Income and Investment Fund (MIIF) Act to ensure the 80% Mineral Royalties originally maintained by MIIF is transferred to the Consolidated Fund for infrastructure development. It is proposed that 2% of Mineral Royalties is allocated to MIIF for its operational activities; and
- xvi. strengthen social protection through the implementation of additional social intervention programmes including the No-Academic-Fee policy for all first-year students in public tertiary institutions under the 'No-Fees-Stress' initiative, the Free Tertiary Education for Persons with Disability (PWDs), Free Primary Healthcare, the Ghana Medical Care Trust (MahamaCares), and the Free Sanitary Pads for schoolgirls.

#### **2025 Energy Sector Measures**

- 253. Mr. Speaker, to address the energy sector challenges, including reducing the quantum of the large energy sector shortfalls, the following ESRP interventions will be implemented:
  - ECG and NEDCO will implement a number of measures including metering and the implementation of a Private Sector Participation (PSP) strategy for the collection part of the value chain in ECG operations to improve collection efficiency. Measures will also be implemented to reduce system losses;
  - ii. Implement the Liquid Fuel to Gas Swap through increase in N-Gas supply from the
  - iii. 60mmsc per day to 100 mmsc to take advantage of the cheaper Gas prices; and
  - iv. Complete the IPP capacity renegotiations to generate some savings through negotiated lower fixed capacity charges and variable O&M charges.
- 254. Mr. Speaker, as agreed with the IMF by the previous administration, the additional ESRP measures to be implemented are:
  - i. PURC will continue to implement the Quarterly Tariff Adjustment to reflect changes in inflation, exchange rate, and generation mix.
  - ii. in addition, PURC will also undertake the major tariff adjustment which will be due in the 4<sup>th</sup> quarter of 2025 to reflect capacity charges, additional liquid fuel usage, and additional capex;
  - iii. The Weighted Average Cost of Gas the (WACOG) will be increased from the current US\$7.836 per mmbtu to US\$8.45 to reflect the increased prices of natural gas as well as the changes in the supply mix (Jubilee, SGN, N-Gas); and
  - iv. The subsidies or discount on WACOG granted to some ceramic companies through the Discounted Industrial Development Tariff (DIDT) will be reversed to the current WACOG.

#### **2025 Revenue Measures**

- 255. Mr. Speaker, Government is proposing some revenue measures to support the achievement of the fiscal target for 2025 and the medium-term for the consideration and approval of Parliament. This is consistent with our commitment under the IMF-supported programme to observe a non-oil tax revenue effort of 0.6 percentage points annually as part of measures to improve domestic revenue mobilisation and achieve our debt sustainability targets over the medium-term.
- 256. Mr. Speaker, this is also consistent with Government's pledge to rationalise the tax system and improve tax collections. In line with this, Government will conduct a complete overhaul of our current tax system to ensure that it generates the necessary revenue for the benefit of the State without placing any undue burden on taxpayers.

257. Mr. Speaker, despite our commitment to increase the non-oil tax revenue by 0.6 percentage points of GDP, we have programmed the following nuisance taxes for removal in line with our manifesto promise.

#### 258. Mr. Speaker:

- i. we will abolish the 10% withholding tax (WHT) on winnings from lottery, otherwise known as the "Betting Tax";
- ii. we will abolish the Electronic Transfer Levy (E-Levy) of 1%;
- iii. we will abolish the Emission Levy on industries and vehicles;
- iv. we will abolish the VAT on motor vehicle insurance policy; and
- v. we will abolish the 1.5% withholding tax on winning of unprocessed gold by small-scale miners. The State continues to lose huge foreign exchange from the small-scale mining sector due to various factors. As part of the Ghana Gold Board (GOLDBOD) initiative, Government will remove the withholding tax on purchases of unprocessed gold to free up the market and encourage small-scale miners to sell their gold to the relevant State Institutions to curtail smuggling.
- 259. Mr. Speaker, Government will in addition reduce the cost of doing business at the Ports by conducting a review of all the taxes, fees and charges with the objective of removing those that are inimical to importers.
- 260. Mr. Speaker, the removal of these taxes will ease the burden on households and improve their disposable incomes. In addition, it will support business growth and improve tax compliance.
- 261. Mr. Speaker, in line with Government policy, the 2025 minimum wage recently negotiated with the National Tripartite Committee will be zero-rated. This is consistent with our resolve to protect the poor and the vulnerable.
- 262. Mr. Speaker, to improve revenue mobilisation, the implementation of the following existing revenue measures will be strengthened in 2025:
  - i. the Modified Taxation System. Government will roll out digitized systems to capture details of eligible taxpayers, submission of returns and a dedicated USSD code for payment of taxes. This will be supported by extensive tax education and taxpayer assistance programmes;
  - ii. the Voluntary Disclosure Programme (VDP). the government will extend the waiver of penalty and interest under the Voluntary Disclosure Programme (VDP) to cover persons with foreign undeclared accounts, persons with accumulated arrears, and persons with outstanding returns; and
  - iii. elimination of VAT exemption on Non-Life Insurance excluding motor policy.

- 263. Mr. Speaker, government assumed the liability and debt service obligation of ESLA Plc following the Bond Closure Programme and subsequent liquidation of ESLA Plc as a result of the Domestic Debt Exchange Programme (DDEP).
- 264. Consequently, without increasing the levy, we will also review the Energy Sector Levies Act (ESLA) to consolidate the Energy Debt Recovery Levy, Energy Sector Recovery Levy (Delta Fund), and Sanitation & Pollution Levy into one levy and use the proceeds to cater for the energy sector shortfalls and service the inherited debt service obligation.
- 265. Mr. Speaker, the rest of the energy sector levies, including, Road Fund Levy, Energy Fund Levy, Price Stabilisation & Recovery Levy, Public Lighting Levy and National Electrification Levy will remain to support the achievement of their intended objectives.
- 266. Mr. Speaker, the Tax Refund Account has been abused in recent years. A study on the use of the tax refunds in the last eight (8) years revealed a total of GH¢29.11 billion had accrued to the tax refund account with only GH¢12.5 billion, representing 43% of the total accrued amount is used for tax refund purposes.
- 267. The study also revealed that GH¢16.6 billion representing 57% of the total amount accumulated in the tax refund account was misapplied, which is a total violation of the Revenue Administration Act, 2016 (Act 915) and the Public Financial Management Act, 2016 (Act 921).
- 268. The study also showed that there were virtually no tax refund arrears over the period.
- 269. Consequently, we are reducing the current tax refund rate by 2 percentage points from 6% to 4% of Total Revenue as defined in Section 69 of the Revenue Administration Act, 2016 (Act 915). Accompanied with this budget, we will amend the Revenue Administration Act, 2016 (Act 915). This measure will improve the tax revenue, net of tax refunds.
- 270. Mr. Speaker, Ghana has not sufficiently capitalized on the benefits of its extractive sector to generate revenue to support development and diversification. We have failed to leverage our natural wealth by capturing its rent and channeling it towards productive infrastructure and human capital.
- 271. Mr. Speaker, natural resource rent which is the difference between the revenue of a commodity and the average cost of producing it, is about 14% of GDP for Ghana. However, revenue from the extractive industry is around 1.5% of GDP only. This is because we fail to fully capture the economic rent of our natural resources.
- 272. Mr. Speaker, whereas global gold prices have seen some significant increase in recent times, Ghana has not been able to take full advantage of this development.
- 273. Mr. Speaker, consequently, we are proposing to increase the Growth & Sustainability Levy from 1% on the gross production of mining companies to 3% to enable the nation to have its fair share of the windfall from increase in gold prices. We also propose to extend the sunset clause to 2028.

- 274. Mr. Speaker, we will also propose to extend the sunset clause of the Special Import Levy to 2028.
- 275. Mr. Speaker, Ghanaians and this Honourable House will recall that road tolls on public roads were zero-rated in 2022. Demand for construction and improvement of road infrastructure continue to increase even as substantial arrears and claims in the road sector remain.
- 276. Mr. Speaker, while the annual average collections from road tolls have not been significant compared to its potential, the existing zero-rate policy for road tolls has exacerbated the situation and dimmed any prospects of raising enough revenue from tolls for road construction and maintenance.
- 277. Mr. Speaker, accordingly, Government will work with stakeholders, including the private sector, to roll out a technology-driven solution to re-introduce road tolls in 2025 as part of the Big Push Programme.
- 278. Mr. Speaker, Government will also strengthen the legal and regulatory regime for Non-Tax Revenues (NTR) and enforce the framework for improved service delivery, revenue mobilisation and management. This will be achieved through the introduction of an overarching NTR Legislation, amendment of existing relevant laws and the development of a National NTR Strategic Policy/Framework.
- 279. Mr. Speaker, as part of the reform efforts to improve other NTR revenue streams, Government will explore and operationalize a regulatory framework for the collection, management and reporting of property rates consistent with the Medium-Term Revenue Strategy (2024-2027) and the Local Government Act.
- 280. Mr. Speaker, the current compliance rate for SMEs and personal income tax is below 30%, which is extremely low. Government will embark on an aggressive and sustained tax education campaign in the next 2-3 years to ensure improved compliance and tax revenue mobilization.
- 281. Mr. Speaker, we will also institute quarterly dialogue on tax issues among GRA, MoF and the business community to ensure that issues affecting businesses are addressed promptly.

#### **VAT Reforms**

- 282. Mr. Speaker, we commit to the people of Ghana and the business community that we will undertake comprehensive Value Added Tax (VAT) reforms this year with the aim to review the current distortions and cascading structure of the VAT regime.
- 283. Mr. Speaker, Ghana's effective VAT rate is about 22 per cent. This is because GETFund Levy of 2.5 per cent, National Health Insurance Levy (NHIL) of 2.5 per cent and COVID-19 Levy of 1 percent are all added to the base for the final determination of the VAT rate of 15%.

- 284. Mr. Speaker, aside the high VAT rate, businesses are not permitted by law to claim their input for the NHIL, GETFund Levy and COVID-19 Levy, compounding the burden on households.
- 285. Mr. Speaker, our VAT regime has been distorted and rendered inefficient. It combines both VAT and sales tax principles with a flat rate, standard rate and levies.
- 286. Mr. Speaker, we have currently requested a Technical Assistance from the Fiscal Affairs Department of IMF on VAT reforms. It is expected that the IMF Mission will commence in April 2025. The recommendations from the Technical Assistance Mission are expected to inform our VAT reforms.
- 287. Mr. Speaker, ahead of the IMF Technical Assistance Mission, I will inaugurate a VAT Reform Task Force to hold broad consultation with key stakeholders for their inputs.
- 288. Mr. Speaker, the parameters for the VAT reforms will include:
  - i. abolishing the COVID-19 Levy;
  - ii. reversing the decoupling of GETFund and NHIL from the VAT;
  - iii. reducing the effective VAT rate for households and busineses;
  - iv. reversing the VAT flat rate regime;
  - v. upwardly adjusting the VAT registration threshold to exempt micro and small businesses from the collection of VAT; and
  - vi. improving compliance through public education and awareness.

#### **2025 Resource Mobilisation**

- 289. Mr. Speaker, Total Revenue and Grants for 2025 is projected at GH¢224.9 billion up from GH¢186.6 billion. The projection is underpinned by non-oil revenue measures which are expected to yield at least 0.6 percent of GDP.
- 290. Mr. Speaker, Non-Oil Tax Revenue which constitutes about 80.7 percent and is estimated at GH¢181.6 billion, representing an annual growth of 28.8 percent.
- 291. Mr. Speaker, Non-Tax Revenue (Non-oil) is estimated at GH¢16.2 billion, representing about 7.3 percent of Domestic Revenue. Of this amount, GH¢13.6 billion will be retained for use by MDAs, while GH¢2.6 billion will be lodged, with an estimated yield of GH¢274.6 million from the IGF Capping Policy.
- 292. Mr. Speaker, Total Oil and Gas receipts are projected at GH¢16.5 billion.
- 293. Mr. Speaker, Other Revenue comprising SSNIT transfers to the NHIL, and ESL will amount to GH¢7.9 billion.
- 294. Mr. Speaker, grants from External Partners are projected at GH¢2.7 billion representing 1.2% of Total Revenue and Grants. These expected disbursements are entirely project-related, supporting key development initiatives in line with government priorities.

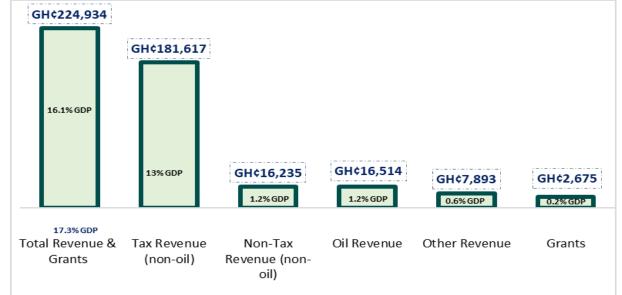


Figure 11: 2025 Resource Mobilisation (in GH¢ Million)

Source: MoF

#### **2025 Resource Allocation**

- 295. Mr. Speaker, Total Expenditures (Commitment) for 2025 has been programmed at GH¢268.8 billion down from GH¢279.2 billion in 2024.
- 296. Mr. Speaker, Primary Expenditure on a commitment basis (expenditures net of interest payments)—is projected at GH¢204.7 billion in 2025 (14.6% of GDP), presenting a significant decline from 19.8% of GDP in 2024 and lower than the 2023 level of 15.6% of GDP.
- 297. Mr. Speaker, Compensation of Employees, comprising wages and salaries, pensions, gratuities, and social security has been programmed at GH¢76.6 billion. This reflects the 10% increase in the base pay granted to public servants on the Single Spine Salary Structure (SSSS).
- 298. Mr. Speaker, Use of Goods and Services is also projected at GH¢6.97 billion.
- 299. Mr. Speaker, Grants to Other Government Units which comprise transfers to Earmarked Funds is estimated at GH¢54.5 billion.
- 300. Mr. Speaker, interest payment will amount to GH¢64.2 billion, comprising of domestic interest payment of GH¢56.2 billion and foreign interest payment of GH¢7.9 billion.
- 301. Mr. Speaker, Capital Expenditure (CAPEX) for 2025 is projected at GH¢33.0 billion (2.4% of GDP). The domestically financed capex will amount to GH¢21.3 billion, comprising of MDAs related capex of GH¢7.5 billion (0.5% of GDP) and the "Big Push" capex of GH¢13.8 billion (1.0% of GDP). Foreign financed capex which is mainly disbursements of project loans and grants will amount to GH¢11.7 billion (0.8% of GDP).

- 302. Mr. Speaker, Other Expenditure, mainly comprising Energy Sector Levies (ESLA) transfers, Energy Sector Payment Shortfalls to IPPs, and Finsec cost is estimated at GH¢33.6 billion (2.4 percent of GDP).
- 303. Mr. Speaker, based on the resource allocations for the 2025 fiscal year, the total appropriation for the year ending 31st December 2025 is GH¢290,971,212,435.

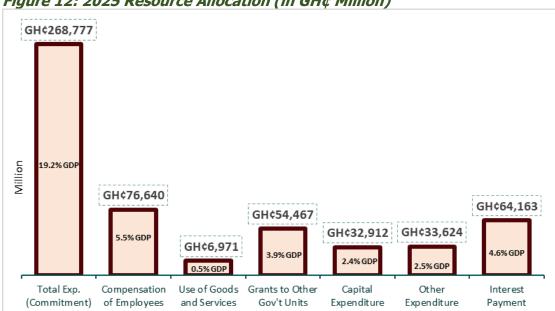


Figure 12: 2025 Resource Allocation (in GH¢ Million)

Source: MoF

#### 2025 Budget Balances and Financing Operations

- 304. Mr. Speaker, the projected Overall balance on commitment basis is a deficit of GH¢43.8 billion, equivalent to 3.1 percent of GDP. The corresponding Primary balance on commitment basis is a surplus of GH¢20.3 billion, equivalent to 1.5 percent of GDP.
- 305. Mr. Speaker, on cash basis, Overall balance is a deficit of GH¢56.9 billion, equivalent to 4.1 percent of GDP. The corresponding Primary balance on cash basis is a surplus of GH¢7.3 billion, equivalent to 0.5 percent of GDP.
- 306. Mr. Speaker, the cash deficit of GH¢56.9 billion is expected to be financed from both foreign and domestic sources. Total Foreign financing will amount to GH¢21.4 billion (1.5% of GDP) on net basis. Foreign financing will include a provision for financing from IMF-ECF programme disbursements of US\$720 million and World Bank Development Policy Operation (DPO) funding of US\$600 million.
- 307. Mr. Speaker, the residual Net Domestic Financing, will amount to GH¢36.8 billion (2.6% of GDP), representing 65.9 percent of the total financing for 2025. This is expected to be sourced from the issuances of debt at the short end of the domestic market.

#### **2025 Petroleum Receipts and Utilisation Projection**

- 308. Mr. Speaker, consistent with the First Schedule (Section 17) of the PRMA (Act 815) as amended, the Benchmark price for 2025 has been calculated as a seven-year moving average of prices at US\$74.70 per barrel.
- 309. Mr. Speaker, the gas price for 2025 is projected at US\$7.11 per MMBtu, estimated as a seven-year moving average in line with the PRMA.

#### **2025 Petroleum Benchmark Output**

- 310. Mr. Speaker, the 2025 Benchmark crude oil output is projected to be 46.35 million barrels (126,994.49 barrels of crude oil per day), based on a three-year simple average of each producing field's actual and projected outputs in line with the PRMA. The Ghana group share (liftings) of the total Benchmark crude oil output projection (46.35 million barrels) is 9.20 million barrels consisting of:
  - i. royalty volume of 2.56 million barrels; and
  - ii. carried and participating interest volume of 6.64 million barrels.
- 311. Similarly, the Benchmark gas output, has been estimated at 118.14 trillion btu for 2025.

#### **2025 Total Petroleum Receipts**

2 Benchmark Production -crude oil (mn bbl)

- 312. Mr. Speaker, the projected petroleum receipts for 2025 is US\$1,011.36 million. The total petroleum receipts are made up of Royalties (US\$191.52 million), Carried and Participating Interest (US\$495.92 million), Corporate Income Tax (US\$319.70 million) and Surface Rentals (US\$4.22 million) as shown in Table 36.
- 313. Of the total receipts of US\$1,011.36 million, US\$192.67million has been programmed for the National Oil Company (GNPC) in respect of the equity financing cost (US\$139.15 million) and share of the net Carried and Participating Interest (US\$53.52 million) as shown in Table 36.

Table 36: 2025 and Medium-Term Projected Petroleum Receipts (US\$Mn)

Table 30. 2023 and Medium Term Projected Petroleum Receipts (03\$1411)					
SRN	Items	2025	2026	2027	2028
1	Total Petroleum Receipts	1,011.36	1,159.66	1,209.33	1,232.25
2	Royalties	191.52	198.99	196.43	188.86
2.1	o/w Crude Oil	191.52	198.99	196.43	188.86
3	Carried and Participating Interest	495.92	516.22	510.11	490.56
3.1	o/w Crude Oil	495.92	516.22	510.11	490.56
4	Corporate Income Tax	319.70	440.20	498.54	552.83
5	Surface Rentals	4.22	4.24	4.24	-
Мето					
1	Price (US\$/bbl)	74.70	78.98	79.21	75.50

Source: MoF

46.35

45.86

45.30

45.91

- 314. Mr. Speaker, the Benchmark Revenue for 2025, which is the total petroleum receipts, net of the programmed receipts for GNPC is estimated at US\$818.69 million. Of this amount, a total of US\$573.08 million representing 70% of the Benchmark Revenue has been allocated to the Annual Budget Funding Amount (ABFA), while the Ghana Petroleum Funds (GPFs) is programmed to receive US\$245.61million.
- 315. The GPFs receipts are distributed between the Ghana Stabilisation Fund (US\$171.93 million) and Ghana Heritage Fund (US\$73.68 million) in the ratio of 70% to 30% in line with the PRMA, as shown in Table 37.

Table 37: 2025 and Medium-Term Petroleum Revenue Distribution (US\$Mn)

SRN	Items	2025	2026	2027	2028
1	Transfer to National Oil Company (NOC)		179.20	167.26	177.19
1.1	o/w Equity Financing	139.15	119.73	106.76	121.89
1.2	o/w 15% share of Net Carried & Participating Interest	53.52	59.47	60.50	55.30
2	Benchmark Revenue (BR)		980.46	1,042.07	1,055.06
2.1	o/w Annual Budget Funding Amount	573.08	686.32	729.45	738.54
2.2	o/w Transfer to the Ghana Petroleum Funds	245.61	294.14	312.62	316.52
2.3	o/w Ghana Stabilization Fund	171.93	205.90	218.84	221.56
2.4	o/w Ghana Heritage Fund	73.68	88.24	93.79	94.96

Source: MoF

316. Mr. Speaker, the medium-term total petroleum receipts are projected at US\$1,159.66 million, US\$1,209.33 million, and US\$1,232.25 million, for, 2026, 2027, and 2028, respectively. This is based on Benchmark price per barrel of US\$78.98, US\$79.21 and US\$75.50 for 2026, 2027, and 2028, respectively. The corresponding crude oil prices and production volumes in the medium-term are shown in the memo items in Table 36 above.

#### **Capping the Ghana Stabilization Fund**

317. Mr. Speaker, the Government will maintain the cap on the Ghana Stabilisation Fund at US\$100 million, in line with Section 23(3) of the PRMA.

# **2025 Debt Policy Objectives and Liability Management**

- 318. Mr. Speaker, in line with the debt management strategy, which focuses on borrowing at a least cost while maintaining a prudent degree of risk, government will actively implement a liability management programme. This is to improve the debt mix and reduce interest cost, thereby managing the risks inherent in the debt portfolio.
- 319. Additionally, the government will reopen the domestic bond market to extend the maturity profile. The reopening will be executed cautiously to establish large-sized benchmarks bonds that will enhance market liquidity.

- 320. To further reduce risk on the debt portfolio, government will build sufficient cash buffers to support effective implementation of the liability management strategies. This will help smoothen the redemption profile and mitigate refinancing /rollover risks associated with the debt portfolio.
- 321. Mr. Speaker, the Government in 2025 and the medium term, will implement liability management operations to manage the risks imbedded in the Eurobond debt portfolio.

# **2025 Public Debt Management Reform**

322. Mr. Speaker, beginning 2025, we will commence the operationalization of Section 37 to 44 of the Public Financial Management Act, 2016 (Act 921) for the first time since the passage of the Act in August 2016 to build sufficient buffers in the Sinking Fund as our landmark reform to manage our public debt.

## **Communication with Market Participants**

- 323. Mr. Speaker, the government will continue to engage actively with investors and market participants, including pension fund managers and insurance companies, through quarterly town hall meetings as well as conference calls and investor presentations.
- 324. Furthermore, government will conduct periodic virtual roadshows to strengthen the investor base and enable local investors to establish a presence in the domestic market. Information on government securities will be made available on the Ministry's website and updated regularly to enhance communication and transparency with market players.

# **ESLA Pic and Daakye Pic**

325. Mr. Speaker, ESLA Plc and Daakye Plc are in the process of winding up. All relevant resolutions have been passed by shareholders and Directors, subject to the final audit and filing of returns with the Ghana Revenue Authority and the Office of the Registrar of Companies.

# 2025 Debt Sustainability Analysis (DSA)

- 326. Mr. Speaker, the DSA is anchored on the medium-term macro-fiscal framework and the IMF-supported programme. Ghana's debt outlook shows a sustainable debt trajectory, albeit a 'high risk of debt distress' in the near term.
- 327. Mr. Speaker, it is expected that upon completion of the external debt restructuring, the indicators of external and public debt will reach the established thresholds over the medium-term, thereby going back to 'moderate risk rating' beyond 2028.
- 328. Mr. Speaker, despite this progress, the heavy reliance on short-term domestic financing, coupled with potential risks from contingent liabilities in State-Owned Enterprises (SOEs) and the energy sector, poses a significant fiscal risk to government.

- 329. Mr. Speaker, to achieve a sustainable debt level, the total limit for non-concessional external borrowing is set at US\$50.0 million in present value terms, in line with the IMF programme.
- 330. Mr. Speaker, Ghana's debt-carrying capacity is assessed as 'medium' performer with 2.7 Composite Indicator (CI) score. Improvement of the CI score to 'strong' performer will raise the DSA thresholds. This will require deliberate efforts by the government in strengthening its policies and institutional frameworks.

#### **Yield Curve (Interest Rates) in 2025**

- 331. Mr. Speaker, I am pleased to report that our government's proactive fiscal management has yielded a significant reduction in treasury bill rates. This achievement is a testament to the positive shift in investor sentiment regarding our country's economic outlook.
- 332. Mr. Speaker, on 7<sup>th</sup> January 2025, we inherited a 91-day treasury bill rate of 28.19 percent. Just two months into this administration, we have successfully reduced this rate to 17.72 percent as at Friday, 7<sup>th</sup> March 2025. This represents a reduction of 1,047 basis points.
- 333. Similarly, on 7<sup>th</sup> January 2025, we inherited a 182-day treasury bill rate of 28.92 percent. We have successfully reduced this rate to 18.97 percent as at Friday, 7<sup>th</sup> March 2025. This represents a reduction of 995 basis points in two months.
- 334. Again, on 7<sup>th</sup> January 2025, we inherited a 364-day treasury bill rate of 30.15 percent. We have successfully reduced this rate to 19.93 percent as at Friday, 7<sup>th</sup> March 2025. This represents a reduction of 1022 basis points in just two months.
- 335. Mr. Speaker, on average, rates have fallen by over 1000 basis points signifying a strong investor confidence, crowding-in the private sector, reduction in the cost of doing business and overall acceptance of the economic policies of the Mahama Administration, ultimately laying the groundwork for sustained macroeconomic stability.

# 2025 Key Initiatives and Outlook for the Ghana Stock Exchange

- 336. Mr. Speaker, the Ghana Stock Exchange (GSE) will continue to support both the government and the private sector in raising capital to foster economic expansion through its Equities and Fixed Income Markets. The GSE, in collaboration with State Interests and Governance Authority (SIGA), will maintain ongoing initiatives to assist State-Owned Enterprises (SOEs) to be listed on the stock market, to enable them raise adequate capital to strengthen their balance sheets.
- 337. The GSE is making significant progress in its demutualization journey. This transformative process aims to convert the GSE from a mutual entity, where it operates as a non-profit organization limited by guarantee, into a Public Limited Company (PLC). This shift will enable the GSE to transition to a profit-oriented structure with shareholders.
- 338. In a bid to enhance accessibility, the GSE, in 2025, intends to introduce market access tools to enable investors, especially individuals, to trade using their phones.

- 339. As part of efforts to implement the Capital Market Master Plan, the Securities and Exchange Commission (SEC), with funding from the African Development Bank (AfDB) under the Capital Market Development Trust Fund Institutional Support Programme, is developing rules for Market Making, Underwriting and Issuing Houses, Securities Lending and Borrowing, Asset-Backed Securities, and Margin Trading.
- 340. Government is taking the necessary steps to operationalise the domestic Credit Rating Agency Ghana (CRAG) to foster a mandatory basic rating framework for financial institutions, promote a credit culture, encourage risk-based lending, and ensure equitable debt pricing.

# **Medium-Term Vision and Policy Objectives**

- 341. Mr. Speaker, the key policy objectives of the Government over the medium-term to work towards our vision are to:
  - i. reduce hardships;
  - ii. ensure macroeconomic stability including bringing down inflation to tolerable levels and stabilising the exchange rate;
  - iii. restore fiscal and debt sustainability;
  - iv. implement bold and ambitious structural reforms;
  - v. restore investor confidence;
  - vi. build a strong foundation for inclusive and sustainable economic growth whilst protecting the poor and the vulnerable;
  - vii. implement revolutionary and transformational policies to create sustainable, decent, and well-paying jobs; and
  - viii. restore good governance and fight corruption.

## **Medium-Term Macroeconomic Targets**

- 342. Mr. Speaker, in line with the government's medium-term policy objectives under the resetting agenda and our commitments under the IMF-supported Programme, the following macroeconomic targets have been set for the period 2025-2028 to restore macroeconomic stability and foster sustainable and inclusive growth whilst protecting the poor and the vulnerable:
  - i **Overall Real GDP** growth is projected to moderate from the estimated 5.7 percent in 2024 to 4.0 percent in 2025 and stabilizing at 5.0 percent from 2026 to 2028. The average growth rate for the 2025-2028 period is 4.8 percent;
  - **Non-Oil Real GDP** growth is projected to moderate from the estimated 6.0 percent in 2024 to 4.8 percent in 2025, 4.7 percent in 2026, rebounding to 5.3 percent in 2027, and easing to 4.9 percent in 2028. This results in an average Non-Oil GDP growth rate of 4.9 percent over the period 2025-2028;

- **End period inflation** is expected to moderate from 23.8 percent in 2024 to 11.9 percent in 2025 and further to 8 percent from 2026 onwards;
- iv The **Primary Balance on commitment** basis is projected to improve from a deficit of 3.9 percent of GDP in 2024 to a surplus of 1.5 percent of GDP in 2025 and remain at a surplus of at least 1.5 percent of GDP from 2026 onwards; and
- v **Gross International Reserve** (including oil funds and encumbered/pledged assets) is expected to cover at least three (3) months of import of goods and services in 2025 and the medium-term.

# **Medium-Term Fiscal Policy Framework**

- 343. Mr. Speaker, the 2025 fiscal framework reflects a bold and decisive effort to restore macroeconomic stability and ensure fiscal and debt sustainability. To this end, the government is undertaking a significant fiscal adjustment of about 5.3 percentage points of GDP—one of the most ambitious in our history. The *primary balance* (*commitment*) is therefore programmed to improve from a deficit of 3.9 percent of GDP to a surplus of 1.5 percent of GDP. This adjustment is necessary to correct the unsustainable fiscal position inherited from the previous administration and to realign our public finances with government's economic recovery objectives.
- 344. Mr. Speaker, we will sustain this momentum over the medium-term, with the primary balance on commitment basis maintained at a surplus of not less than 1.5 percent of GDP from 2026 and beyond. This commitment underscores our resolve to ensure debt sustainability, and create the fiscal space needed for long-term economic growth.
- 345. Mr. Speaker, we believe that the amendment of the Fiscal Responsibility Act, 2018 (Act 982), programmed to be enacted by Parliament alongside the approval of this budget, to include a debt rule and legislate an independent fiscal council to monitor the adherence to fiscal targets, will greatly support the achievement of fiscal targets for 2025 and the medium-term.
- 346. Mr. Speaker, to achieve this fiscal objective, *Total Revenue and Grants* are projected to moderate from 15.9 percent of GDP in 2024 to 16.1 percent in 2025, and further to 16.9 percent by 2028. This steady improvement will be driven by a mix of tax policy measures, strengthened revenue administration, and an improvement in collection efficiency and tax compliance.
- 347. Mr. Speaker, on the expenditure front, the fiscal objective is to reduce *primary expenditure* as a share of GDP to below the 2023 level as part of our commitment to frontload the fiscal adjustment.
- 348. Mr. Speaker, the *primary expenditure* is, thus, projected to decline significantly from 19.8 percent of GDP in 2024 to 14.6 percent in 2025, even lower than the 2023 outturn of 15.6 percent of GDP, reflecting government's commitment to cutting wasteful spending.

- 349. Mr. Speaker, the primary expenditure is projected to rise modestly to 15.4 percent of GDP by 2028, ensuring adequate resources for priority investments, including the **Big Push** initiative, while maintaining fiscal discipline as shown in Table 35.
- 350. Mr. Speaker, the *overall fiscal balance (commitment)* is projected to decline significantly from a deficit of 7.9 percent of GDP in 2024 to 3.1 percent of GDP in 2025 and improve to a surplus of 0.1 percent of GDP by 2028 in line with our medium-term fiscal and debt sustainability objective, despite full resumption of interest payment from 2025 following the completion of the debt restructuring programme.
- 351. Similarly, the *overall fiscal balance (cash)* is expected to improve from a deficit of 5.2 percent of GDP in 2024 to 4.1 percent of GDP in 2025 and improve further to 0.7 percent of GDP by 2028 as shown in Table **35**.

Table 38: Summary of Central Government Fiscal Operations (% of GDP)

	Item	2024 Budget	2024 Rev. Budget	2024 Outturn	2025 Budget	2026 Indicative	2027 Indicative	2028 Indicative
1	Total Revenue & Grants	16.8	17.4	15.9	16.1	16.8	16.9	16.9
2	Domestic Revenue	16.5	17.1	15.7	15.9	16.7	16.7	16.8
3	Tax Revenue (non-oil)	12.9	13.3	12.0	13.0	13.6	13.7	13.9
4	Non-Tax Revenue (non-oil)	1.4	1.5	1.5		1.3	1.3	
5	Oil Revenue	1.4	1.5	1.7	1.2		1.2	
6	Other Revenue	0.7	0.7	0.5		0.5	0.5	
7	Grants	0.3	0.3	0.1	0.2	0.2	0.2	0.2
8	Total Exp. (Commitment)	21.6	21.5	23.7	19.2	17.5	17.3	16.8
9	Primary Exp. (Commitment)	16.2	16.8	19.8		15.3	15.4	
10	Compensation of Employees	6.1	6.2	5.7	5.5	5.6	5.6	
	o/w Wages and Salaries	5.4	5.6	5.1	4.9	4.9	5.0	
11	Use of Goods and Services	1.1	1.2	1.0		0.5	0.6	0.7
12	Grants to Other Gov't Units	3.8	4.0	3.9	3.9	4.1	4.1	4.2
13	Capital Expenditure	2.7	2.8	2.5	2.4	2.6	2.8	
	o/w Domestic	1.7	1.8	1.3	1.5	2.1	2.3	
	o/w Foreign	1.0	1.0	1.2	0.8	0.5	0.5	
14	Other Expenditure	2.6	2.6	2.1	2.4	2.4	2.2	2.0
15	Other Outstanding Expenditure Claims	-	-	4.2		-	-	-
16	Statistical Discrepancy	-	-	-0.3		-	-	-
17	Interest Payment	5.3	4.7	4.0		2.2	1.9	1.4
	o/w Domestic	3.5	4.1	3.4		1.6	1.3	
	o/w Foreign	1.8	0.6	0.6		0.5	0.6	0.5
18	Primary Balance (Commitment)	0.5	0.5	-3.9	1.5	1.5	1.5	
19	Overall Balance (Commitment)	-4.8	-4.2	-7.9		-0.6	-0.4	0.1
20	Arrears clearance (net )	-1.1	-1.1	2.7	-0.9	-1.2	-0.9	-0.8
	o/w Clearance of Arrears	-1.1	-1.1	-3.1	-0.9	-1.2	-0.9	-0.8
	o/w Payables build-up	0.0	0.0	5.7	0.0	0.0	0.0	
21	Overal Balance (Cash)	-5.9	-5.3	-5.2		-1.9	-1.4	
22	Primary Balance (cash)	-0.6	-0.6	-1.2	0.5	0.3	0.5	0.7
	Memorandum items:							
23	Non-oil Domestic Revenue	15.1	15.6	14.0	14.7	15.4	15.4	15.6

Source: MoF

#### **Medium-Term GDP Outlook**

- 352. Mr. Speaker, economic growth in 2025 and the medium-term is expected to be influenced by front-loaded fiscal consolidation and key growth-enhancing programmes within the context of the 24-Hour Economy initiative, while ensuring social protection.
- 353. These interventions include the 'Big Push' agenda, the establishment of the Women's Development Bank, the National Apprenticeship Programme, the 'Adwumawura' Programme, the Digital Jobs Initiative, the Agriculture for Jobs programme, and the Rapid Industrialisation for Jobs Programme.

- 354. Mr. Speaker, in spite of the front-loaded fiscal consolidation programme, the economy is expected to expand over the medium-term with real GDP growing at an average of 4.8 percent over the period (2025-2028).
- 355. Real GDP growth is expected to moderate from 5.7 percent in 2024 to 4.0 percent in 2025 largely on account of the fiscal consolidation and the base effect. Real GDP growth is expected to rebound to around 5.0 percent from 2026 to 2028.
- 356. Mr. Speaker, the anticipated impact of some key growth-enhancing initiatives mentioned earlier, is expected to improve these growth projections over the mediumterm.
- 357. The details of projected real GDP growth for all the sectors and their sub-sectors are presented in Appendix 1C.
- 358. Mr. Speaker, Non-Oil Real GDP growth is projected to moderate from an estimated 6.0 percent in 2024 to 4.8 percent in 2025, declining to 4.7 percent in 2026, and an average growth rate of 4.8 percent from 2026 to 2028 as shown in Figure 13.

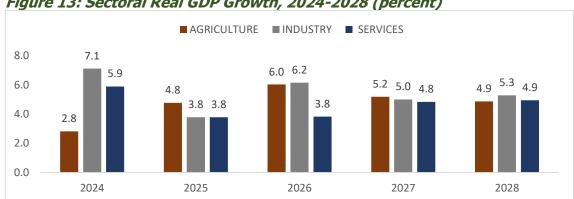


Figure 13: Sectoral Real GDP Growth, 2024-2028 (percent)

Source: MoF

## **Medium Term Debt Strategy**

- 359. Mr. Speaker, the medium-term debt management strategy proposes an appropriate financing mix to guide the gross borrowing for the period 2025-2028 to achieve the debt management objectives as stipulated in Section 57 of the PFM law. The objectives include ensuring that the financing needs of government are met on a timely basis with lower borrowing costs, consistent with a prudent degree of risks, and development of the domestic debt market. The 2025 financing strategy aligns with these objectives.
- 360. Mr. Speaker, the strategy for public debt management over the medium-term is strongly hinged on debt sustainability analysis, and the reform measures outlined under the IMF-supported programme.
- 361. Mr. Speaker, on the domestic front, government will continue issuing T-bills to raise funds to meet the borrowing requirement and build buffers for debt management operations.
- 362. Additionally, the strategy proposes the issuance of medium-term bonds and reopening of the DDEP bonds, to reduce refinancing/rollover risks. External financing for 2025 will come mainly from the IMF-ECF programme, the World Bank DPO and strict

- disbursement ceilings of US\$300 million on multilateral project loans and US\$250 million on bilateral project loans.
- 363. Mr. Speaker, to promote primary and secondary market activities, the government will implement liability management operations through exchanges and buybacks with a view to minimizing refinancing and rollover risks, build benchmark size bonds to increase liquidity, facilitate market-making on the secondary market, and build cash buffers to support debt management operations.
- 364. In 2025, Government will deepen the PDs and BMS systems to support the development of the domestic debt market.

# **Outlook for Monetary and External Sectors**

- 365. Mr. Speaker, in the medium-term (2025-2028) we expect a moderate expansion in the Bank of Ghana's balance sheet. Base money growth in 2025 and over the medium term will be driven mainly by growth in NFA (gold and forex purchase operations) of Bank of Ghana on account of a net build-up in foreign reserves as external financing conditions improve following Ghana's program with the IMF. The slowdown in base money growth is expected to provide an anchor to money supply growth and help contain inflationary pressures in the economy.
- 366. Mr. Speaker, the external sector outlook for 2025 is positive and favourable. The expected improved performance will be driven by strong performance in the gold sector, higher remittance flows, and high commodity prices. The sector is projected to improve further on the back of commitment to implement policies and reforms under the IMF-supported Programme, which will help restore investor confidence and improve FDI flows.
- 367. In the medium term, initial projections point to a further improvement in the external sector position. This will be driven by improved earnings from gold exports, higher remittances flows, and higher official capital disbursement. Commitment to continue to implement the ongoing IMF-supported Program and reforms to forge macroeconomic stability and debt sustainability will restore investor confidence resulting in further improvement in FDI flows.

# SECTION 5: KEY POLICY INITIATIVES AND RESOURCE ALLOCATION

- 368. Mr. Speaker, the key policy interventions to support the economic transformation and job creation agenda include the following:
  - roll out the equivalent of a \$10 billion "Big Push" policy for strategic infrastructural development to open up the country and drive sustainable economic growth and transformation;
  - ii. establish the Ghana Gold Board as an anchor for foreign exchange mobilisation, reserve accumulation, currency and price stability;
  - iii. stabilise the Ghana Cedi and macro-economy through an urgent economic recovery programme to shore up our foreign reserves. In addition, develop a deliberate policy to build economic buffers through external reserves to cushion the Ghana Cedi;
  - iv. implement an Economic Transformation Agenda (ETA) underpinned by structural reforms anchored on promoting modernised agriculture, agribusiness and value addition for import substitution, exports and job creation;
  - v. complement monetary policy with fiscal and real sector policies to reduce inflation. Food inflation will be reduced through the Agriculture for Economic Transformation Agenda (AETA);
  - vi. undertake key structural reforms to support inclusive economic growth, fiscal and debt sustainability, sound public financial management, efficient public service delivery and good governance;
  - vii. restructure the Bank of Ghana to strengthen its independence and operational efficiency to deliver on its price, financial stability and development mandate more effectively;
  - viii. enhance social protection through the introduction of various social intervention programmes to complement existing programmes to alleviate the current economic hardships and protect the vulnerable.
- 369. Mr. Speaker, the following key initiatives will be implemented, from 2025 and the medium-term, to support the transformation and job creation agenda:
  - i. **The 'Big Push'** agenda involving the roll out a \$10 billion for rapid infrastructure development to continue our legacy of massive infrastructure development for job creation.
  - ii. **24-Hour Economy** aimed to stimulate economic growth by enabling an environment for businesses and institutions to operate 24/7 in three shifts of eight hours each to boost production, promote productivity, and generate well-paying jobs. We will be presenting the policy to Parliament in due course for consideration.
  - iii. **The Ghana Gold Board (GOLDBOD).** Mr. Speaker, we are establishing the Ghana Gold Board (GOLDBOD) and its primary objective will be to support foreign exchange inflows and gold reserve

- accumulation for national benefit. To achieve this, the GOLDBOD shall regulate, oversee, monitor and undertake the purchasing, assaying, refining, exporting, selling and other related activities concerning the gold resources of Ghana.
- iv. **Women's Development Bank**, a special-purpose bank to support women-owned and women-led businesses with low-interest loans and other tailored financial services and products on very flexible terms.
  - v. **National Apprenticeship Programme** aimed at generating selfemployment by providing free technical and vocational training for young people in various crafts. Trained apprentices will be issued with appropriate certification and supported with start-up capital and equipment to set up businesses.
  - vi. 'Adwumawura' Programme, a unique business start-up policy aimed at facilitating the creation, tracking and mentoring of a minimum of 10,000 businesses, with a special focus on young people.
  - vii. **Digital Jobs Initiative,** a US\$3 billion investment in partnership with the private sector to leverage ICT for the creation of jobs through a number of programmes including One Million Coders Programme, Regional Digital Centres (modelled on the Accra Digital Centre), a \$50 million FinTech Growth Fund and the establishment of Zonal ICT Parks.
- viii. **Agriculture for Jobs** aimed at implementing innovative policies and strategic investments to modernise agriculture and make it attractive, thereby improving food security and creating jobs.
  - ix. **Rapid Industrialisation** for Jobs through the implementation of an accelerated plan to promote value addition for domestic consumption and export. Strategic industries that will support this initiative include the Set-up of Agro-Industrial Zones in all regions, establishing miniprocessing plants for cassava, tomatoes, fruits and other commodities, establishing cocoa processing factories in cocoa-growing regions, establishing cashew processing factories in the Bono, Bono East and Ahafo regions, revamping the textile and cotton-allied industry, revamping of the collapsing poultry industry, promote the establishment of factories for brewing local beer in the Upper East, Upper West and other northern regions.
  - x. **Public Sector Employment** through critical public sector recruitments based on our comprehensive Human Resource Gap Analysis in line with international best practices and the demands of the 24-hour Economy; and
- xi. The creation of **National Employment Trust** to manage an investment fund that operates professionally on market principles to de-risk and mitigate risk in areas that traditional banks do not ordinarily venture into but have high growth and job potential.
- xii. Free Primary Healthcare;
- xiii. the Ghana Medical Care Trust (MahamaCares);

- xiv. No-Academic-Fee policy for all first-year students in public tertiary institutions (No-Fee-Stress Initiative);
- xv. Free Tertiary Education for Persons with Disability (PWDs)

## **Ghana Labour Export Programme**

- 370. Mr. Speaker, beginning this year we will formalize the export of Ghanaian labour to other countries. This will ensure a structured and beneficial system for Ghanaian workers seeking employment abroad and create safer, legal pathways for them to work in foreign countries while protecting their rights and welfare.
- 371. This will also reduce illegal migration, prevent worker exploitation, and maximize the economic benefits of remittances and boost foreign exchange earnings.

# 2025 Allocations to Key Policy Initiatives and Interventions

- 372. Mr. Speaker, we will provision a cedi equivalent of US\$279 million as a revolving fund for the Ghana Gold Board (GOLDBOD) to be able to purchase and export at least 3 tonnes of gold per week from small scale miners.
- 373. Mr. Speaker, we have allocated GH¢13.85 billion for the Big Push Programme.
- 374. Mr. Speaker, an amount of GH¢499.8 million has been allocated for the No-Academic-Fee policy for all first-year students in public tertiary institutions under the 'No-Fees-Stress' initiative.
- 375. Mr. Speaker, we have allocated GH¢292.4 million to commence the distribution of free sanitary pads to female students in primary and secondary schools.
- 376. Mr. Speaker, the main concern about the sustainability of the Free Senior High School Programme has been the absence of a dedicated source of funding. This concern has now been resolved by the uncapping of the Ghana Education Trust Fund (GETFund), freeing resources for the full funding of the Free Senior High School education and Free Tertiary Education for Persons with Disability (PWDs).
- 377. Consequently, the Capping and Realignment Act will be amended to uncap Ghana Education Trust Fund (GETFund) and amend the GETFund Act to provide for full funding of the Free Senior High School education.
- 378. Mr. Speaker, we have uncapped the Ghana Education Trust Fund (GETFund) to provide adequate and dedicated funding for the Free Senior High School Programme and the, in addition to its core mandate.
- 379. Mr. Speaker, aside the uncapping of GETFund, we have also absorbed the debt service, made up of interest and principal, from the Daakye bond GETFund contracted.

- 380. Mr. Speaker, we have also allocated an amount of GH¢564.6 million for comprehensive provision of curricula-based textbooks covering the following:
  - i. four (4) sets of KG books and workbooks for about 2.8 million learners;
  - ii. four (4) sets of primary textbooks for 800,000 learners; and
  - iii. nine (9) sets of JHS 3 textbooks for 540,000 learners.
- 381. Mr. Speaker, under the School Feeding Programme, budgetary provision has been increased from GH¢1.344 billion to GH¢1.788 billion in 2025, representing an 33% increase. The allocation for 2025 reflects an increase in the feeding cost per meal per child per day from GH¢1.50 to GH¢2.00, representing 33.3%.
- 382. Mr. Speaker, the Capitation Grant has been allocated GH¢ 145.5 million, up from GH¢84 million in 2024, an increase of 73.2% over the previous year's allocation.
- 383. Mr. Speaker, we have also allocated GH¢203 million for the payment of the Teacher Trainee allowances and another GH¢480 million for Nursing Trainee allowances.
- 384. Mr. Speaker, we have uncapped the National Health Insurance Levy (NHIL). An amount of GH¢9.93 billion has been programmed for the National Health Insurance Scheme (NHIS) for;
  - i. claim payments;
  - ii. essential medicines;
  - iii. vaccines payments;
  - iv. bridging of the USAID financing shortfall;
  - v. the Free Primary Healthcare; and
  - vi. the Ghana Medical Care Trust (MahamaCares); among others.
- 385. In 2025, Government will continue to implement reforms and increase budgetary allocations to enhance the implementation of the four targeted social protection programmes, namely NHIS, the LEAP Programme, the School Feeding Programme, and the Capitation Grant.
- 386. Mr. Speaker, under the LEAP programme, benefits will be indexed to inflation and the number of beneficiary households will be increased from 350,000 to 400,000 from July 2025. The allocation for LEAP benefits has also been increased by 30.8% from GH¢728.8 million to GH¢953.5 million in 2025.
- 387. Mr. Speaker, we have also uncapped the Road Fund. An amount of GH¢2.81 billion has been programmed for the Ghana Road Fund to be used solely for road maintenance. This represents an increase of 155.5% over the 2024 allocation of GH¢1.1 billion.
- 388. Mr. Speaker, we have allocated an amount of GH¢7.51 billion to the District Assembly Common Fund (DACF). In accordance with our decentralization policy objective, we propose to Parliament that a minimum of 80% of the funds should be sent directly to

- the District Assemblies to spur economic growth at the district level and deepen decentralization.
- 389. Mr. Speaker, it is worth noting that this is in stark contrast to what has happened to the District Assembly Common Fund (DACF) in recent years where less than 50 percent of the released amount to DACF goes to the District Assemblies, with a significant portion spent at the center.
- 390. Mr. Speaker, we have allocated an amount of GH¢1.5 billion for Agriculture for Economic Transformation Agenda (AETA) of which Feed Ghana Programme, Ghana Grains Development Project, Vegetable Development Project and Nkoko Nkitinkiti are all key components.
- 391. Mr. Speaker, we have also allocated GH¢51.3 million as seed fund for the establishment of the Women's Development Bank.
- 392. Mr. Speaker, we have also allocated GH¢300 million to the National Apprenticeship Programme.
- 393. Mr. Speaker, we have also allocated GH¢100 million to the 'Adwumawura' Programme.
- 394. Mr. Speaker, for the National Coders Programme, we have allocated GH¢100 million.
- 395. Mr. Speaker, an amount of GH¢100 million has been allocated for the payment of monthly allowance to all Assembly Members.

# **SECTION 6: SECTORAL PERFORMANCE AND OUTLOOK**

#### Introduction

- 396. Mr. Speaker, the Theme "Resetting the Economy for the Ghana We Want" the implementation of prudent and sustainable programmes and interventions that drives inclusive growth and robust job creation across the country.
- 397. The Medium-Term National Development Policy Framework (MTNDPF 2022-2025) is being implemented through the plans of sector Ministries, Departments and Agencies, as well as District Assemblies. This section, therefore, highlights the performance of the sectors in 2024 with regard to the implementation of the MTNDPF 2022-2025 and provide the outlook for the MDAs in line with the Executive Instrument (E.I. 1, 2025) and the State of the Nation (SONA) as presented by H.E. The President on the 27<sup>th</sup> of February, 2025.
- 398. The 2025 Budget introduces transformative sectoral programmes and projects designed to stimulate economic growth and development. These strategic initiatives includes:
  - i. implementing the "Adwumawura" programme
  - ii. the "Teacher Dabre Initiative"
  - iii. the "Poultry Farm to Table" and "Nkoko Nkitinkiti" Projects;
  - iv. MahamaCares;
  - v. E-okada; and
  - vi. One Million Coders Project.

#### **Administration Sectors**

- 399. The main focus of the Administration Sector is to ensure effective democratic governance, public financial management, local governance administration, public accountability, public policy management, as well as good international relations, development communications, and civil society engagement.
- 400. The programmes in this sector aim to achieve the SDGs 1,3,4,6,8,10,12,16, and 17, and Africa Union (AU) Agenda 2063 Goals 2,11,12,13,15,19 and 20.

# **Office of Government Machinery**

- 401. Mr. Speaker, the Office of Government Machinery (OGM) exists to provide accountable, transparent, managerial, technical, and administrative services to the Presidency and other stakeholders for the attainment of the government's development agenda of improving the quality of life of all Ghanaians.
- 402. Mr. Speaker, the Cabinet Secretariat organised 16 meetings and 2 Cabinet retreats, received 43 Cabinet memos, produced 52 reports on Cabinet decisions out of which 14 were submitted to Parliament.

- 403. Mr. Speaker, the National Identification Authority enrolled 18,559,948 Ghanaians onto the National Identity Register (NIR) and issued 17,230,739 Ghana Cards to Ghanaians aged 15 years and above. Additionally, 394 Ghanaians living abroad were registered whilst 200,459 foreigners legally residing in Ghana were enrolled and issued with Non-Citizen Identity Cards.
- 404. The Authority increased its premium registration centres from 5 to 10 covering Ashanti, Bono, Bono East, Eastern, Greater Accra (2), Northern, Volta, Western, and Western North Regions. In 2025, the Authority will continue to provide identity verification services to NIA user agencies and add services including the registration of about 10,000 refugees and asylum seekers, as well as the registration of Ghanaians in places of detention (prisons, mental hospitals/asylums).
- 405. Mr. Speaker, Ghana Investment Promotion Centre registered 140 new projects with foreign participation. The estimated value of the newly registered projects was US\$651.72 million. The Foreign Direct Investment (FDI) component of this value was US\$617.61 million, and local Investment component was US\$34.11 million. The total of 49 joint venture projects were created with a total estimated job of 15,328.
- 406. Mr. Speaker, the Regulatory Services review of the 2024 Internal Audit reports by the Internal Audit Agency identified systemic control weakness with regard to procurement, cash management and payroll. The infractions captured in internal audit reports relate to non-compliance with various laws and regulations as well as control weaknesses associated with the operations of the covered entities involved.
- 407. Mr. Speaker, the Internal Audit Agency in collaboration with the Audit Committees and the Internal Audit Units worked effectively across the public sector to implement recommendations from Audits leading to a 32 percent reduction of annual irregularities reported by the Auditor-General in 2023 over that of 2022. This translated to a savings of over GH¢5.2 billion to the State.
- 408. Mr. Speaker, the Internal Audit Agency in 2025 will:
  - Publish names of public institutions failing to submit relevant quarterly internal audit reports required by the PFM Act, 2016 (Act 921);
  - ii. Conduct nationwide payroll audit in accordance with the Ministry of Finance expenditure rationalization measure in eliminating ghost names from the public sector payroll; and
  - iii. Facilitate a revision of the guidelines on effective functioning of Audit Committees to rationalize the restructuring and make the audit committees viable, functional and effective.
- 409. Mr. Speaker, the Ghana Aids Commission reached out to 65,226 persons with HIV prevention messages. The Commission distributed 39,217,052 condoms for HIV AIDS prevention and conducted HIV awareness campaigns through media and community engagements. In addition, the Commission tested 836,251 persons to determine their HIV status and assisted 2,126 Persons Living with HIV (PLHIV) to enroll or renew membership on the NHIS. HIV prevalence among young people (15-24 years), a proxy

- for new HIV infections, is estimated at 0.67 percent. The results projects HIV prevalence to reduce from 1.66 percent to 1.54 percent by end 2025.
- 410. In addition, new infections and AIDS-related deaths are projected to decrease within the same period due to increased uptake of Anti-Retroviral Treatments (ART) services. This reduction in new infections and AIDS deaths is expected to lead the country to achieve epidemic control. In 2025, the Commission will continue to implement interventions to reduce the rate of infections and support PLHIV to access the Anti-Retroviral Treatments.
- 411. Mr. Speaker, the Development Authorities undertook various projects across the country, some of which includes the:
  - Construction of 20-seater water closet in Assin Odumase in the Assin South Constituency;
  - ii. Construction of ICT centre at Kpedze Awlime in Ho West Constituency;
     Construction of 1No. 3-Unit classroom block in Jato Kparekpare in the Nkwanta North Constituency; and
  - iii. Mechanised Water Systems in 448 communities/institutions were completed and 50 Rural Markets are under construction in various constituencies in the Northern belt.
- 412. Mr. Speaker, to improve the quality of life in slums, Zongos and Inner-Cities, 36No. six-unit classroom blocks, 7No. ten-unit institutional toilets, 3No. community sports and recreational parks (all at various stages of completion), and provision of tuition grants to 80 brilliants but needy Zongo students in tertiary institutions.

#### Office of the Head of Civil Service

- 413. Mr. Speaker, the Office of the Head of Civil Service (OHCS), completed the review of Civil Service Act, 1993 (PNDCL 327) and Interim Regulations, 1960, LI 47 and submitted to cabinet for consideration. As an implementing partner for National Anti-Corruption Action Plan (NACAP), the Office prepared and submitted to the Commission on Human Rights and Administrative Justice (CHRAJ), the 2024 Composite OHCS NACAP Action Plan and the 2023 NACAP annual report. In addition, the Office sensitised 170 staff on the topics: The Role of Technology in Enhancing Transparency in Work Processes and Strengthening Accountability in Ghana's Civil Service Strategies for Combating Administrative Malpractices.
- 414. The Public Records and Archives Administration Department (PRAAD) digitalised 55,259 Archival Sheets and disposed of 8,540 boxes against the target of 50,000 and 2,600 respectively to create more space for records preservation at the National Records Centre.
- 415. Mr. Speaker, the OHCS undertook monitoring exercises in 16 ministries and departments to ensure effectiveness and efficiency in procurement and supply chain systems within the civil service and organised the Annual Procurement and Supply

- Chain Management Summit on the theme, 'Supply Chain as a Catalyst for Climate Accountability, Strategy as Best Practices'.
- 416. In 2025, the OHCS will continue to monitor and assess Procurement and Supply Chain Management (PSCM) activities to ensure value for money. The Office will also organise the 2025 Annual Procurement and Supply Chain Management Summit and train PSCM managers on new trends in the Procurement and Supply Chain management.
- 417. Mr. Speaker, the Office, in partnership with the Scholarship Secretariat and Ritnak Training Institute provided leadership and management training for 2,108 officers in the professional and sub-professional cadre across the civil service. In addition, 10,722 civil service staff were trained in various scheme of services/competency-based training.
- 418. In 2025, the OHCS will roll out the Gender Action Plan to all ministries through the Chief Directors' Performance Agreement (CDPA), expand the Electronic Staff Performance Appraisal Reporting (E-SPAR) system to enroll Directors and Analogous Grades/Heads of Departments and update staff data on the Civil Service Database.
- 419. The Office will also continue the coordination of the transitional activities and realignment of institutions taking into consideration Civil Service (Ministries) Instrument, 2025, E.I. 1 to support the government resetting agenda, review the Civil Service Act 1993, PNDC Law 327 and its accompanying Regulations 1961 to reflect the current operations and functions of the Service with a strengthened service delivery standards.
- 420. Mr. Speaker, the Office will produce the 2024 Civil Service Annual Performance Report, organise the 2025 Civil Service Week Celebration and 2024 Awards Ceremony. In addition, PRAAD will monitor and evaluate records of public service organisations, support disposal of records and carry out periodic fumigation of National Records Centre.

#### **Parliament of Ghana**

- 421. Mr. Speaker, the House held 137 Plenary Sessions, 96 Committee Sittings to consider 896 Papers made up of 93 Committee Reports, 105 Statements, 229 Motions, 18 International Agreements, 31 Auditor-General's Reports, 210 Annual Statements by Audit Committees, and 27 Legislative Instruments.
- 422. A total of 24 Bills were laid before the House and the following were passed into law: Human Sexual Rights and Ghanaian Family Values Bill, 2021; the Ghana Anti-Doping Bill, 2024; Affirmative Action (Gender Equity) Bill, 2024; National Roads Authority Bill, 2023; Ghana Boundary Commission Bill 2024; The Ghana Chartered Institute of Restructuring and Insolvency Practitioners Bill, 2023; National Service Authority Bill; Environmental Protection Bill, 2024; Shippers Authority Bill, 2024; and Ghana Civil Aviation Bill, 2024 among others. The House also passed 13 Resolutions and 11 Instruments entered into force upon the expiry of the constitutional 21 Sitting Days.
- 423. Mr. Speaker, the Public Accounts Committee (PAC) conducted 31 Public Sittings to consider the 2022 Auditor-Generals Reports and made 1,314 recommendations to retrieve misappropriated public funds. In addition, Committees of Parliament undertook 89 monitoring visits to the respective sector institutions to track the progress of implementation of selected projects.

- 424. The Rt. Hon. Speaker, as part of the exercise of Parliamentary Diplomacy and Networking, hosted the following among others:
  - i. The Conference of Speakers and Heads of African Parliaments (CoSAP);
  - ii. The Rt.Hon. Ibrahim Boughali, the Speaker of the Algerian Parliament;
  - iii. Executives of the General Legal Council and the Ghana Bar Association;
  - iv. H.E Chief Fortune Z Charumbira-President of the Pan-African Parliament;
  - v. H.E Adama Bictogo-President of the National Assembly of Cote-D'Ivoire; and
  - vi. H.E Manish Gupta-The High Commissioner of the Republic of India to Ghana;
- 425. Mr. Speaker, Parliament completed the construction of the Office Complex for the Parliamentary Training Institute and the rehabilitation of the Eastern End Fence Wall Project. The conversion of the 2nd floor of the Chamber Block of Parliament into a Museum of Parliament was completed and inaugurated by the Rt. Hon. Speaker A.S.K Bagbin. The Museum was set up to preserve and tell the history of Parliament from the precolonial days to the republics, thereafter, aimed at preserving the Legislative History of Ghana. In 2025, Parliament will continue to discharge all constitutional obligations, including ongoing projects and programmes.

#### **Audit Service**

- 426. Mr. Speaker, in 2024, the Audit Service recovered GH¢30,531,275.29 in unearned salaries, allowances, and other financial irregularities, which were deposited into the 'Auditor-General's Recoveries Account' and transferred GH¢29,500,000.00 into the Consolidated Fund.
- 427. The Service submitted to Parliament, 13 Auditor-General reports for the financial year ending 31st December 2023 before the constitutional deadline of June 30th. Subsequently, 3 additional performance audit reports were submitted. The Service completed 6,181 audits, covering MDAs, MMDAs, educational institutions, public boards, traditional councils, special audits, reviews, and donor-requested audits representing 90.59 percent of the planned audit workload.
- 428. Mr. Speaker, the Service completed and commissioned the construction of 16 districts and three regional audit offices to reduce the Service's infrastructure deficit. In addition, the Service is constructing its regional offices in Kumasi and Tamale, which are 90 percent and 88 percent complete, respectively.
- 429. Mr. Speaker, to ensure transparency and accountability among public office holders, the Service in 2024 received 3,567 Assets and Liabilities Declarations. In 2025, the Service will continue to ensure public accountability and transparency by auditing the public accounts of all public institutions. Further, the Service will leverage its audit operations to recover misappropriated public funds and promote integrity and trust in public officeholders through the Assets and Liabilities Declaration Regime.

#### **Public Services Commission**

- 430. Mr. Speaker, the Public Services Commission organised training workshop for 425 Human Resource Directors and Managers of Public Service Organisations on the theme "Empowering Human Resource Excellence in the Public Sector. The Commission also hosted the inaugural Conference for Women in Leadership in the Public Sector for 296 female Directors from 96 public sector organisations.
- 431. The Commission issued 38 Technical Clearance out of 54 requests, to facilitate recruitment and replacement of staff in the Public Service. The Commission also received 37 petitions, appeals and grievances and resolved 22.
- 432. Mr. Speaker, the Human Resource Management Information System (HRMIS) Reimplementation has "Gone Live" with all 7 modules deployed to the four Central Management Agencies, namely Ghana Education Service, Office of the Head of the Local Government Service, Ghana Health Service and Office of the Head of Civil Service. A total of 96 Public Service Organisations (PSOs) have also "Gone Live" on the HRMIS with approximately 90 percent of staff on GoG Mechanised payroll onboarded.
- 433. In 2025, the Commission will undertake a comprehensive human resource audit across all MDAs/MMDAs, conduct functional review of the HRMIS and develop Organograms and Schemes of Service, among others.

#### **Electoral Commission**

- 434. Mr. Speaker, as part of efforts to conduct free and fair Presidential and Parliamentary elections, the Electoral Commission undertook the following activities among others:
  - i. Exhibited the Voters Register in all 38,622 polling stations;
  - ii. Recruited and trained 254,189 temporary officials for the Registration Exhibition, and Election Exercise;
  - iii. Conducted the Limited Registration Exercise in 268 District offices, 25 Universities and 775 difficult to reach areas;
  - iv. Engaged regularly with stakeholders including CSO's, Peace Council, Security Agencies, Media etc;
  - v. Compiled credible voters register; and
  - vi. Conducted the 2024 Presidential and Parliamentary Elections.
- 435. In 2025, the Commission will conduct Nkoranza North and Nkoranza South District Level Elections, and elections to fill vacancies in 27 Electoral Areas; confirm Metropolitan, Municipal, and District Chief Executives; inspect Political Party offices; and review audited financial reports of the political parties.

# **Ministry of Foreign Affairs**

436. Mr. Speaker, the Ministry of Foreign Affairs continued to facilitate and coordinate Ghana's active engagements within the comity of nations. Some of these engagements include: the 19th Summit of Heads of State and Government of the Non-Aligned Movement (NAM) held in Kampala, Uganda in January 2024; the 37th Ordinary Session of the Assembly of Heads of State and Government of the African Union (AU) in February 2024 in Addis Ababa, Ethiopia; the UN Climate Change Conference held in Bonn, Germany in June 2024; and the 31st Annual Meeting of Afrexim Bank held in Nassau, the Commonwealth of the Bahamas in June 2024.

- 437. To promote international cooperation, Ghana hosted international meetings and conferences namely: the 45th Ordinary Session of the Executive Council in July 2024; the 6th Ordinary Session of the Assembly of Heads of State and Government of the Gulf of Guinea Commission in August 2024; and the Ghana-European Union Partnership Dialogue in May 2024, among others.
- 438. Mr. Speaker, the Ministry renovated several of its landed properties in our missions abroad to enhance Ghana's international image and influence. These included the Chancery Building of the Rome Mission, the Mount House of the London Mission, the Chancery Building of the Seoul Mission, the Residency and Chancery Building of the Nairobi Mission, and the Residency of the Paris Mission. The reconstruction of the A.L. Adu Lodge and the construction of the Ministry of Foreign Affairs Annex Building were also completed and inaugurated.
- 439. Mr. Speaker, the Ministry launched the chip-embedded passports project and initiated measures to enhance passport security, application processes, and administrative efficiency at the various passport offices.
- 440. Mr. Speaker, the Ministry led and participated in economic diplomacy initiatives, including the following:
  - i. The Ghana-Malta Business Forum held in Malta in January 2024 and signed three Memoranda of Understanding (MoUs) on trade and investment; and
  - ii. The 49th International Food Ingredients and Beverages Exhibition (FOODEX) held in Tokyo in March 2024
- 441. The 2nd edition of the Ghana-EU Business Forum in July 2024 leading to the launch of a €32 million Special Measure on Manufacturing and Access to Vaccines, Medicines, and Health Technologies in Africa (MAV+) to support the pharmaceutical industry in Ghana.
- 442. In 2025, the Ministry will participate in statutory meetings of the United Nations, African Union, ECOWAS, the Commonwealth, and other international organizations of which Ghana is a member with the view to enhancing Ghana's international image and influence abroad.
- 443. Mr. Speaker, the Ministry will facilitate and coordinate Ghana's efforts to reinforce cordial and mutually supportive relations with all her immediate and strategic neighbours in West Africa, reinvigorating Permanent Joint Commission for Cooperations (PJCCs) for enhanced good neighbourliness, peace, security and economic development.
- 444. Mr. Speaker, in addition, the Ministry will undertake the following activities:
  - i. Develop and implement a Comprehensive Foreign Policy (CFP) to ensure coherence, coordination, complementarity and synergy in our efforts to meet national development objectives;
  - ii. Develop an economic diplomacy blueprint to serve as a policy guide for foreign service officers in an effort to vigorously pursue government's economic diplomacy agenda;
  - iii. Extend passport application services to the six new regions, namely: Ahafo, Bono East, North-East, Oti, Savannah, and Western North Regions; and
  - iv. Establish one new Mission in Hungary.

# **Ministry of Finance**

- 445. Mr. Speaker, as part of efforts to support Government in achieving economic stability, ensuring the efficient use of public funds and driving National Development, the Ministry of Finance successfully accomplished the following key objectives which are crucial/essential to advancing the nation's goal:
  - i. Implemented the IMF-supported programme by successfully concluding the 2<sup>nd</sup> and 3<sup>rd</sup> Reviews of the programme. This resulted in securing about \$900million from the Fund to support economic reforms; concluded the external debt restructuring programme with Official Creditor Committee and Eurobond Holders;
  - ii. delivered the 2024 Mid-Year Budget and set a clear path to achieving revised targets;
  - iii. prepared and submitted the 2025 Expenditure in Advance of Appropriation to ensure the provision of public services are sustained in the first quarter of 2025.
- 446. Mr. Speaker, in the year under review, the Ministry ensured that all the mandatory reports were prepared and submitted to Parliament in fulfilment of regulatory requirements. By doing this, the Ministry managed to ensure accountability and transparency in the management of public funds.
- 447. Mr. Speaker, to shore up revenue in 2024, various legislations were passed to give effect to the policy measures outlined in the Medium-Term Revenue Strategy. These included amendments to the Income Tax Act, the Value-added Tax Act, the Customs Act, the Excise Duty Act and the Stamp duty Act.
- 448. Mr. Speaker, GRA completed a data cleaning exercise to ensure the accurate capture of taxpayer information to enhance the quality of revenue management and operational reports as part of the IMF programme.
- 449. Mr. Speaker, the Ghana Revenue Authority (GRA) initiated the Electronic Transaction Initiative to reform the VAT systems and the Excise Tax Stamp Policy to improve penetration and yield. As at end 2024, a total of 2,757 taxpayers comprising of large, medium and small taxpayers were enrolled onto the system.
- 450. The Ministry of Finance in collaboration with the Controller and Accountant-General's Department (CAGD) onboarded 287 Internally Generated Funds (IGF) reliant institutions onto the Ghana Integrated Financial Management Information System (GIFMIS). Work on developing a system to collect and monitor IGF collections from Covered Entities also began in 2024.
- 451. Mr. Speaker, the Controller and Accountant-General's Department (CAGD), in collaboration with the National Identification Authority (NIA) integrated 679,821 mechanised GoG employees NIA numbers into the IPPD2 payroll system to prevent the recurrence of unapproved workers on government payroll.

- 452. Mr. Speaker, the Public Procurement Authority (PPA) made significant progress in enhancing transparency, competition, and efficiency in public procurement processes. The mandatory use of Ghana Electronic Procurement System (GHANEPS) for all MDAs resulted in 861 Public Entities (PEs) enrolled and trained on the system. This milestone supports broader efforts to improve expenditure control and prevent arrears clearance.
- 453. Mr. Speaker, the Ghana Statistical Service successfully conducted the second round of the Annual Household Income and Expenditure Survey (AHIES), producing reports on the Labour Force, Income, Expenditure and Poverty (monetary and non-monetary) modules.
- 454. Mr. Speaker, the Securities and Exchange Commission (SEC) has adopted a proactive stance in promoting financial inclusion and innovation by issuing and launching the Crowdfunding Guidelines.
- 455. Mr. Speaker, the performance of both the equity and fixed income markets as reflected in the growth of Assets Under Management (AUM) increased to a record GH¢85.6 billion, representing 27 percent year-on-year increase.
- 456. Mr. Speaker, the Ministry prepared and submitted the 2025 Expenditure in Advance of Appropriation to facilitate the continuity of government operations at the start of the new fiscal year. This ensured that essential services remained unaffected during the first three months of 2025.
- 457. Mr. Speaker, the Ministry, in collaboration with the Office of the Attorney General and Ministry of Justice held sensitization workshops for Chief Directors, Heads of Budget and Finance Units, and Internal Auditors of all Ministries on the Arrears' Clearance and Preventive Strategies and evidentiary requirements for prosecution when breaches occur.
- 458. Mr. Speaker, following the configuration, activation and completion of the User Acceptance Test of the Blanket Purchase Order Module in the Ghana Integrated Financial Management Information System (GIFMIS), all MDAs are required to use the multi-year functionality (Blanket Purchase Order), fully activated on the GIFMIS for all multi-year projects to facilitate compliance within the PFM Act.
- 459. Mr. Speaker, to strengthen Public Investment Management for efficient and effective delivery of public infrastructure and services, the Ministry conducted the second phase of a nationwide stocktaking exercise of investment projects across MMDAs and published the 2024 Public Investment Plan (PIP) as part of the Program-Based Budgeting (PBB) document.
- 460. Mr. Speaker, climate financing is critical for the implementation of programmes to achieve a climate resilient economy. To this end, the Ministry of Finance facilitated the approval of US\$31.6 million, for the Accelerating Solar Action Programme (ASAP) marking a significant milestone in Ghana's clean energy transition. The programme provides concessional finance to bridge financial and technical barriers that hinder widespread solar adoption.
- 461. Mr. Speaker, the Ministry of Finance has commenced a transformation programme to enhance efficiency, reliability, and compliance in its operations and service delivery. These reforms aim to improve data integrity, continue with the reset of the risks mitigation, strategic planning as well as informed decision-making.

- 462. Under the programme, the Ministry is conducting a comprehensive review of Ghana's Public Financial Management (PFM) Framework including its IT infrastructure, legislation and processes. Additionally, the review will also provide a roadmap towards the establishment of a Fiscal Institute, which will serve as a center of excellence for economic governance.
- 463. Mr. Speaker, to complement this and end years of tenancy, the Ministry of Finance has embarked on the construction of a new office building which heralds not just a permanent home, but a transformative step, emphasizing its role as the nation's economic epicenter, dedicated to improving the lives of its citizens.

#### Outlook For 2025

- 464. Mr. Speaker, in line with government reset agenda, the Ministry in 2025 will focus on fiscal discipline, sustainable revenue mobilsation and enhanced private sector growth
- 465. The Ministry will continue to coordinate the implementation of the IMF-supported programme and ensure a successful 4<sup>th</sup> and 5<sup>th</sup> Review to trigger the release of an estimated US\$720 and bolster investor confidence.
- 466. Mr. Speaker, consistent with government's commitment to revenue mobilisation, we will review the Medium-Term Revenue Strategy to align it with current Policy priorities and publish it within the year.
- 467. Additionally, the following drafting instructions on amendments to selected revenue legislations will be submitted to the Attorney-General and Ministry of Justice:
  - i. Amendment of the Exemptions Act, 2022 (Act 1083) to provide exemptions in line with Government's commitments.
  - ii. Draft Regulations to support the Exemptions Act, 2022 (Act 1083);
  - iii. Draft Regulations to the Revenue Administration Act, 2016 (Act 915) to provide general procedures for the work of the Independent Tax Appeals Board and other tax administration procedures.
  - iv. Amendment of the Value Added Tax Regulations (LI 2255) to update the list of exempted raw materials for the pharmaceutical industry and exempted imported essential medicines
  - v. Amendment of the Customs Act, 2015 (Act 891) to provide for concessions for domestic manufacture of two-wheeled and three-wheeled electric vehicles within the ambit of the Automotive Development Programme.
  - vi. Amendment of the Fees and Charges Miscellaneous Provisions Regulations (LI 2481) to update the list of fees and charges for selected Covered Entities.
- 468. Mr. Speaker, the Ministry will work with Covered Entities to ensure that expenditures from retained Internally Generated Funds (IGF) are in line with the approved annual Appropriations. The use of GIFMIS will be strictly enforced to bring efficiency and transparency in revenue collection, accounting and reporting to reduce revenue leakages.
- 469. Mr. Speaker, the Ghana Revenue Authority will develop digital solutions to drive insights, data security and Business Intelligence to improve revenue administration and service delivery. Additionally, GRA will embark on a sustained tax education campaign over the next 2-3 years, to ensure improvement in compliance and tax revenue mobilisation.

- 470. Mr. Speaker, Government will establish the Women's Development Bank to provide low-interest loans and tailored financial services to support businesses owned and led by women. To achieve this, a seed amount will be allocated as initial funding.
- 471. Under its Transformation Programme, the Ministry of Finance will commence the implementation of the conclusions of the review in 2025. Key activities to be prioritised include the overhaul of the PFM IT infrastructure, amendment of the PFM Act and addressing the skill gaps within the Ministry.
- 472. Mr. Speaker, the Ministry in 2025 will strengthen the State Interests and Governance Authority (SIGA) to enforce rigorous corporate governance standards, monitor performance, and implement robust accountability mechanisms across all SOEs.
- 473. Mr. Speaker, in 2025, the Public Private Partnership (PPP) Plan will be updated and aligned with the National Development Goals, operationalise the Viability Gap Facility, as well as facilitate the development activities of the Integrated Bank of Projects (IBP) with key stakeholders.
- 474. The Ministry will prepare and issue comprehensive Budget Implementation Instructions for the 2025 Budget to guide all covered entities in the implementation of their approved budget as well as develop the inter-governmental fiscal framework (IGFF 2025-2029) to improve fiscal decentralisation reforms.

# **Fiscal Discipline**

- 475. Mr. Speaker, to ensure effective enforcement and accountability by the Government in respect of the budget commitment control measures, the Ministry of Finance's PFM Compliance Desk shall review the level of compliance on commitment control, strict adherence to Procurement through the GHANEPS and timely submission of reports by Covered Entities.
- 476. The Ministry will also publish a PFM Commitment Control Compliance League and also make recommendations for sanctions to be applied by the Hon. Minister of Finance by offenders in furtherance of sections 96 to 98 of the PFM Act 2016 (Act 921).

#### **Compensation of Employees**

- 477. Mr. Speaker, Government is committed to reducing unemployment in the country through programmes aimed at providing Ghanaians with employable skills in the areas such as agriculture, youth development, communication, apprenticeship among others.
- 478. In 2025, Government will implement the following measures to keep the wage bill within sustainable levels:
  - Consistent with our fiscal consolidation agenda, Government will rationalise public sector payroll through headcounts and biometric registration, among others.

- ii. Heads of Services and public institutions are to undertake internal restructuring to place staff in understaffed areas and undertake training to reskill or upskill others.
- 479. All MDAs are to collaborate with the Public Services Commission to:
  - review their promotion policies to make it more competitive and allow it to be done within budgetary constraints;
  - ii. review their Study Leave policies with Heads of Payroll Processing Systems of MDAs and MMDAs required to input of future termination date for staff on study leave;
  - iii. **establish succession planning schemes** to reduce the prevalence of extension of contracts and post-retirement contract in the Public Sector;
  - iv. **establish continuous professional development programmes**, (with emphasis on internal and online learning) focusing on upskilling employees to meet the evolving demands of Government and the world of work, and reduce the cost associated with employment of consultants
- 480. Warrants will be issued quarterly for the payment of compensation of all public sector workers on Government payroll with requests for additional budget accompanied with justifications.
- 481. Institute a moratorium on adjustments in remuneration of all Sub-vented Agencies whose levels are above the SSSS levels for 2025 to reduce the disparities between analogous grades in the Public Sector.
- 482. Conduct periodic head count in public institutions.
- 483. Place a moratorium on the review of enabling Acts of public institutions as relates to conditions of service of staff.

#### **Medium-Term**

- 484. Revisit the full implementation of the law on the Unification of Pensions to allow for a holistic reform in Pensions to address the problem of inequities in pensions/gratuities in the public sector.
- 485. Dialogue with Social Partners to come up with a legal framework to consolidate or repeal enabling Acts/ conflicting laws on conditions of service for public sector workers
- 486. Resuscitate the policy of weaning off financially sufficient sub-vented agencies, whilst also strengthening the institutions with oversight responsibility.

- 487. Complete work on the revision of the Single Spine Pay Policy to quell the incessant agitations of Organized Labor with special emphasis on linking pay to productivity. This will reduce the wage overruns emanating from ad-hoc reviews in conditions of service, fuelled by the in-year labour agitations. Public institutions have exploited this weakness by staging protests to agitate for enhancement in their conditions of service, a backdoor way of increasing their consolidated salaries.
- 488. Institute a biennial labour dialogue between Labour, Ghana Employers Association and Government on labour related issues to come up with solutions on wage issues.
- 489. Ensure that all public institutions (such public universities, the Ghana Police Service and Parliamentary Service are migrated onto the IPPD to ensure efficiency in payroll management.
- 490. In 2025, the Ministry will facilitate the development of the Integrated Bank of Projects (IBP) and develop the 2025 Public Investment Plan for the 2025 Budget. The Ministry will also prepare the PPP Plan in line with National Development Goals for publication and submit the 2024 Annual PPP Report to Parliament. Furthermore, the National Asset Management Framework will be finalized for Cabinet approval and carry out sensitization on the National Asset Management Policy.
- 491. In 2025, the Ministry will take steps to enhance transparency in public debt management by ensuring the timely publication of debt-related reports, enhance the Commonwealth Meridian Debt Management System to streamline debt data reconciliation, analysis and reporting, in addition to facilitating the timely updates on Ghana's sovereign credit rating.
- 492. Mr. Speaker, to facilitate the timely repayment of both domestic and external debt maturities, we will take steps to strengthen financial buffers in the Sinking Fund and adopt prudent debt management practices. 2024 performance required.

#### **Ministry of Local Government, Chieftaincy and Religious Affairs**

- 493. Mr. Speaker, to expand the academic programmes and infrastructure for world class learning, the Ministry of Local Government, Chieftaincy and Religious Affairs, through the Institute of Local Government Studies, introduced eight new programmes (7 MSc, 1 BSc). In addition, the Ministry completed 2No. 80 bed executive hostel and 1No. conference centre and laboratory in Accra and Tamale campuses respectively.
- 494. In 2025, the Ministry will conduct orientation and training for newly appointed Chief Executives and Assembly Members. In addition, the Ministry will establish the Royal Academy of Chiefs and Traditional Authorities (RACTA) as a centre of excellence to build the capacity of chiefs, queen mothers and Judicial Committees in contemporary local governance and development and relay and promulgate the University of Local Governance and Development Bill, 2024 towards the grant of a Presidential Charter.
- 495. The Ministry under the Gulf of Guinea Northern Regions Social Cohesion (SOCO) Project will disburse an additional GH¢315m to 6 RCCs and 48 MMDAs for various subproject implementation, complete 618 social and economic infrastructures and 60 markets, provide 1,500 producer groups, comprising 45,000 individuals with financial and technical support and execute 96 youth engagement and social cohesion activities.

- 496. Mr. Speaker, Government is committed to paying modest allowances to assembly members to enhance their capacities and to equip them with resources to monitor the implementation of all programme and projects within their electoral areas.
- 497. Mr. Speaker, to improve the productive capacity of the extreme poor, the Ministry under the Ghana Productive Safety Net Project (GPSNP), disbursed an amount of GH¢53.87 million as startup grants to 21,547 beneficiaries under the Productive Inclusion (PI) component of the project and GH¢125.22 million as unskilled labour wage to 46,324 Labour Intensive Public Works (LIPW) beneficiaries.
- 498. Mr. Speaker, the Ministry under the Greater Accra Resilience and Development (GARID) Project, designed to improve flood risk and solid waste management in the Greater Accra Region, disbursed GH¢ 8,256,170.00 to the 17 beneficiary Metropolitan and Municipal Assembly (MMAs).
- 499. To support the implementation of Integrated Social Services (ISS), a total amount of GH(5,129,000.00 was transferred to beneficiary MMDAs for social and child protection activities. The Ministry will enroll additional 20 MMDAs on the Integrated Social Services (ISS) and disburse funds to 200 beneficiary MMDAs for the implementation of their Annual Action Plans.
- 500. In 2025, the Ministry will continue the implementation of the Productive Inclusion, Labour-Intensive Public Works and Project Management components of the GPSNP2 to provide a total of 60,000 beneficiaries with training and grants for productive enterprises. In addition, the GPSNP2 will reach a total of 95,000 beneficiaries through LIPW interventions by the delivery of Small Earth Dams, Climate Mitigation Plantations and Feeder Roads.
- 501. The Ministry will also continue the implementation of ongoing infrastructure projects under the Coastal, Middle and Northern Belt Development Authorities and the Zongo Development Fund under the Infrastructure for Poverty Eradication Programme (IPEP).
- 502. Mr. Speaker, the Births and Deaths Registry registered a total number of 560,160 births, representing 76.7 percent of estimated 730,426 births and 49,589 deaths were registered representing 35.3 percent of estimated 140,566 deaths. In 2025, the Registry will register 693,852 births and 78,909 deaths as well as build capacity of 16 Regional Registrars in statistical planning, strategy development and supervision.
- 503. In 2025, the Land Use and Spatial Planning Authority (LUSPA) will embark on 20 public sensitisation exercises of land use and spatial planning issues, finalise revision of the National Zoning Regulations and Planning Standards as well as the manual for the preparation of spatial plans.
- 504. Mr. Speaker, the Ministry will inaugurate 15 traditional councils, continue the construction of office complexes for the Houses of Chiefs in the six newly created regions, undertake training for traditional authorities on judicial processes and adjudication, and gender-based issues. In addition, the Ministry will continue with conflict resolution and management and hold National Prayer Day.

505. In 2025, the Ministry will undertake the construction of Waste Transfer Station at GAEC and implement community-based solid waste management interventions under the GARID Project. The construction of condominial sewers and wastewater treatment facilities under the Greater Accra Sustainable Sanitation and Livelihoods Improvement Project will be continued. The Ministry will re-introduce the National Sanitation Day.

#### **National Media Commission**

- 506. Mr. Speaker, the National Media Commission will continue media monitoring efforts using the recently deployed Ghana Media Watch App as an enabler technology to address hate speech, incitement and disinformation in the media made up of over 700 radio stations; 100 television channels; 50 newspapers, news portals and social media.
- 507. The Commission will intensify the tracking of incidence relating to the safety of journalists for action by the NMC, Ghana Police Service and the Attorney-General's Department to enable the investigation, arrest and prosecution of perpetrators of media attacks in line with international best practice.
- 508. The Commission will step up regulatory engagements with the Bank of Ghana, the National Communications Authority and other key stakeholders to fight the menace of 'juju' and money doubling on television and other deceptive programmes that adversely impact viewers of television and listeners of radio.

# **National Development Planning Commission**

- 509. Mr. Speaker, the National Development Planning Commission (NDPC) developed and launched the Long-term National Development Perspective Framework, dubbed Vision 2057. The Framework is to provide strategic direction for the medium to long-term to inform the national budget as enshrined in the PFM Act, 2016 (Act 921). A draft policy matrix was completed for the next planning cycle of 2026 to 2029.
- 510. The Commission prepared the 2026-2029 Planning Guidelines to prescribe the content and format of the Medium-term Development Plans and organised a nationwide orientation for technical officers involved in plan preparation. The Commission made efforts to deepen the mainstreaming of climate change into planning and budgeting processes with the development of a toolkit to mainstream biodiversity, using the Natural Capital Accounting (NCA) framework.
- 511. Mr. Speaker, in 2025, the Commission will coordinate the preparation and finalisation of the following strategic documents:
  - The President's Coordinated Programme for Economic and Social Development Policies (CPESDPs), a requirement of Article 36 (5) of the 1992 Constitution; and
  - Medium-term National Development Policy Framework to operationalise the CPESDPs and provide strategic direction for the medium-term development plans of MDAs, RCCs and MMDAs.

#### **Right to Information Commission**

**Institutional Sensitisation Programmes** 

512. Mr. Speaker, the Right to Information Commission conducted sensitisation programmes for 221 public institutions to reinforce proactive disclosure and expedite the process of accessing public information.

- 513. The Commission conducted a nationwide monitoring and compliance exercise across 327 public institutions to assess their level of adherence to the provisions of Right to Information Act, 2019 (Act 989). The monitoring exercise revealed that 222 institutions demonstrated compliance, and 105 institutions found to be non-compliant. Measures were instituted to ensure full compliance by all institutions.
- 514. Mr. Speaker, the Commission continues to employ diverse Alternative Dispute Resolution (ADR) mechanisms to address review applications. As at end 2024, the Commission received 120 applications, 75 were settled, 13 decisions issued and 2 discontinued with 53 applications at various stages of review.
- 515. Mr. Speaker, to decentralise the Commission's services, an additional office was established in Bolgatanga, bringing the total number of regional offices to four (Accra, Kumasi, Sunyani and Bolgatanga). The Commission plans to open additional offices in the Central, Eastern, Northern, Volta, and Western Regions.

#### **Economic Sectors**

- 516. The focus of the Economic Sector is to ensure: a strong and resilient economy; sustainable and reliable energy supply, green transition; industrial transformation and agribusiness; improved science and technology; private sector development, agriculture and rural development; fisheries and aquaculture; and tourism, culture and creative arts.
- 517. Interventions in this sector are also geared towards the attainment of: Sustainable Development Goals (SDGs) 1,2,4,8,9,10,11,12,16 & 17, and the African Union (AU) Agenda Goals 1,4,5,7,9 & 20 through the promotion of productive activities, decent job creation, green transition and inclusive economic growth.

# **Ministry of Food and Agriculture**

- 518. Mr. Speaker, Agriculture for Economic Transformation Agenda (AETA), will be the driving force for modernising agriculture and promoting agri-business to ensure food security, reduce food inflation, boost exports, and create sustainable jobs. The AETA will be implemented through the following broad programmes:
- 519. Mr. Speaker, the Ministry will roll out the Feed Ghana Programme (FGP) to mobilize human and technical resources to boost agricultural production in strategic crops and livestock. The programme will also ensure the participation of institutions such as schools, Faith-Based Organizations, security agencies and public institutions in food production. Home gardening will also be promoted among households across the country.
- 520. Mr. Speaker, in 2024, Government's intervention in the grains sub-sector emphasized the distribution of support to victims of the Akosombo dam spillage, support to victims of the dry spell in northern savannah and the transition zones of the country, the implementation of input credit and related investments. Government procured a total of 180,625.4MT of organic and inorganic fertilizers, 7,553MT of various seeds 381,154 litres of weedicides and 744,000litres of agrochemicals and distributed to 344,930 farmers nationwide.

- 521. Mr. Speaker, government will roll out the Transformational Grains Development (TGD) Project to prioritize the production of maize, rice, soya and sorghum; the Roots and Tubers Development Project (RTDP) for cassava, plantain and yam; the Vegetable Development Project-YEREDUA' (VDP) for tomato, pepper, onion and others; the Livestock Development Project (LDP) for small ruminants and the "Poultry Farm to Table" and 'Nkoko Nkitinkiti' Projects.
- 522. In line with the vision to streamline agricultural activities for greater productivity and better returns on investment, the Ministry will establish 50 units Farmers' Service Centres, in all Regions and strengthen the technical capacities of machinery operators to support farmers, creating a one-stop hub for affordable agricultural services, machinery, equipment, and new technologies.
- 523. The Ministry, under the Transformational Grains Development Project, will procure and distribute 4,000 metric tonnes of maize seeds, 10,000 metric tonnes of rice seeds, 2,000 metric tonnes of soybean seeds and 200 metric tonnes of sorghum seeds. This is expected to increase maize production by 30 percent, rice by 19 percent, soya by 40 percent and sorghum by 9 percent in the immediate to short term.
- 524. Mr. Speaker, to reduce the import bill of vegetables, the Ministry under the Vegetable Development Project ('YEREDUA'), will supply tomato, pepper and onion seeds to farmers and distribute various fertilizers to support vegetable production across the country. In addition, the Ministry will develop green houses and modern infrastructure for controlled-environment farming and provide technical support for existing urban and peri-urban vegetable farmers.
- 525. In 2025, the Ministry under the AgriNext Programme will facilitate access to land banks by young farmers, connect graduates with opportunities in the agricultural value chain and operationalise the institutional commercial farms of the National Service Scheme and Youth Employment Agency. The Ministry will initiate processes to deploy mini processing plants to production enclaves to serve as markets for agricultural produce for primary processing to feed industry. This will make agricultural production a profitable venture for the youth and reduce heavy dependence on food imports.
- 526. Mr. Speaker, the Root and Tuber Development Project (RTDP) will be implemented through the procurement and distribution of cassava bundles, plantain suckers and yam setts to farmers in 2025.
- 527. Mr. Speaker, under the Livestock Development Project, the Ministry will rehabilitate livestock structures and office facilities at 7 national livestock breeding stations, restock them with small ruminants to at least 50 percent capacity from the current level of below 15 percent. The Ministry will also revamp the Amrahia Dairy Farm.
- 528. Mr. Speaker, to reduce the importation of chicken and chicken products, increase income of farmers, meet the country's protein requirement, and improve nutritional status of households in the country, the Ministry in 2025, will support farmers through the "Poultry Farm to Table" and "Nkoko Nkitinkiti" Projects. In this regard, the Ministry will support 30 anchor farmers with 2.4 million day old chicks, feed and vaccines to raise broiler chicken and procure 1 million Kuroilers for distribution to 55,000 households.

- 529. Mr. Speaker, in 2025, the Ministry will launch 'Feed Industry Programme' to boost the production of local raw materials to ensure a consistent and sufficient supply of high-quality agricultural produce for industrial use. This is to wean-off processors from importation of raw materials and contribute to job creation for our teaming youth.
- 530. Mr. Speaker, to address the challenge of huge imbalance between production and consumption of palm oil, the Ministry will develop the National Palm Oil Industry Policy to offer incentives for growth and the entire value chain of the palm oil industry (red gold). The Ministry will also provide oil palm seedlings to farmers and encourage them to actively participate in out-grower palm plantation schemes.
- 531. Further, the Ministry will promote the commercialization of cashew, coconut and rubber under the Ghana Tree Crops Diversification Project (GTCDP) to boost foreign exchange earnings and increase farmer income. In 2025, the Ministry under the programme will procure and supply seedlings of cashew, rubber, coconut, shea and mango for distribution to farmers across the country to boost tree crops production.
- 532. Mr. Speaker, under the 24-hour economy, modern irrigation systems will be established to ensure all-year-round crop and livestock production. Government launched the Irrigation for Wealth Creation Project, aiming to fully harness the country's irrigation potential for all-year-round agriculture and feed agro-processing industries. Feasibility studies for the construction of pump and pivot irrigation facilities across the country has commenced.

# **Ministry of Fisheries and Aquaculture**

- 533. Mr. Speaker, the fisheries sector contributes significantly to the socio-economic development of the country especially in the areas of job and wealth creation, national food security and Gross Domestic Product (GDP) growth.
- 534. The sector in 2024 continued to implement policies, programmes and projects with a view to accelerating growth and contributing to the overall economic transformation agenda. The sector in 2025 will continue to focus on managing fisheries resources sustainably by shifting the dominance of fish production from the marine to aquaculture and inland subsectors, to ensure fish production grow exponentially to meet domestic demand and provide employment along the fish value chain.
- 535. Mr. Speaker, the critical components of the Anomabo Fisheries College, comprising the Administration, Classroom, Hostel and Laboratory Blocks, as well as, construction of fishponds and boreholes with water treatment facilities have been completed. The Ministry will operationalise the College for the admission of first batch of students during the 2025/2026 academic year. The components that remain outstanding will be monitored to ensure their timely completion.

- 536. Mr. Speaker, to reverse the decline and restore the marine fisheries stocks to sustainable levels, the Ministry will implement a modified Closed Season Programme that will continue to ban fishing for two months for industrial trawl vessels and suspend the one month Closed Fishing Season for artisanal fishing fleets in 2025.
- 537. The Ministry will also initiate preparatory activities for the establishment of the Blue Economy Commission which will play a critical role in the sustainable management and regulation of marine and freshwater resources.
- 538. Mr. Speaker, to address the challenges of going through multiple regulatory agencies to acquire aquaculture permits, and improve compliance in the industry, the Ministry, in collaboration with the regulatory agencies will work on the development of a One-Stop-Shop Aquaculture Licensing System to streamline the permitting process, allowing operators to obtain all necessary permits through a single platform.
- 539. Mr. Speaker, the Ministry will enhance aquaculture production through improved fish genetics, commercial fingerling production, and strengthened quality assurance and disease control measures. As a result, the Ministry will intensify biosecurity measures and provide training in fish disease detection. Additionally, the Ministry will continue to support both existing and new aquaculture operators, particularly the youth and women groups by providing the necessary inputs for sustainable aquaculture practices under the Aqua/Cage-Culture Project (ACP). These efforts are expected to increase aquaculture production by 38,604.32mt from 121,809.43mt in 2024 to 160,413.75mt in 2025.
- 540. Mr. Speaker, to address premix fuel diversion, hoarding, and safety. The premix fuel automation project aimed to install 300 automated outlets at landing beaches. By 2024, 157 outlets were at various stages of completion. In 2025, the Ministry will leverage technology and continue to complete the remaining 143 outlets.

# **Ministry of Lands and Natural Resources**

- 541. Mr. Speaker, the Lands Commission has commenced implementation of transformative initiatives to establish a modernized records management system across its regional offices. These efforts include scanning, geo-referencing, digitization, and systematic archiving of existing land records to ensure efficient retrieval and enhanced service delivery. The initiatives which started in the Ashanti, Central, Eastern, Greater Accra and Regional offices of the Commission will continue in 2025.
- 542. Mr. Speaker, to operationalise the provisions of the Land Act 2020 (Act 1036) which revised, harmonized, and consolidated existing land laws to promote sustainable land administration, the Commission facilitated the development of Legislative Instruments (LIs), to provide clarity and ensure uniformity in its application across the country.
- 543. To ensure efficient land administration, in 2025, the Lands Commission will complete the preparation of the Legislative Instruments for the Land Act, 2020 (Act 1036) and commence the preparation of a Legislative Instruments for the Lands Commission Act, 2008 (Act 767).

- 544. Mr. Speaker, to improve service delivery, the Office of the Administrator of Stool Lands (OASL), will roll out its App to 90 districts to optimize revenue collection and data management, as well as bring its services closer to stakeholders by opening at least five revenue collection offices in its operational districts.
- 545. In 2025, the Forestry Commission will continue to grant permits for salvaging trees on lands undergoing development activities such as road construction, human settlement expansion, and farm cultivation.
- 546. Mr. Speaker, as part of the efforts to reclaim degraded forests, the Ministry will implement a 'Tree for Life' restoration policy and Blue Water Initiative to heal and harness the environment by turning degraded mined-out areas into ecological recovery hubs.
- 547. In 2025, the Forestry Commission will roll out a Robust Afforestation/Reforestation Programme (RAP) to accelerate national landscape restoration efforts under the Tree for Life Reforestation Initiative. This will see the establishment and maintenance of 12,000 hectares of forest plantations, 4,000 hectares of enrichment planting and reclamation of 500 hectares of degraded mined out sites in forest reserves.
- 548. Mr. Speaker, the upsurge in illegal mining remains a national security issue as it has caused grave destruction of Ghana's natural environment. The Ministry as part of its interventions to wage aggressive war on illegal mining will re-categorize mining into small-scale mining (SSM), medium scale mining (MSM), and large-scale mining (LSM) with tailored regulatory, operational, environmental, and safety requirements.
- 549. In 2025, the Ministry will intensify efforts to decentralize the regulatory role of the Minerals Commission by completing ongoing construction and upgrade of regional offices in Bole, Bolgatanga, Kumasi, Tamale, and Takoradi, which are at different stages of completion to enhance the monitoring activities of the Minerals Commission. The Commission will upscale geological investigation, provide mine support services and ensure effective monitoring of operations in line with mining laws and regulations.

# **Ministry of Trade, Agribusiness and Industry**

- 550. Mr. Speaker, the Ministry has been realigned to focus considerable attention on attracting investments into the local production of high-quality raw materials in high demand; especially agricultural raw materials and other non-agricultural raw materials such as aluminium, glass, iron and steel to feed export-oriented industries that are expected to operate within the 24-Hour Economy Policy of Government. In 2025, large scale contract-commercial farming with high productivity will be encouraged and supported through the implementation of the following programmes:
  - Feed the Industry Programme;
  - ii. Accelerated Export Development Programme (AEDP); and
  - iii. National Apprenticeship Programme under GRATIS Foundation.

- 551. Mr. Speaker, in 2024, as part of the implementation of the African Continental Free Trade Area Agreement (AfCFTA), 19 Ghanaian companies manufacturing products such as cosmetics, food and beverages, coconut oil and garments, were supported to obtain AfCFTA Rules of Origin Certification. Additionally, an export readiness training programme was launched, benefiting over 200 women and youth-led enterprises. In 2025, the Ministry will continue to support Ghanaian companies to be AfCFTA certified.
- 552. Mr. Speaker, the Ministry will commence the implementation of the Rapid Industrialization for Jobs Initiative to focus on establishing strategic industries and reviving defunct ones such as the Komenda Sugar Factory and Volta Star Textiles Limited.
- 553. Mr. Speaker, the Ministry will implement the Women in Trade, Agribusiness and Industry Programme to empower women entrepreneurs and provide support for women in cross-border trade among others. In line with this, the Ministry will develop a Policy for women in trade, agribusiness and industry. The Ministry will also undertake a comprehensive review of the Made-in-Ghana Products Policy, advocate for the passage of the Consumer Protection Competition and Business Regulatory Reforms Commission Bill.
- 554. The Ministry will also structure and institutionalise a platform for sustained government-private sector engagements.

#### **Ministry of Tourism, Culture and Creative Arts**

- 555. Mr. Speaker, the Ministry of Tourism, Culture and Creative Arts, together with its implementing Agency, the Ghana Tourism Authority, in collaboration with Ghana Cocoa Board and Cocoa Processing Company organised the 19th edition of the National Chocolate Week from 8th 14th February 2024, under the theme "Eat Chocolate, Stay Healthy, Grow Ghana". The Ministry will continue to pursue programmes in 2025 that promote the consumption of chocolate and cocoa products in Ghana.
- 556. Mr. Speaker, the National Commission on Culture and the Centres of National Culture observed the 2024 Wear Ghana Festival across the country. The Commission will continue to support and promote the Wear Ghana Festival, as part of its efforts to preserve and celebrate our rich cultural heritage. In 2025, the Commission will collaborate with key stakeholders to expand the reach and impact of the festival, ensuring that it becomes a significant event on both the national and international cultural calendars.
- 557. Mr. Speaker, to elevate the performing arts as a key pillar of Ghana's cultural and economic development, the National Theatre of Ghana organized conference of performing artists which brought together major stakeholders from academia, civil society, investors and performers to deliberate on the future of the sector. In 2025 the Ministry will continue to undertake programmes to further achieve this objective. The Ministry will also make the arts, a central part of our educational curriculum, ensuring that future generations continue to celebrate and enrich our cultural heritage through creative expression.

- 558. Mr. Speaker, in 2025, the Ministry will initiate the 'Black Star Experience' which aims to establish Ghana as the gateway to Africa for the global Diaspora, featuring curated cultural, historical, and creative art experience in collaboration with the private sector, diplomatic missions, MDAs/MMDAs and position the 'Black Star Experience' as a uniquely Ghanaian Tourism Brand. It will include street carnivals, film week, theatrical and drama performance among others. The Pan African Month will be part of the Black Star Experience.
- 559. In 2025, the Ministry will work with the National Film Authority and other partners to provide the necessary support, resources, and incentives to drive growth in the Ghanaian film industry.

# **Ministry of Environment, Science and Technology**

- 560. Mr. Speaker, the Ministry of Environment, Science and Technology (MEST) is putting up a state-of-the-art jobbing Foundry and Machine Tooling Centre based on Computer Numerical Control (CNC) technology. The physical construction is 76 percent complete. The Ministry will work to ensure the timely completion and operationalization of the Centre in 2025. The project after completion will provide approximately 5,191 jobs with 691 direct and 4,500 indirect jobs.
- 561. Mr. Speaker, under the "Establishing Circular Economy Framework for the Plastics Sector (CEF-PS)" Project, 11 SMEs in the plastics value chain have been selected to receive technical and financial support on pilot basis. The Project focuses on producing biodegradable plastics, food-grade recycling, and construction material-grade recycling. This initiative will strengthen Ghana's transition to a sustainable and circular plastics economy. In 2025, the Ministry will support the SMEs as part of implementation of the Project.
- 562. In line with 'Tree for Life Reforestation Policy, MEST will institute 'One Child, One Tree' Initiative encouraging every schoolchild to plant and nurture a tree. This Initiative will foster a culture of environmental stewardship among the youth. Further, the Ministry will launch the "Blue Water Initiative" in 2025. This initiative seeks to restore polluted rivers and lakes, ensuring they return to their natural, unpolluted states.
- 563. Mr. Speaker, illegal mining (Galamsey) remains the most challenging environmental issue faced by our nation. MEST has initiated processes to revoke Legislative Instrument (L.I. 2462), which previously allowed mining in forest reserves and protected areas to reaffirm our unwavering commitment to environmental sustainability, biodiversity conservation, and responsible natural resource management. A comprehensive programme, led by MEST and MLNR will roll out rigorous enforcement of environmental and safety standards to mitigate the destructive effects of illegal mining.
- 564. Mr. Speaker, the Council for Scientific and Industrial Research (CSIR), introduced five new products (Vegan Shito, Dried Tofu, Granola Bar, Honey Yoghurt, Fanio Dawadawa Cookies, and Khebab Spice Mix) to the Ghanaian markets. These varieties were released to support food security in the country and advance Ghana's poverty reduction effort. The CSIR for the year 2025 will continue to support farmers by providing enhanced crop varieties.

- 565. Mr. Speaker, the Ghana Atomic Energy Commission (GAEC) produced and disbursed 6000 disease-free plantain plantlets to farmers, developed protocols to produce broilers, layers, quail and pigs with Black Soldier Fly (BSF)-based feed and the use of BSF-based organic fertilizer for vegetable production. Additionally, GAEC developed 4 new yellow flesh cassava varieties with high beta carotene content, high yield and resistant to cassava mosaic virus. These varieties are useful for improved vitamin A intake for better eyesight and immune system.
- 566. Mr. Speaker, the Environmental Protection Authority Act, 2025 (ACT 1124) was passed to replace the existing Environmental Protection Agency Act, 1994 (ACT 490) to strengthen environmental governance, and to create an Environmental Protection Authority. Additionally, EPA issued 11,558 environmental assessment permits and 38,130 chemical licenses to ensure compliance with L.I 1652, as well as monitored 132 industries to analyse the level of pollution for effluent quality. The EPA in 2025, will continue the enforcement of environmental laws.
- 567. The National Biosafety Authority will review the Biosafety law (Act 831) to reflect emerging scope of biosecurity, improve infrastructure, actively engage in intensive and sustained public education, enhance partnerships and collaboration, as well as strengthen regulatory frameworks and quality management systems in 2025.

# **Ministry of Energy and Green Transition**

- 568. Mr. Speaker, the Ministry of Energy and Green Transition is committed to achieve universal access to electricity. Under the Rural Electrification Programme, a total of 276 communities were connected to the national grid in 2024 increasing the national electricity access rate from 88.95 percent in 2023 to 89.03 percent in 2024. The Ministry intends to reach 90 percent access rate by end 2025.
- 569. Additional 400 communities under the SHEP-4, SHEP-5 and turnkey projects will be connected in 2025 as follows:
  - 177 communities in the Northern, North East, Savanna, Upper West and Upper East Regions.
  - turnkey electrification of selected communities in the Upper East Region (Phase II).
- 570. Mr. Speaker, as part of efforts to improve the power system stability within the middle and northern parts of Ghana, all the 10 units of the Ameri plant were relocated to Kumasi, with six units of 150MW capacity currently in operation. The last four units will be ready for commissioning by end-2025 to generate additional 100MW. The Ministry is also working to repower the 132MW Takoradi Thermal Plant (T3).
- 571. Mr. Speaker, in line with Government's plan to involve Private Sector Participation (PSP) in the electricity distribution sector, a committee has been constituted to explore and evaluate potential private sector participation options to facilitate the revitalization of the Electricity Company of Ghana (ECG). The Ministry will also assist the Company to undertake revenue improvement and expansion of distribution networks in selected districts across the country.

- 572. To address the high cost of power, the Ministry will review the terms of the renegotiated Power Purchase Agreements with Independent Power Producers. The revised terms of these agreements will be submitted to Cabinet for approval and subsequently to Parliament for ratification.
- 573. Mr. Speaker, under the Ghana Scaling-up Renewable Energy Program (SREP), the Ministry is deploying 12,000 net-metered solar PV systems across homes, businesses, and public facilities. The ministry will also construct 35 mini grids as part of the last mile electrification efforts and 1,450 solar home systems for remote off-grid households and public facilities.
- 574. In 2025, the construction of the 35 mini grids and supply of 381 solar home systems for public facilities in off-grid communities in Bono East, Oti, and Savannah Regions will continue.
- 575. Mr. Speaker, Ghana's solar capacity reached 205 MW, with an additional 200 MW under construction, out of which 30 MW floating solar plant is being built at Bui Hydropower. All floater components of this Plant are being manufactured locally, in line with our commitment to green industrialization. In 2025, the Ministry will continue to drive expansion in the development of the renewable energy value chain.
- 576. To accelerate investments in renewable energy and green transition, the Ministry will establish the Renewable Energy Investment and Green Transition (REIGT) Fund in accordance with the Renewable Energy Act, 2011 (Act 832) as amended. The Fund will support solar deployment on public health facilities, Small and Medium Scale Enterprises and research in inventions for home-grown technologies for the energy transition.
- 577. Mr. Speaker, to transition Ghana to a net-zero energy economy by 2070, the Ministry developed the Ghana Energy Transition Framework which seeks to deliver affordable electricity targeted at a future electricity demand of 380,000 GWh, supported by 83 GW of installed generation capacity, including 21 GW from renewables. In 2025, the Ministry will develop a five-year cycle strategic document for the implementation of the Energy Transition Framework.
- 578. In 2025, key earmarked Petroleum Development (Upstream) operations will include the:
  - i. Development of the Pecan Field in the Deep Water Tano/Cape Three Points Block;
  - ii. Development of the Gye-Nyame gas discovery in the Offshore Cape Three Points Contract Area; and
  - iii. Drilling of additional wells in the producing fields to sustain production, and increased exploration activities in light of the exploration license agreements signed.
- 579. Mr. Speaker, as part of the green transition mandate of the Downstream Sector, the Ministry will continue pursuing various policies including the deployment of Electric Vehicle charging stations and promote the use of biofuel technologies intended to decarbonise the transport sector.
- 580. Mr. Speaker the Ministry is in the process of establishing the Renewable Energy and Green Transition Fund. This fund, which is in line with the Renewable Energy Act and

the President's vision will provide solar chargeable outboard motors for fishing, solar panels for chip compounds, electric vehicle charging systems, solar for irrigation facilities, hospitals and public schools, including universities and small and medium scale enterprises and support energy efficiency education. The objective of the fund is in twofold. The Government through this fund will enhance the green credentials of the country, encouraging investments in renewable energy and supporting the development of green technologies locally. In addition, this initiative will reduce the burden of electricity tariffs on state institutions whilst freeing grid connected power for productive and industrial purposes to create jobs.

- 581. The current system of managing our streetlights has not been the best. In some areas, the streetlights barely come on. This poses security challenges for inhabitants in such areas. In addition, estimates by the Energy Sector Recovery Program indicate that the street light levy is not adequate to cover the infrastructure, maintenance and energy required to keep the light on. The Government aims to deploy solar-powered streetlights across the country to help reduce the burden on Ghanaians in the paying extra for street lights.
- 582. Mr. Speaker, the Ghana National Gas Company Limited (GNGC) has acquired ownership of the Ghana Cylinder Manufacturing Company Limited with the aim of enhancing GCMCs capacity to produce more cylinders and meet the needs of the citizenry while supporting the goal of transitioning to a low-carbon economy. The Ministry has initiated steps to collaborate with Ghana Gas to retool and refurbish the Company to produce more cylinders for the local market and export.

#### **Statistical Service**

583. Ghana's development has experienced cyclical development fluctuations, which underscores the current government quest to build foundational economic growth structures for sustained transformation. This will be done through the development of data infrastructure which will engender integration and interoperability from across the entire national statistical system with the Ghana Statistical Service leading the process.

### **Rebasing of Consumer Price Index and Inflation**

584. The Consumer Price Index (CPI) basket is usually rebased every five years to reflect changes in consumer behaviour. One of the key inputs for the rebasing is the determination of item weights, which have traditionally been derived from the Ghana Living Standard Surveys (GLSS). Aligning with the periodicity of the conduct of the GLSS and the five-year recommendation for rebasing the CPI has been a challenge because we have not been deliberate about such an important undertaking. This has partly affected previous governments' efforts at taming inflation. To address this issue, GSS proposes a three-year rebasing cycle, and the Ministry of Finance has committed to supporting them and programming funding for its sustainability. Ghana's CPI was last rebased in 2017-18 and the Ministry is fully aware that GSS, through the Annual Household Income and Expenditure Survey, will rebase the CPI this year.

### **Rebasing of Gross Domestic Product**

585. Ghana's Gross Domestic Product (GDP) currently uses 2013 as the base year making it challenging to fully understand the economy and achieving the expected responses from government policies. As part of our resetting efforts, the Ministry of Finance is working closely with GSS and all the government Ministries, Departments and Agencies that supply data for the computation of GDP for its rebasing. In addition to the

rebasing, I will institutionalise regular meetings to review the production figures received from all the line ministries, task GSS to publish production and productivity statistics to inform government policy.

#### **Government Finance Statistics**

586. The credibility, verifiability and transparency in the publication of government revenues, expenditures and financial transactions of assets and liabilities holds strong potential in attracting investments and provides a better appreciation of the state of the economy using a range of indicators. The Ministry of Finance has flagged this undertaking as a critical intervention in the resetting space and engage GSS and the Bank of Ghana to institutionalize the publication of government finance statistics.

### **Infrastructure Sectors**

### **Ministry of Works, Housing and Water Resources**

- 587. Mr. Speaker, Government continued with the coastal protection works to protect the coastal settlements against beach erosion and flooding while protecting lives, livelihood and properties from tidal wave erosion. The Dansoman, Komenda and Elmina (Phase III) coastal protection projects are practically completed while the Anomabo, Cape Coast, Dixcove, Aboadze Phase II and Ningo-Prampram coastal protection works are 80 Percent, 88 percent, 42 percent, 70 percent and 92 percent respectively. In 2025, Government will continue with the implementation of the ongoing coastal protection projects.
- 588. Mr. Speaker, in recent times, there has been intense tidal wave action in parts of the Keta Municipality displacing residents of Agavadzi, Solakope, Amutinu and Adina. In line with the directive from H.E. John Dramani Mahama, government will commence the second phase of the Blekusu Coastal Protection Project. In addition, government will also explore the opportunity to partner with the private sector to commence works at Shama, Ningo-Prampram (Section B), La and Teshie Nungua, Aboadze (Phs III), Maritime University, Ezinlibo, Kokrobite, Apam, Bortianor, Saltpond, Ada, Anloga, Anyanui Fuveme and Tema Newtown.
- 589. Government pursued drainage improvement works under the 2020, 2023 and 2024 National Flood Control Programme to mitigate the disaster risks associated with flooding in various parts of the country, while minimising the economic losses that are associated with the floods. These works resulted in the construction of 46.97km of drains as well as the desilting and excavation of more than 1,000km of earth drains. The Ministry will continue with the implementation of the Programme, as well as, dredge the White Volta in preparation for the spillage of the Bagri Dam.
- 590. Mr. Speaker, as part of efforts to resettle the displaced persons affected by the Akosombo Dam Spillage, works commenced on the construction of 1,010 housing units at Central, North and South Tongu Districts in the Volta Region under the Phase II of housing intervention for the flood victims. Government will continue with this intervention in 2025.
- 591. Mr. Speaker, to address the national housing deficit, estimated at 1.8 million housing units, Government pursued a number of housing interventions including: completion of 1,072 units under the Kpone Affordable Housing Project by TDC Ghana Limited (TDCL), as well as, commenced additional 800 units at Tema Community 26. In

- partnership with the National Homeownership Fund (NHF), TDCL completed 204 housing units at Community 22 under the Phase II of the housing programme and commenced work on additional 129 housing units.
- 592. Mr. Speaker, under the Redevelopment Programme, Government continued the construction of 625 housing units, comprising 2 and 3-bedroom apartments and Townhouses at Airport, Ridge, Cantonments and Labone for public servants. 135 housing units were delivered, and the remaining 490 units are progressing steadily.
- 593. The Ministry, through the State Housing Company Limited (SHC), completed 74 housing units under the Legacy Court Housing Project and an additional 54 housing units for the Ghana Immigration Service. Work on the Surge Homes Housing Project at Amrahia and the SHC Gardens Project also continued and will be completed in 2025.
- 594. The Saglemi Affordable Housing Project was set out to change the phase of public sector-led mass affordable housing delivery in the country. In line with the commitment made by H.E. John Dramani Mahama in the 2025 State of the Nation Address, Government will commence work on completing all stalled housing projects starting with the Saglemi Affordable Housing Project.
- 595. Mr. Speaker, Government will review the Rent Act, 1963 (Act 220) and the Rent Control Law, 1986 (P.N.D.C.L 138), to remove inherent constraints and offer incentives which will stimulate private sector investment in the rental housing sector, maintain the protection it offers low-income and vulnerable tenants from abuse and arbitrary actions, and legislate hostel accommodations in Ghana.
- 596. Mr. Speaker, under the Urban Water Programme, total water production increased from 72.8 billion gallons in 2023 to 76.12 billion gallons in 2024 with a billing collection rate of 92 percent. Government continued with the implementation of the following projects which are at various stages of completion: Keta Water Supply Project 72 percent complete; Wenchi Water Supply Project -85 percent complete; and Sekondi-Takoradi Water Supply Project -80 percent complete.
- 597. Mr. Speaker, under the Rural Water Supply Programme, Government completed the rehabilitation of Small Towns and Community Pipe Water Systems at Bole, Adidome, Hamile Happa, Tumu, Papaase and Essiam cluster, Wassa Wulensi, Dunkwa, Yeji and Ejura to increase access to potable water in these communities.
- 598. Additionally, reconstruction of other water systems continued at Asankragwa (70 percent complete) Sefwi Wiawso (50 percent complete), Duadaso (45 percent complete), Kweiman Danfa (65 percent complete), Goaso (55 percent complete), Juaben (70 percent Ministry of Works, Housing and Water Resources 5 complete), Aveyime (80 percent complete), and Adu Banso (70 percent complete). All these projects will be continued in 2025.
- 599. Mr. Speaker, addressing the challenges posed by illegal mining, environmental degradation, and its ineffective management is essential for enhancing Ghana's water supply. In this regard, the Ministry will embark on extensive dredging of all major river bodies with specific emphasis on the Black Volta, White Volta, Pra, Ankobra, Oti, Birim, Offin and Lower Volta basins to remove sediment, debris, and toxic pollutants that accumulate due to illegal mining activities. This process will help to restore water quality and allow the ecosystems to recover and function effectively again.

- 600. Lack of access to regular and uninterrupted supply of water is a major challenge faced by many industries in Ghana. Part of this is as a result of ageing equipment and inadequate investments in the water sector. To address this, Government will provide the enabling framework and support for the private sector to fund and operate utility-scale water treatment plants.
- 601. One such initiative is the Dawa Water Treatment plant which is scheduled to commence operations this year. The plant, with a projected capacity of 110,000 m<sup>3</sup> per day (30 million gallons per day), will source raw water from the Lower Volta basin and primarily benefit industries operating within the Dawa Industrial Zone, the Tema Free Zones Enclave, as well as businesses, industries and communities situated along the pipeline corridor stretching from Dawa to Tema.
- 602. Pursuing this model of private sector participation in our water delivery system will free Government from funding such investments and hasten the provision of essential services to our industrial communities to enhance their operations.

# **Ministry of Roads and Highways**

- 603. Mr. Speaker, the routine maintenance activities of the Ministry of Roads and Highways comprising grading, pothole patching, shoulder maintenance, and vegetation control were carried out on 21,258.36km of the trunk road network; 10,813km of the feeder road network; and 1,113km of the urban road network. In addition, periodic maintenance activities, comprising re-gravelling/spot improvement and resealing works were carried out on 92km, 321km and 89km of the trunk, feeder and urban road networks respectively.
- 604. The Department of Urban Roads (DUR) undertook 45km of asphalt overlay works in 2024. Additionally, minor rehabilitation works covering upgrading and the construction of culverts and drainage structures were carried out on 519km of trunk roads, 380km of the feeder roads and 45km of the urban road network.
- 605. Mr. Speaker, under the Transport Sector Improvement Project (TSIP), the Ministry is piloting the implementation of performance-based road contracting through the rehabilitation and maintenance of about 1,052km of trunk and feeder roads in the Bono East, Northern and Upper West Regions. The status of these projects are at various stages of completion: Bono East Region- 214km of feeder roads 81 percent complete; Northern Region- rehabilitation of the Tamale Tatale road, Lot 1 Tatale Zabzugu Yendi Road (66km) 90 percent complete and Lot 2 Yendi Tamale (106km) 91 percent; and the rehabilitation of 670km of feeder roads in the Upper West Region. The Ministry will prioritise the completion of these projects in 2025.
- 606. Mr. Speaker, works on improving roads at Axim, Shippers Council and Harbour roads in Takoradi, widening of Sekondi road between Paa Grant Roundabout and Effia Nkwanta Hospital, Adiembra Roads between Effia Nkwanta Hospital and Regional Coordinating Council, under the Sekondi- Takoradi Phase 1 is 60 percent complete. The Ministry will prioritise the completion of these projects in 2025.

- 607. Works on Phase 2 of the Tema Motorway Roundabout, involving the construction of the 3rd Tier of the interchange to link the Harbour and the Akosombo Road is 99 percent complete. Construction of the Flyover over the Accra Tema Motorway from the Flowerpot roundabout on Spintex Road to East Legon is 99 percent complete. This has significantly reduced congestion in the corridor.
- 608. As part of efforts to dualize and improve safety on major trunk roads in the country, works are ongoing on the construction of 4 by-passes on the Accra Kumasi Highway at Osino, Anina, Enyiresi and Konongo. The physical progress is as follows:

LOT	ROAD NAME	LENGTH (KM)	Status (Dec., 2024)
1	Osino South Bound Carriageway	11.55	74%
2	Osino North Bound Carriageway	11.55	70%
3	Anyinam South Bound Carriageway	6.10	57%
4	Anyinam North Bound Carriageway	6.10	93%
5	Enyeresi South Bound Carriageway	9.10	60%
6	Enyeresi North Bound Carriageway	9.10	61%
7	Konongo South Bound Carriageway	13.60	60%
8	Konongo North Bound Carriageway	13.60	61%

- 609. Mr. Speaker, the following highlights the status of work done on some selected road projects across the country which is expected to contribute to improvement in travel time, safety and reduce congestion:
- 610. Works on the dualization of Nsawam Ofankor (16.7km) road achieved a physical progress of 68 percent. It involves the widening of the road to 10–lanes with a 6–lane expressway and 4 lane service road with interchanges at Amasaman, Pobiman, Medie and Nsawam Junction. Kasoa-Winneba(30km) The dualisation works include interchanges/flyovers at Budumburam and Sapato Junctions. The physical progress is 39 percent complete. Dualisation of Adenta Dodowa Road (22km). The physical progress is 15 percent. Dualisation of Takoradi Agona Nkwanta (23km). This involves the dualization of the road between Takoradi and Agona Nkwanta and the reconstruction and widening of 3 bridges along the road. The physical progress is 32 percent. Government will continue with the implementation of the above mentioned projects in 2025.
- 611. Mr. Speaker, the Ministry's Public Private Partnerships (PPP) programme for the financing, construction and management of road infrastructure saw the commencement of the Accra Tema Motorway and Extension Project in 2024. The 27.7km road involves the reconstruction of the Accra Tema Motorway into a 4-lane expressway with a 6-lane urban highway with interchanges at Old Lashibi (Ashaiman under-bridge), Community 18 and Teshie Link. It also involves the remodelling of the Tetteh Quarshie Interchange. The contractor has mobilized to site and physical works are at 7 percent completion.
- 612. Mr. Speaker, the Ministry will in 2025, embark on an intensive programme of road maintenance to tackle the backlog of roads that need to be maintained to improve

condition of roads all year round. The Ministry will also ensure that the road fund is used exclusively for road maintenance and operational improvements.

# **Ministry of Communications, Digital Technology and Innovations**

- 613. Mr. Speaker, Ghana's digital economy is growing rapidly presenting both opportunities and challenges for policymakers, businesses and citizens. Ghana's digital transformation has been marked by increasing mobile connectivity, a thriving tech startup ecosystem, and innovative solutions in financial technology, e-commerce, and education.
- 614. Unfortunately, the growth in the IT sector has not been matched by the regulatory and policy frameworks governing the digital spaces which remain underdeveloped, especially in areas related to emerging technologies like the Metaverse and Virtual Worlds, Artificial Intelligence (Al), Blockchain, Data Analytics, Machine Learning, Coding, and Programming amongst others.
- 615. Mr. Speaker, the lack of clear governance structures poses risks around data security, privacy, economic inclusion, intellectual property rights, and digital sovereignty. As such, it is critical to develop regulatory pathways that foster inclusive growth and align with Ghana's socio-economic priorities.
- 616. In this context, Mr. Speaker, the "Resetting Agenda" of Government will undertake the following innovative steps in the ICT ecosystem:
- 617. Completion of the Digital Youth Village (DYV) which is 70 percent complete at the University of Ghana, Legon to serve as one of the training venues for the One Million Coders Project;
- 618. Commence the Coding for Employment Programme to train 100,000 of the targeted 1,000,000 Ghanaians to be trained within the medium-term in digital skills and empower them to thrive in the digital space; and
- 619. Review the policies, acts and regulations above 5 years which have outlived their usefulness to reflect the current and emerging ICT challenges.
- 620. Mr. Speaker, in partnership with the private sector, the Ministry will initiate the Fintech Ecosystem Project that would establish a Digital Innovation Funds with an initial capital of US\$50million within the medium-term to promote growth of start-ups and businesses to create 300,000 job opportunities for the youth, to facilitate innovation and digital job creation.
- 621. Mr. Speaker, the Ministry will complete the outstanding 539 Rural Telephony Project (RTP) and operationalize 1,385 dormant RTPs. The Rural Telephony Project had a target of completing 2,016 sites between 2022-2025, of which 1,477 towers had been completed. A total of 92 sites are fully operational integrating rural communities into the national telecommunications network.
- 622. The Ministry will continue the implementation of the Ghana Digital Acceleration Project (GDAP) which aims to accelerate country-wide digital transformation in the public and private sectors, focusing on critical digital enablers and safeguards that promote the

digital economy. The project will promote digital innovation, digital skills development, and sector-wide digital transformation.

### **Ministry of Transport**

- 623. Mr. Speaker, to improve livelihood of fishing communities and ensure safe launching and landing of artisanal fishing canoes as well as create jobs for beneficiary communities, the construction of Jamestown Fishing Port was completed and commissioned. Phase I of the Boankra Integrated Logistics Terminal (BILT) is about 85 percent complete. In 2025, Government will commit to the completion of the BILT project.
- 624. Mr. Speaker, to address the issue of unfair and arbitrary charges by shipping lines and shipping service providers at Ghana's sea and airports as well as land borders, the Ghana Shippers Authority Act, 2024 (Act 1122) was passed and assented to replace the Ghana Shippers Act 1974 (NRCD) 254.
- 625. Mr. Speaker, the Ministry in 2024, commenced a nationwide sensitisation of the general public on the Electric Vehicle Policy and the Revised National Transport Policy, to create public awareness and ensure smooth implementation of the Policies.
- 626. Mr. Speaker, as part of efforts to leverage on the E-Ghana initiative, the National Road Safety Authority developed a web-based Road Accident Database Management System (RADMS) to transform road accident data collection and analysis from the current manual system. The National Road Safety Authority will continue the "STAY ALIVE" campaign which combines education, advocacy and enforcement to fight the menace of road crashes.
- 627. Mr. Speaker, the Ghana Airport Company completed and commissioned the Prempeh I International Airport in Kumasi. The new passenger terminal has a designed capacity of one million passengers annually. The expanded airport with state-of-the-art facilities will transform the very concept of comfort and convenience. Additionally, the existing runway is being extended from 1,981m to 2,300m and construction is about 75 percent complete. The remaining 25 percent will be completed in 2025. The runway when completed would accommodate wide-bodied aircraft at the airport.
- 628. Mr. Speaker, the Road Traffic Regulations, 2012 (L.I. 2180), prohibits the licensing of motorcycles and tricycles for fare-paying passengers. These motorcycles and tricycles, known as Okada, have provided a convenient, timely, and cost-effective mode of transport, particularly in traffic-prone urban areas and hard-to-reach towns and villages. Government will amend the regulatory framework to regularize the use of motorcycles and tricycles for fare-paying passengers for improved safety, job security, and welfare of riders.
- 629. Mr. Speaker, as part of efforts to revive the Ho Airport, Government will facilitate the establishment of a state-of-the-art pilot training academy and a Maintenance, Repair, and Overhaul (MRO) Facility at the Airport to become a centre of excellence in aviation training and aircraft maintenance. This project is expected to create significant employment opportunities, stimulate economic growth and boost tourism in Ho and surrounding areas.

- 630. Government completed the construction of a 97km standard gauge railway line from the Port of Tema to Mpakadan in the Asuogyaman District of the Eastern Region. The Ministry will initiate operation of passenger services between Tema and Adome and begin the preparation of the requisite studies for the development of the needed infrastructure on the Volta Lake to facilitate freight services between the Tema Port and Buipe as part of the Eastern corridor multi-modal transport system.
- 631. In 2025, the modernisation of the Western Railway Line will continue in partnership with the private sector to support the haulage of bulk cargo and minerals from the mines in Nsuta, Awaso and Nyinahin to the Takoradi Port, as well as for the mass transportation of passengers along the western corridor. A market sounding event will be held to engage potential investors to contribute to the structuring of the project prior to the procurement of a private partner.

#### **Social Sectors**

### **Ministry of Education**

- 632. Mr. Speaker, Government has remained committed to developing the full potential of human capital across the country and has consequently embraced a number of reforms towards building a more robust educational system to produce 21<sup>st</sup> century learners with the necessary knowledge, skills, values, aptitude, and attitudes. This system aims to create functional and productive citizens capable of competing on a global stage.
- 633. Mr. Speaker, recognizing the urgent need to open a national conversation about education, H.E. the President constituted and inaugurated an eight-member committee to organize the national education forum to examine the state of education in Ghana. The National Forum was held on 18th February, 2025 in Ho. This was followed by zonal fora in 6 locations in the country namely: Accra, Bolgatanga, Cape Coast, Kumasi, Sunyani and Tamale.
- 634. In line with the Government's resolve to promoting the culture of reading among the populace, the Ghana Library Authority (GhLA) embarked on 717 Mobile Library Van outreaches to enable children in communities without public libraries to have access to reading materials. This initiative benefited over 140,000 school children in all districts across the country. In 2025, the Authority will increase the number of Mobile Library Van outreaches to more communities.
- 635. Mr. Speaker, social intervention programmes such as the Capitation Grant to basic schools, feeding grants to special schools and the registration fees for public BECE candidates continue to ease the financial burden on parents and guardians. The implementation of these interventions at the basic school level will continue in 2025.
- 636. To address menstrual hygiene challenges and reduce absenteeism among female students, Government, in fulfilment of the 120 days social contract will distribute free sanitary pads to 1.3 million female students in basic and secondary schools in 2025.

- 637. Mr. Speaker, the provision and retention of teachers in schools regardless of their location is an essential input to the attainment of an inclusive and equitable quality education for all. To retain and motivate teachers in rural and underserved areas, Government will engage key stakeholders on the introduction of 20 percent allowance for teachers who agree to serve in rural schools. This initiative acknowledges the sacrifices made by teachers and ensures quality education is available across all regions.
- 638. Mr. Speaker, in fulfilment of Government's promise of improving teacher welfare, Government will commence the construction of 100 teacher accommodation for basic school teachers under the 'Teacher Dabrɛ Initiative'. In addition, Government will ensure that all new basic school blocks will have teachers' accommodation. This project will enhance teachers' living conditions and help attract and retain teachers in remote rural areas.
- 639. Government is committed to making computing and digital literacy a priority in all public basic schools. In this direction, Government announced plans to commence the deployment of solar systems to schools this year, especially those in deprived districts where there is no access to electricity. This is to enable ICT facilities to be provided to support the teaching and learning of computing to enhance digital literacy for all learners in public basic schools.
- 640. Mr. Speaker, in recognition of the importance of Technical and Vocational Education and Training (TVET) in the country's industrialization agenda, Government continued with the implementation of various reforms and interventions within the TVET space. In 2024, Government issued vouchers to 14,969 beneficiaries to enable them access free Competency-Based Training at CTVET Accredited Training Providers under the Ghana TVET Voucher Project. In addition, a total of 10,089 learners completed their apprenticeship training under the Ghana Jobs and Skills Apprenticeship Programme.
- 641. Mr. Speaker, the Ministry will commence the construction of six regional TVET Centres of Excellence. These Centres will equip our youth with practical, relevant skills to thrive in the evolving job market.
- 642. Mr. Speaker, Government continued with the implementation of the Free Senior High School Programme which continues to create and expand access to secondary education. Enrolment of first year students for the 2024/2025 academic year stands at 482,100. This brings the provisional enrolment for the 2024/2025 academic year to 1,449,833.
- 643. Mr. Speaker, Government will waive academic fees for all first-year students in all public tertiary institutions to promote access to higher education. Government in addition, will implement free tertiary education for Persons with Disabilities. This policy will encourage more students to pursue tertiary education and reduce financial burden on families and reflects our unwavering commitment to inclusivity and equal opportunities for all Ghanaians.
- 644. Mr. Speaker, Government, in collaboration with tertiary institutions and the Ghana National Chamber of Commerce and Industry (GNCCI), will launch the GNCCI Youth Chamber in tertiary institutions. The Programme, which aims at fostering a dynamic entrepreneurial ecosystem among Ghana's youth will bridge the gap between academia and industry and provide an opportunity to empower the next generation of graduate "techpreneurs" with professional guidance and mentorship.

- 645. The Programme will be rolled out in five public tertiary institutions in 2025 and scaled up subsequently to nurture young minds to become job creators rather than job seekers by equipping them with the necessary tools to navigate the business world successfully.
- 646. Mr. Speaker, all GETFund projects initiated since 2014 will receive attention for completion in all public educational institutions. The Ministry will work towards completing all 62 abandoned or uncompleted E-Blocks and construct five additional E-Blocks to expand access to secondary education in the medium term. This intervention will accommodate more students and improve educational opportunities for all.
- 647. Additionally, Government will pursue its objective of building careers in ICT and entrepreneurship to develop young Ghanaians to be change makers. To this end, Government will be working with the Mastercard Foundation on the Young Africa Works Initiative to create one million jobs in the next four years.

### Ministry of Labour, Jobs and Employment

- 648. Mr. Speaker, the Ministry of Labour, Jobs and Employment will continue to work in close collaboration with the tripartite constituents and all other relevant stakeholders to maintain industrial peace and harmony in the country.
- 649. The Ministry in collaboration with the tripartite partners organised stakeholders' consultative dialogue on the Draft Labour Bill to strengthen discussions on the different sections of the proposed Labour Bill. The Ministry will engage Cabinet and Parliament on the review of the Labour Bill for passage into law.
- 650. Mr. Speaker, a state-of-the-art, four-storey Head Office Building was completed, and 16 modern Public Employment Centres (PECs) were fully furnished and commissioned to provide convenient access to employment services across the country. As part of the project, Ghana Labour Market Information System (GLMIS) at NITA, will provide real-time data on labour market trends.
- 651. The Ministry will also seek Parliamentary approval for the National Occupational Safety and Health Bill, the Co-operatives Bill and the Ratification of ILO Violence and Harassment Convention, 2019 (No. 190).
- 652. The Department of Cooperatives registered 914 Co-operative Societies, audited 637 existing Co-operatives, and inspected the books of 1,095 Co-operative Societies. The Department will continue with its supervisory activities by registering 1,100 new Co-operative Societies, audit 1,200, sensitise and inspect 1,500 co-operatives to ensure a resilient co-operative system to promote jobs and economic development.
- 653. Mr. Speaker, the Labour Department carried out 1,950 workplace/establishment inspections and facilitated the placement of 16,216 persons in gainful employment through the Public Employment Centres (PECs) and Private Employment Agencies (PEAs). The Department will continue to undertake workplace/establishment inspections and facilitate the placement of jobseekers in available job vacancies.

- 654. Mr. Speaker, the Department of Factories Inspectorate (DFI) undertook 3,610 safety inspections of shops, offices and workplaces, and registered 594 new workplaces in ensuring safety and health standards at the workplace. The Department will in 2025, continue to carry out its mandate.
- 655. Mr. Speaker, the Fair Wages and Salaries Commission (FWSC) led the negotiation of Condition of Service (CoS) for 20 Public Service Institutions. Additionally, the Commission completed 32 Public Service Institutions' jobs revaluation/salaries/grade structure in consultation with Public Services Joint Standing Negotiating Committee.
- 656. Mr. Speaker, through the intensified efforts of the National Pensions Regulatory Authority (NPRA), about 11 percent workers in the informal sector were enrolled onto the 3rd Tier Pension Scheme and prosecuted 12 recalcitrant employers who defaulted in honouring their obligation to their employees and recovered an amount of GH¢5,017,014.79.
- 657. The NPRA will expand pensions cover to workers in the informal economy to 18 percent of total workers' population in the sector. The Authority will ensure that pension contributions by employers and pension benefits by schemes are paid promptly. NPRA, will continue to ensure maintenance of its risk-based software and ERP system, which is set to go live, ultimately enhancing operational efficiency and regulatory oversight.

### **Ministry of Sports and Recreation**

- 658. Mr. Speaker, Ghana hosted and organised the 13th African Games, Accra 2023 from 4th March to 23rd March 2024. Team Ghana was represented by 404 athletes and 91 officials, making it the largest contingent of athletes and officials Ghana has ever presented in an African Games. Ghana participated in 23 sports disciplines and placed 6th on the medals table with 69 medals comprising 19 gold, 29 silver and 21 bronze, the best of Ghana's performance at an international multi sports event. In all, 53 African countries participated in the Games.
- 659. The following facilities were completed to support the hosting of the games: the international standard multi-complex sports facility at Borteyman, the Rugby pitch and sports facilities at the University of Ghana, and the cricket pavilions at the Achimota School Oval.
- 660. Mr. Speaker, The Black Challenge of Ghana participated in the 2024 African Amputee Football Cup of Nations tournament hosted and organised in Egypt from 18th to 30th May 2024 and won the trophy. The win has secured the team a spot at the 2026 Amputee World Cup Tournament.
- 661. Ghana Athletics in partnership with Channel One TV launched the novel National Schools Athletics Championship (NASAC) in January 2024 to promote and develop athletics through school sports. The event brought together over 1000 student-athletes from across the country at the newly renovated UG Sports Stadium.

- 662. The National Athletics Team placed 3rd and won a total of 18 medals comprising of 11 gold, 6 silver and 1 bronze at the 4-Nation Junior Athletics Championships held at the Stade Félix Houphouët Boigny, Abidjan, Cote D'Ivoire from 19th to 21st April 2024. Participating countries were Cote D'Ivoire, Ghana, Benin and Burkina Faso.
- 663. The Ministry in 2025, will develop strategic documents and policies for National Sports and Recreation and organise National Sports Festival, technical courses, conferences and workshops in various sporting disciplines.
- 664. To promote sports development, the Ministry will undertake the rehabilitation of the following stadia: Baba Yara Sports Stadium Phase II; Accra Sports Stadium; Essipong Sports Stadium Phase I & II; and complete the Abiriw Sports Stadium Phase II.

#### **National Commission for Civic Education**

#### 2024 Performance and Outlook for 2025

- 665. Mr. Speaker, the National Commission for Civic Education (NCCE) under the theme "Together, We Can Build Ghana: So, Get Involved" sensitised the citizenry on the need to uphold peace before, during and after the 2024 Elections. The Commission educated the people on social cohesion, peaceful co-existence, and patriotism, as part of efforts to deepen the practice of democracy and in fulfilment of its mandate.
- 666. The Commission carried out 100 activities focusing on constitutional creation, deepening and sustaining civic awareness, and patriotism and good citizenship., The NCCE, through these activities, reached about 10,207,640 people directly and countless number of people indirectly through mass media to engage, educate and create awareness towards a peaceful conduct of the 2024 General Election.
- 667. Mr. Speaker, the Commission will focus engagements on post-election governance to ensure citizens uphold peaceful coexistence, and national cohesion, as well as regional level consultative platforms in support of the Constitution Review process. Other thematic focus includes tax education in support of government revenue mobilisation drive and sensitisation on strengthening the rule of law and fight against corruption, as part of the country's National Anti-Corruption Action Plan (NACAP) blueprint.
- 668. Additionally, the Commission will carry out sensitisation on child protection, especially, child safety in the digital space, child marriage and hate speech. The Commission will intensify engagements on environmental governance, including the fight against illegal mining, and basic sanitation practices.

#### **Ministry of Health**

### 2024 Performance and Outlook for 2025

669. Mr. Speaker, the following key milestones were completed and launched: Health Financing Strategy, a comprehensive roadmap for ensuring sustainable and equitable health sector funding; National Infection Prevention and Control Strategy to reduce the spread of infectious diseases; National Surgical, Obstetric, and Anesthetic Plan (NSOAP) to improve surgical, obstetric, and anesthetic care; and National Strategy for the Elimination of Trans-Fatty Acids from Ghana's Food Supply to reduce diet-related

- non-communicable diseases (NCDs) and promoting healthier food consumption among the population.
- 670. In addition, the following policies were developed; the National Health Security Policy, an Essential Health Services Package to support the operationalisation of the Network of Practice and the Health Infrastructure Strategy and Policy Document to enhance the health service delivery nationwide. A Health and Climate Vulnerability Assessment was also conducted to guide the development of the Ghana Health Sector Climate Change Policy and Health Adaptation Plan, which will ensure the resilience of the health sector to climate-related risks and diseases.
- 671. Mr. Speaker, active membership on the National Health Insurance has increased over the past decade to 18.4million which is 56.3 percent coverage. Another key achievement was the review of benefit packages to cover, mental health conditions under outpatient (OPD) services, clinical family planning and annual health check-ups. Additionally, the Ghana Integrated Financial Management Information System (GIFMIS) was extended to Claims Processing Centers (CPCs), Regional, and District Health Insurance Offices to enhance financial transparency, improve expenditure tracking, and optimize resource allocation.
- 672. Mr. Speaker, key hospital infrastructure projects completed included the 120-bed Adansi North District Hospital at Fomena and the 120-bed Sekyere Kumawu District Hospital at Kumawu, in the Ashanti Region. Additionally, Phase III of the Bolgatanga Regional Hospital in the Upper East Region was commissioned, further expanding specialized healthcare services in the northern region. The Urology and Nephrology Centre of Excellence at Korle-Bu Teaching Hospital was also completed, enhancing the country's capacity for advanced renal and urological care.
- 673. Mr. Speaker, to strengthen primary healthcare, a series of CHPS compounds were completed in underserved communities. These include, Ahankrasu, Akyem Mampong, Akwaaso, Akwaasu, Ashiyie, Amakyekrom, Antwirifo, Kofiasua, Koforidua (near Offinso), Kwanyako, Manewareso, Meweremfiwuo, Ntakam, Samproso, Tetegu, and Tiawia.
- 674. To strengthen critical care services, three Mindray ventilators were installed at the Intensive Care Unit (ICU) of the Korle Bu Teaching Hospital (KBTH). Additionally, three new dialysis machines and an Accident and Emergency CT scan were installed at Komfo Anokye Teaching Hospital (KATH), improving the hospital's capacity for advanced diagnostics and renal care. Tamale Teaching Hospital (TTH) also benefited from the installation of five ventilators and fifteen patient monitors, enhancing critical care services in the northern sector.
- 675. Mr. Speaker, the Ministry through Christian Health Association of Ghana (CHAG) facilitated clubfoot correction surgeries at SDA Hospital, Gbawe, and St. John of God Hospital, Duayaw Nkwanta, under CHAG. At KBTH, the first-ever renal transplants, the introduction of a bipolar clinic, and the recruitment of a cardiopulmonary perfusionist to support advanced cardiac procedures were carried out. Furthermore, 20 corneal transplant surgeries were successfully conducted, restoring sight to patients with severe corneal impairments. A digitized bed management system was also instituted to streamline hospital referrals and admissions.

- 676. Mr. Speaker, 294 ambulance stations were fully functional and 16 Regional Dispatch Centers were established nationwide, enabling the swift allocation of ambulance crew to respond to distress calls. Furthermore, two Emergency Dispatch Centers (EDCs) were set up in Gushegu and Nkwanta South Municipalities, to strengthen the management of Emergency Obstetric and Newborn Care (EmONC).
- 677. Mr. Speaker, the National Blood Service also developed the Safe Blood Research Policy and Guidelines, alongside the full-scale launch of the BLOODSAFE research project, aimed at enhancing blood safety protocols nationwide. Additionally, two ultracentrifuges were procured and distributed to the Central and Northern Zonal Blood Centres to improve the capacity for advanced blood processing and storage.
- 678. Mr. Speaker, the Pharmacy Council introduced digital inspections and monitoring mechanisms to enhance regulatory oversight and compliance in pharmaceutical practice. Additionally, the National Electronic Pharmacy Platform (NEPP) was integrated with the NHIA, facilitating seamless access to pharmaceutical services for insured patients while improving transparency and efficiency in medicine distribution and claims processing.
- 679. Mr. Speaker, as part of the Nursing and Midwifery Council's (NMC) commitment to ensure competent and well-regulated workforce, the first phase of licensing examinations was conducted for 7,959 nurses and midwives, with 5,547 candidates passing and qualifying for professional practice. Additionally, the Council indexed 58,494 newly admitted students into the respective registers for the 2023 and 2024 academic years to streamline the registration and tracking of nursing and midwifery students.
- 680. Mr. Speaker, the Food and Drugs Authority (FDA) made key advancements in strengthening the regulation of food and non-medicinal health products in Ghana. The regulatory and administrative functions were re-certified to ISO 9001:2015, with an expanded scope that now includes the Bono and Western Regions. The ISO 17025:2018 accreditation was re-validated and the testing scope expanded from 58 to 63 tests, ensuring a higher standard of quality control for regulated products.
- 681. Mr. Speaker, a Memorandum of Agreement (MOA) was signed with The Gambia to facilitate the testing of medicine exports from Ghana. This partnership aims to enhance the quality assurance of Ghanaian pharmaceutical products, strengthening the country's reputation as a trusted exporter of medicines within the African sub-region. Government will focus on strengthening the Pharma society and the chamber to make Ghana a pharmaceutical hub in West Africa.
- 682. Mr. Speaker, the Ghana Health Service (GH¢), and other key stakeholders, implemented robust surveillance and response mechanisms to reduce the impact of emerging and re-emerging public health threats. The meningitis outbreak in the Upper West Region saw an increase in reported cases, rising from 97 cases with 11 deaths in 2023 to 199 cases with 23 deaths in 2024, with 49 confirmed cases through laboratory diagnostics. The Ministry, in collaboration with regional and district health administrations, intensified case detection, laboratory confirmation, and case management, alongside the deployment of vaccines and preventive measures in high-risk areas.

- 683. Mr. Speaker, immunization programmes were restored after addressing vaccine shortages, and disease surveillance was strengthened through the National Public Health Emergency Operations Centre (PHEOC). Efforts to manage Non Communicable Diseases improved through increased screening and digital health tools.
- 684. Mr. Speaker, moving forward, the Ministry will enhance epidemic preparedness and response capacity through expanded immunization programmes, integrated disease surveillance, and improved water, sanitation, and hygiene (WASH) interventions. These efforts aim to safeguard public health and mitigate the socio-economic impact of disease outbreaks.
- 685. Mr. Speaker, the Ministry will prioritize the establishment of the Ghana Medical Care Trust Fund to support the cost of treating cervical, breast, prostate, and childhood cancers (Burkitt's lymphoma), hypertension, heart diseases, and diabetes. Additionally, efforts will be intensified to implement free Primary Healthcare at the lower levels of care, covering essential health services at CHPS compounds, Health Centres, and Polyclinics. This initiative will ensure equitable access to maternal and newborn care, reproductive health, adolescent and child health, nutrition, HIV and TB treatment, immunization, health promotion, and the management of common illnesses and injuries.
- 686. The Ministry will also give significant attention to medical tourism, finalising, publishing, and implementing the Medical Tourism Policy and Strategy. In this regard, the Korle-Bu Teaching Hospital will be refurbished into an ultramodern quaternary specialist hospital to reduce reliance on medical care and training abroad. Additionally, Ho Teaching Hospital will be upgraded to provide comprehensive specialist services, improving regional access to advanced medical care.
- 687. Mr. Speaker, Government is committed to completing the health infrastructure projects under the Agenda 111 and will adopt a phased approach in the medium term.

#### **National Labour Commission**

### **Performance and Outlook for 2025**

- 688. Mr. Speaker, the National Labour Commission received 400 complaints from individuals, groups, trade unions as well as employers and handled a total of 677 complaints which includes 277 cases rolled over from the previous years. Out of the 677 cases handled, the Commission resolved 458 complaints.
- 689. To create the needed enabling environment, the Commission will educate workers and employers as well as potential employers and employees on the requirements of the Labour Law, specifically, managing the employment relationship, rights and responsibilities of employers and employees and settling industrial disputes.

### Ministry of Gender, Children and Social Protection

# 2024 Performance and Outlook for 2025

690. Mr. Speaker, the Affirmative Action Bill was passed into law in July 2024. This serves as a major milestone in the nation's quest to empower women for their full participation in national development. The Act seeks to promote the participation of women in public and private life and has outlined clear targets to be achieved by 2030.

- 691. In 2025, a Legislative Instrument for the implementation of the Affirmative Action Act will be developed. Additionally, the revised National Strategy for addressing Adolescent Pregnancy in Ghana (2024-2029) will be implemented to create awareness on women's right promotion and protection.
- 692. Mr. Speaker, the Ministry conducted an extensive child protection awareness campaign, reaching out to a total of 2,177,353 individuals. Additionally, 1,123,273 individuals were engaged through the Ghanaian against Child Abuse Social Drive Campaign to raise awareness among the populace regarding the promotion and safeguarding of children's rights across the country. A total of 328,586 stakeholders were sensitised on their role in child rights promotion through the Community Child Protection Tool Kit.
- 693. Mr. Speaker, the Ministry through the Social Welfare Information Management System (SWIMS) received and addressed a total of 15,834 cases out of which 6,610 and 9,224 were male and female respectively. In addition, 679 Day Care Centres were registered and 1,520 licenses renewed across the country.
- 694. Mr. Speaker, in line with the Government's commitment to combating human trafficking, the Ministry compiled and submitted the Trafficking in Persons (TIP) Report which led Ghana to maintain the Tier 2 classification for the seventh consecutive year.
- 695. Mr. Speaker, to reduce the impact of the economic adjustment on the vulnerable and ensure the value of the LEAP cash grant does not erode, the Government implemented the LEAP indexation mechanism to protect the LEAP grant against inflation. As a result, the 2023 grant amount was doubled as follows: one-member household increased from GH¢128.00 to GH¢256.00; two-member household GH¢152.00 to GH¢304.00; three-member households GH¢176.00 to GH¢352.00; and four-member and above household from GH¢212.00 to GH¢424.00.
- 696. The increase ensured improvement in the consumption of beneficiary household for improved resilience. Six cycles of LEAP payment were undertaken to 350,000 households. Government will complete the reassessment of the LEAP Programme and further expand the beneficiaries to 400,000 households.
- 697. Mr. Speaker, the Ministry provided one hot and nutritious meal to 4,231,059 pupils under the Ghana School Feeding Programme. The Programme engaged 34,350 caterers and cooks especially women to generate income and improve their livelihoods. Government will continue the implementation of the Ghana School Feeding Programme and work with stakeholders to administratively decentralize the School Feeding Programme.
- 698. Mr. Speaker, the Ministry will work on the amendment, revision and development of relevant policies and acts including; the Domestic Violence Policy 2009, Early Childhood Care and Development 2004, Persons with Disability Act 2006, and Social Protection Bill 2024, for the protection of the vulnerable. The Ministry will sensitise stakeholders on gender, children and social protection issues and provide social welfare services to children and their families.

### **Ministry of Youth Development and Empowerment**

- 699. Mr. Speaker, the Ministry of Youth Development and Empowerment (MYDE) is a new Ministry created by the Executive Instrument (E.I.) 1, 2025 with the mandate to formulate, coordinate, monitor policies and programmes to promote youth development and empowerment. The Agencies under the Ministry existed prior to its establishment and implemented programmes for the empowerment of the youth in the country.
- 700. The Youth Employment Agency (YEA) engaged 167,500 youth under their various job creation modules. The modules included the Community Protection Assistants, Fire and Prison Service Assistants; Community Health Workers and Teaching Assistance, Youth in Modern Building Technology (YEA/ BRRI), Community Improvement and Youth in Agriculture modules among others. In 2025, the Agency will further engage 113,200 under the various modules.
- 701. The National Youth Authority (NYA) educated 6,006,631 young persons on health, environment and other social issues through social and the traditional media platforms. The Authority organised and registered 1,695 youth groups across the country and engaged 2,133 youth in voluntary programmes. The NYA continued with the construction of five Youth Resource Centres with Wa Resource Centre completed and the remaining at various stages of completion: Dormaa Ahenkro 65 percent; Dunkwa 82 percent; Axim 75 percent; and Ho 90 percent. The Authority, in 2025, will work towards the completion of these projects.
- 702. The National Service Authority (NSA) supervised the deployment of 145,000 National Service Personnel (NSP) to various sectors of the economy. The Authority also introduced innovative programmes aimed at promoting self-employment among personnel. The beneficiaries were provided with start-up capital upon completion. About 2,000 NSP are being trained in agribusiness while 3,000 others are receiving training on modern cocoa farming methods. The Ministry will ensure the youth acquire demand-driven employable and entrepreneurship skills, participate in governance, decision making process, volunteerism and patriotism for national development.
- 703. The Ministry through the National Apprenticeship Programme (NAP) will train 10,000 youth, particularly females in the agricultural food chain for the District Skills and Entrepreneurship Roadshow (ASH) and provide them with startup support. The NYA will continue with its education and awareness creation on health, environment and other social issues through all media platforms targeting 1,000,000 youth.
- 704. Mr. Speaker, through the National Entrepreneurship and Innovations Programme (NEIP), the Ministry will implement the "adwumawura" programme by training and supporting 10,000 youth entrepreneurs with working capital.

# **Public Safety Sectors**

### Office of the Legal Aid Commission

705. Mr. Speaker, the Legal Aid Commission received a total of 9,642 cases and resolved 3,952 with the remaining 5,690 cases pending at various courts. These cases were made up of marital/matrimonial, maintenance, divorce, manslaughter, murder, rape, defilement among others. The Commission carried out 135 sensitisation programmes across various media and community platforms nationwide on the services they provide to the public. In 2025, the Commission will continue to represent the vulnerable and help in the resolution of cases through mediation as an alternative method of resolving disputes.

# **Ministry of Defence**

- 706. Mr. Speaker, the implementation of the "Earned Dollar Payment Policy" for deployed troops for Peace Support Operations (PSOs) continued in 2024. The Ministry through the Ghana Armed Forces contributed 2,700 troops with equipment towards international peacekeeping efforts. In 2025, the Ministry will continue to implement the Policy.
- 707. The reconstruction of the Ghana Military Academy at Teshie was completed. In addition, the construction of two-bedroom half compound houses for some selected Garrisons (2,3,4,5 and 7) were completed. This has provided 320 accommodation units to augment existing accommodation. The Ministry, through innovative financing, will see to the completion of the many uncompleted housing units and infrastructure projects in the medium-term.
- 708. Mr. Speaker, the Ghana Armed Forces (GAF) continued to provide surveillance of Ghana's airspace, territorial waters/boundaries, and collaborated with other security services for the maintenance of internal peace and security. In 2025, GAF will continue to maintain internal peace and security.
- 709. To prevent cross border crimes and threat of terrorism, efforts at establishing 15 Forward Operating Bases (FOBs) along the northern borders of the country is progressing steadily. In addition, the construction of the FOB at Ezinlibo in the Western Region, when completed, will be part of the national strategic programme to protect Ghana's oil and gas resources.
- 710. Mr. Speaker, Government is poised to complete and operationalise the Afari Military Hospital Project in the Ashanti Region and improve facilities at 37 Military Hospital. The construction of the Commander-in-Chief's Sports Centre at 6 Garrison Tamale is ongoing. The projects, when completed, will promote the health and general wellbeing of the personnel and officers of the Ghana Armed Forces.

### **Commission on Human Rights and Administrative Justice**

711. Mr. Speaker, the Commission on Human Rights and Administrative Justice received 8,567 human rights complaints and resolved 8,053. In addition, 5,520 public education and sensitisation programmes on human rights were undertaken. The Commission received 285 Administrative Justice complaints and resolved 286 in 2024. Furthermore, 1,319 public education and sensitization programmes on administrative justice were undertaken.

- 712. The Commission investigated 36 cases of breach of Code of Conduct for public officers and other corruption related cases and resolved 30. In addition, a total of 1,486 public education and sensitization programmes on anti-corruption and National Anti-Corruption Action Plan (NACAP) were undertaken.
- 713. In 2025, the Commission will develop NACAP 2, investigate about 10,600 cases on human rights, administrative justice, corruption and breaches of Code of Conduct by public officers and commence implementation of the National Action Plan on Business and Human Rights (NAP on BHR).

# Office of the Attorney-General and Ministry of Justice

- 714. Mr. Speaker, the age-old office accommodation challenge faced by the Office of the Attorney-General and Ministry of Justice has been mitigated with the construction of the ten-storey Law House complex. The Law House has 130 offices, 80-seater conference room, meeting rooms, a library and archive room, which has boosted productivity and staff moral.
- 715. The Office represented the State in 999 civil cases brought against the State in various courts, which could have resulted in the State paying huge sums of money to the plaintiffs as judgment debts. The Office reviewed 81 Agreements and Contracts and 51 Memorandum of Understanding for MDAs and MMDAs to ensure value for money. The Office proffered opinion relating 149 petitions and requests received from MDAs and the general public. It also provided 71 Legal Opinions/Advice and received 243 Notices of Intention to commence legal action against the State.
- 716. Mr. Speaker, the Office drafted 8 Substantive Legislation and 569 Subsidiary Legislations which were enacted by Parliament. In addition, the following draft legislation were laid in Parliament: Ghana Deposit Protection (Amendment) Bill, 2024, University for Engineering and Applied Sciences Bill, 2024, Customs (Amendment) Bill, 2024, Energy Commission (Amendment) Bill, 2023, Environmental Protection Authority Bill, 2023, International Criminal Court Bill, 2023, National Petroleum Authority Bill, 2023, Social Protection Bill, 2023, Rent Bill, 2023, Intestate Succession Bill, 2023, and Grains Development Authority (Amendment) Bill, 2022 but were not passed before the 8th Parliament rose.
- 717. The Office received 2,511 dockets, initiated prosecutions in the various courts across the country, and dealt with 2,440 motions, appeals, petitions, extraditions, and mutual legal assistance. The Office resolved 125 petitions, dealt with 2 extraditions and provided 72 mutual legal assistance among others.
- 718. Mr. Speaker, in 2025, the Office envisages receiving 1,900 criminal cases from the various investigative bodies out of which 1,700 will be prosecuted. It also anticipates proffering advice relating to 500 criminal cases to be received from the Police. Additionally, the Office will also resolve issues pertaining to 150 out of a projected 200 petitions.

- 719. In 2025, the Office will conduct research on public perception of the Jury System in the administration of Criminal Justice in Ghana (Case of Central and Western Regions). The Office will represent and defend the State in 700 civil suits, review 135 agreements and contracts, resolve and respond to 200 petitions and provide about 100 legal opinions and advice on requests received by the Office.
- 720. The Registrar-General's Department (RGD) registered 1,239 Marriages, processed 2,051 Trademarks filings and registered 1,419 trademarks to protect marriage unions and intellectual property rights. The Department filed 441 Patents and registered 267 (made up of 251 for Africa Regional Intellectual Property Organisation (ARIPO) and 16 local registrations).
- 721. In 2025, the Department estimates to register 1,500 marriages, administer 680 estates, file 3,400 trademarks and register 2,800 as well as organise public awareness programmes on Intellectual Property laws, the National Intellectual Property policy, and strategy. The Department will also continue the development of regulations for trademark and patent Acts and review the Administration of Estate Act to boost the registration processes and revenue generation.
- 722. Mr. Speaker, the Copyright Office registered 848 Copyright Works to protect creative works and encourage innovation. In 2025, the Office will register 1,000 copyright-protected works. In addition, the Office will organise five sensitisation workshops for targeted stakeholders and organise six public awareness programmes for educational institutions. The Office will also undertake public education programmes in five print and electronic media.
- 723. The Council for Law Reporting made progress in its activities aimed at promoting legal research and the dissemination of legal information in Ghana. The Council published 700 Copies of the 2020-2022 Ghana Law Reports (GLR) Volumes I and II. In 2025, the Council will publish 700 copies of the 2023-2024 GLR Vol. 1; 400 copies of the 2023 Review of Ghana Law (RGL); and 700 copies of the 2016-2017 Vol. 2 GLR. These publications will provide legal practitioners and scholars with valuable insights into recent developments in Ghanaian jurisprudence.
- 724. Mr. Speaker, the Economic and Organized Crime Office (EOCO) made progress in combating economic and organised crime and recovered a total amount of GH¢ 199,897,695.33. The Office investigated a total of 563 cases and out of these, 15 cases are being prosecuted in various courts and have secured no court convictions. In 2025, EOCO will investigate 400 cases, with 30 cases set to be prosecuted.
- 725. Mr. Speaker, the General Legal Council (Ghana School of Law) called 958 lawyers to the Bar. The Council disposed of 141 disciplinary cases against lawyers, out of 207 complaints received, pursuant to the disciplinary proceedings, the name of the lawyer was struck off the roll of lawyers. In 2025, the Council expects to call 1,100 newly qualified lawyers to the Bar and complete Phase I of the re-development project of Ghana School of Law to ease the current congestion.
- 726. Mr. Speaker, the Office of the Registrar of Companies (ORC) registered a total of 170,952 Businesses/Companies comprising: 652 Subsidiary Business Names; 9,337 Companies Limited by Guarantee; 283 Partnership; 21,212 Companies Limited by Shares; 139,387 Sole Proprietors and 81 External Companies. The Office published

- 152 Companies Bulletin to keep the public updated on business registration activities and compliance.
- 727. In 2025, the ORC anticipates registering 170,000 businesses and 170 Insolvency Practitioners. The Office will complete Phase I of the new office, establish and operationalise service centres and provide a 24/7 helpline to promote business registration. The Office will also establish 10 satellite offices across the country to enhance access to registration processes.
- 728. To improve revenue mobilisation, the Office will, in 2025, organise 20 sensitization workshops on a new software for the registration of businesses. The Office will also carry out 10 registration campaigns on the online registration process, Company Registration Procedures and Reforms, and the operationalisation of ORC and the Companies Act, 2019 (Act 992). These programmes will help educate customers and stakeholders on the relevant laws and their impact while encouraging businesses to file and renew their annual returns.

#### **Judicial Service**

- 729. Mr. Speaker, the Judicial Service, in pursuit of improving the preservation of judicial documents and processes at the Supreme Court and the Court of Appeal, initiated the construction of a three-storey office and archival block within the Head Office precincts. In addition, the Service, awarded a contract for the reconstruction of the Wa Court and Administration Complex projects.
- 730. As part of efforts to enhance access to and efficiency in justice delivery, the Judicial Service, embarked on the implementation of a Paperless Court System for the Supreme Court and the Courts of Appeal. The initiative is expected to: reduce turnaround time in processing dockets; expedite the prosecution of court cases; decrease adjudication time; and improve access to efficient judicial services.
- 731. Mr. Speaker, to enhance the knowledge of court users and the general public in the Court-Connected Alternative Dispute Resolution (CCADR) Programme, the Judicial Service conducted extensive media campaigns and mass mediation exercises during the 2024 ADR Week on the theme, "Building the Pillars of Justice through Alternative Dispute Resolution". The Programme aimed at reducing case backlogs in the regular court system and provide disputants with the opportunity to participate directly in resolving their disputes. A total of 10,314 cases were referred by the courts for mediation with 8,785 cases mediated and 3,105 cases settled.
- 732. Mr. Speaker, to enhance judicial infrastructure, improving efficiency, and expanding access to justice for all citizens, the following initiatives will be undertaken in 2025: continue the construction of the Wa Court and Administration Complex; the three-storey storage and archival building for the Supreme Court and Court of Appeal and the Phase I of the e-Justice Project.

# **Ministry of the Interior**

733. Mr. Speaker, the Ministry of the Interior in consultation with the Office of the Attorney-General and the Ministry of Justice, drafted the Prisons Service (Parole) Regulations. These regulations aim to establish procedures and criteria for granting parole to eligible

- inmates, enhancing rehabilitation, reducing recidivism, and alleviating overcrowding. The Ministry, in 2025 will present the Regulations to Parliament for enactment.
- 734. Mr. Speaker, the Ministry initiated processes to implement Section 43 of the Narcotics Control Commission Act, 2020 (Act 1019) and the Narcotics Control Commission Regulation 2023 (L.I.2475) for the cultivation and management of cannabis with 0.3 percent tetrahydrocannabinol (THC) content on a dry weight basis in Ghana. Comprehensive Guidelines for the cultivation and management of cannabis was drafted with the associated charges and fees that will be laid before Parliament for approval in 2025.
- 735. Mr. Speaker, the National Commission on Small Arms and Light Weapons (NACSA), as part of the National Weapons Marking Exercise, aimed at promoting better accountability, easy identification and tracing of weapons, marked 20 percent of the Ghana Armed Forces weapons.
- 736. As part of the Commission's efforts in creating public awareness on the dangers of illicit small arms and gun violence for public safety and security, the Commission launched its "Silence the Gun to Save a Life; Ballot Without Bullets" Campaign to promote gun-violence-free and peaceful general elections in 2024. The Commission also mobilised and sensitised 120 blacksmiths on the dangers of illicit arms production and proliferation. In 2025, the Commission will continue to implement comprehensive programmes aimed at preventing, combating and eradicating the illicit proliferation and misuse of small arms and light weapons.
- 737. Mr. Speaker, the Ghana National Fire Service (GNFS) responded to 6,436 fire outbreaks, intensified fire safety education, organisational fire audits, and increased patrols in markets nationwide. This proactive approach saved properties worth millions of Ghana Cedis. Additionally, the Service attended to 579 road traffic collisions, resulting in 2,394 injured and 280 fatalities, as well as 162 rescue incidents, which led to 96 injured and 34 deaths.
- 738. To ensure compliance with fire safety standards, the Service conducted 16,646 fire audits and inspections at public and residential premises. Furthermore, 21,627 fire certificates were issued, including 16,097 renewals for existing buildings. The Ministry completed Phase I of the Fire Colleges at Akwadum in the Eastern Region, Wungu in the North East Region and Duayaw Nkwanta in the Ahafo Region. The Ministry will work to complete ongoing projects including the construction of the training school and fire station at Bogoso, sponsored by the chiefs and community.
- 739. Mr. Speaker, the National Peace Council (NPC) undertook various initiatives to promote electoral peace, conflict resolution, and institutional strengthening ahead of the 2024 general elections. A total of 191 election observers were deployed to monitor the conduct of the elections at selected hotspots and constituencies to ensure transparency and fairness. In 2025, the National Peace Council will continue to undertake Peace Education and Advocacy against the threat of violent extremism, terrorism and vigilantism, and sensitisation on hate speech and other forms of indecent language across the country.

- 740. Mr. Speaker, the National Disaster Management Organization (NADMO) conducted 8,206 public education and sensitisation campaigns nationwide, focusing on good sanitation practices, flood prevention, earthquakes, and other disaster-related topics. Additionally, NADMO engaged in 6,950 community discussions and outreach programmes to promote disaster risk reduction and facilitated information sharing on disaster risk management.
- 741. NADMO conducted 6,815 field trips to assess the extent of destruction and gathered vital data for informed decision-making, and responded to 1,179 emergencies nationwide and supported 52,500 victims of disasters. In 2025, NADMO will intensify public education in communities for disaster risk reduction, resilience and continue engagement with key stakeholders to enhance information sharing and transmit early warning signals for disaster preparedness and response.
- 742. Mr. Speaker, to further bolster security, the Ghana Police Service, activated the Emergency Command Centre (ECC) at the National Police Headquarters. The ECC is a 24-hour operational centre to monitor events of national interest across the nation. The Police Administration also actively engaged stakeholders, including the Electoral Commission and the Ghana Pentecostal and Charismatic Council, to ensure cooperation and maximum security before, during, and after the 2024 general elections.
- 743. Mr. Speaker, to combat robbery and violent crimes, the Police deployed additional personnel to key areas, especially major highways and intensified peace-building efforts in conflict zones such as Yendi, Tamale, and Bawku. In addition, the Service completed the Tema Police Divisional Headquarters and inaugurated an ultra-modern police station in Kwahu Asakraka and 320 homes for police personnel in Tesano, Accra.
- 744. In 2025, the Police Service will continue to enhance its operational effectiveness and ensure the safety and security of Ghanaians. The Service will increase its presence in communities and on highways to ensure visibility and accessibility to the public. In addition, the Service will extend its horses and dogs patrols to selected Police regions.
- 745. Mr. Speaker, the Narcotics Control Commission (NACOC), expanded its monitoring and enforcement operations across all 16 regions, intensifying efforts in key districts such as Bibiani, Dadeaso, Debiso, Tema, and Abokobi. In addition, extensive public education campaigns were organised to sensitise 342,359 individuals across 1,367 institutions, including schools, faith-based organisations, and corporate bodies. Counselling and treatment interventions were also extended to 866 individuals in prison facilities and rehabilitation centres.
- 746. Mr. Speaker, the Commission, through surveillance and intelligence gathering, intercepted 3,758 kg of various narcotic drugs, with tramadol constituting 86.8 percent of the total seizures. These operations prevented illegal drugs worth over US\$31.5 million from entering the financial networks of drug trafficking organisations. A total of 41 drug-related seizures were made, resulting in 35 arrests. Eleven drug-related cases were prosecuted, alongside 7 narcotics-related criminal cases involving 13 individuals.

- 747. In 2025, the Commission will continue its drug supply reduction efforts by enhancing land border controls, gathering intelligence on new psychoactive substances, and conducting effective interdictions at airports and seaports.
- 748. Mr. Speaker, the Ghana Immigration Service (GIS) remains vigilant in securing Ghana's borders against unauthorised entry, illicit activities, and other security threats. The Service intercepted multiple smuggling attempts, including cocoa beans and fuel at various entry points. GIS also facilitated legitimate migration, recording 104,963 arrivals and 127,911 departures during the reporting period, and issuing a total of 20,668 permits and visas.
- 749. To address accommodation challenges, GIS completed office and residential projects at Yaakrom, Gonokrom, Savelugu, Elubo, and Sampa. The Service will continue ongoing projects including the construction of municipal offices in Ga West and Ashaiman, a four-storey residential block in Takoradi, and office renovations at Abokobi in the Greater Accra Region.
- 750. In 2025, the Service will deploy advanced surveillance technology at entry and exit points, upgrade border infrastructure, and provide specialised training on migration laws, risk profiling, and border surveillance. Efforts will also be made to strengthen counterterrorism measures, intelligence operations, and inter-agency collaborations. Additionally, the Service will digitalise visa and permit processing and enforce migration laws.
- 751. Mr. Speaker, the Ghana Refugee Board (GRB), received, screened, and registered 6,686 asylum seekers. In collaboration with the National Identification Authority, 663 Non-Citizen Identity Cards were issued to refugees, facilitating their integration and access to essential services. Additionally, 42 refugees and students under the Accelerated Learning Scheme (ALS) were supported to pursue tertiary education.
- 752. To improve living conditions of asylum seekers, 62 shelters at the Krisan Refugee Camp were renovated to accommodate displaced persons. In response to the growing influx of asylum seekers from Burkina Faso, stakeholder engagements were held in the Upper East and West Regions to assess and address emerging challenges. In 2025, the Board will continue to protect all refugees and asylum seekers and intensify sensitisation and community engagement efforts to ensure their security.
- 753. Mr. Speaker, the Ghana Gaming Commission undertook 53 Anti-Money Laundering (AML) inspections across 24 casinos and 23 sports betting companies. Additionally, 73 monitoring exercises were conducted nationwide to ensure compliance with the Gaming Act, leading to the closure of three illegal land-based gaming operators and five online operators.
- 754. The Commission, in collaboration with the Financial Intelligence Centre (FIC), trained 70 gaming operators on AML regulations and suspicious transaction reporting. Additionally, an underage gambling sensitisation campaign reached over 8,000 students across Greater Accra, Ashanti, Central, Northern, and Bono Regions. In 2025, the Commission plans to finalise and implement the Responsible Gaming Policy for the gaming industry. It will also engage stakeholders regarding the draft Gaming Authority Bill and undertake a comprehensive nationwide operational tour of gaming facilities.

### **Office of the Special Prosecutor**

- 755. Mr. Speaker, the Office of the Special Prosecutor (OSP) concluded four investigations into bribery and corruption related cases against public officers and private individuals. Currently, nine investigations are ongoing, and three prosecutions are at various courts. The Office released a comprehensive report on a nationwide investigation into the Government of Ghana Payroll leading to a savings of GH¢34.25 million. The Office also recovered a total of GH¢ 2,854,144.80 and initiated the following key corruption prevention interventions: Youth against Corruption (YAC) Initiative; Engagement with Religious Bodies; and Engagement with Professional Bodies.
- 756. In 2025, the Office will continue and complete investigations already started. Furthermore, the Office will execute high-impact anti-corruption initiatives and recoveries from corruption-related offenses such as investigations and asset recovery operations; aggressive nationwide anti-corruption education campaigns; and support for intelligence gathering and inter-agency collaborations.

# **SECTION 7: CONCLUSION**

- 757. Mr. Speaker, the state of the economy as I have just presented, does not reflect an economy that has turned the corner; it reflects an economy in severe distress, burdened by debt repayment humps, mismanagement and a lack of accountability.
- 758. This budget sets Ghana on a path of fiscal responsibility, debt sustainability, macroeconomic stability and job creation. It is about resetting the economy and restoring hope.
- 759. Ghanaians reaffirmed their faith in a better future when they actively participated in the National Economic Dialogue on 3rd and 4th March, 2025.
- 760. A key outcome of the Dialogue was the confirmation that the fundamental problem with our economy is fiscal indiscipline.
- 761. The NPP administration awarded contracts outside the expenditure framework.
- 762. They borrowed over and above Ghana's capacity to repay.
- 763. Mr. Speaker, H.E John Mahama's administration will be fiscally disciplined and deliver improved public services to our people in a cost-effective manner.
- 764. We remain steadfast in meeting the IMF programme targets while restoring Ghana's creditworthiness.
- 765. We have achieved a lot in a short time, but this is only the beginning. Our commitment to reform will not waver.
- 766. Those who doubt our resolve underestimate the determination of the people of Ghana, who will no longer tolerate ineffective governance.
- 767. Together, we will navigate these turbulent times and emerge stronger.
- 768. Mr. Speaker, we are making progress:
  - i. We committed to running a lean and efficient government of 60 ministers We have delivered!
  - ii. We committed to Scrapping the E-Levy We have delivered!
  - iii. We committed to scrapping the Betting (winnings) tax We have delivered!
  - iv. We committed to eliminate academic fees for first year public tertiary students We have delivered!
  - v. We committed to providing free tertiary education for all People with Disability We have delivered!
  - vi. We committed to having a dedicated source of funding for free secondary education We have delivered!

- vii. We committed to distributing sanitary pads to our school girls We have delivered!
- viii. We committed to uncap the GETFund—We have delivered!
  - ix. We committed to uncap the NHIL— We have delivered!
  - x. We committed to uncap the Road Fund– We have delivered!
- xi. We committed to hold a National Forum on Education We have delivered!
- xii. We committed to hold a National Dialogue on the Economy We have delivered!
- xiii. We committed to deliver Free Primary Healthcare We are delivering!
- xiv. We committed to deliver the MahamaCares programme to finance the treatment of non-communicable diseases We are delivering!
- xv. We committed to deliver free textbooks to school children We are delivering!
- xvi. We committed to sustainable debt management We are delivering!
- xvii. We committed to implement the US\$10 billion Big Push Programme for accelerated infrastructure development We are delivering!
- xviii. We committed to a Constitution Review process We are delivering!
  - xix. We committed to build the Ghana we want together We are delivering!
  - xx. We committed to Recover All Looted State Funds under our Operation Recover All Loot programme We are delivering!
  - xxi. We committed to Reset Ghana We are delivering!
- 769. Mr. Speaker, I call on Parliament, the business community, civil society, investors, and all citizens to support the bold reforms outlined in this budget.
- 770. Together, we have the power to build a resilient economy that not only tackles today's challenges but secures a prosperous future.
- 771. This budget is a foundation upon which we will build a more resilient and equitable society.
- 772. This budget is not just about numbers—it is a blueprint for growth, stability, and opportunity.
- 773. With unity and determination, we can restore faith in our economy, foster innovation, and uplift every Ghanaian.

- 774. Mr Speaker, on behalf of His Excellency President John Dramani Mahama, I invite this august House to join hands as we work to build the Ghana we want together.
- 775. Mr. Speaker, I so move

# **APPENDICES**

Appendix 1A: Gross Domestic Product (GDP) at Constant 2013 Prices by Economic Activity (Gh¢ Million)

TPPC	HUIX IA. GIUSS DUIHESLIC PIUL	auct (OE	or y at C	JIIJCAIIC	2013 1 1	ices by	LCOHOH	IIC ACCIV	16) (2114	. 1-11111011	<i></i> _	
S/N	ITEMS	2019	2020	2021*	2022*	2023*	2024*	2025**	2026**	2027**	2028**	2029**
1.	AGRICULTURE	31,271	33,549	36,386	37,900	40,124	41,255	43,221	45,823	48,195	50,541	53,017
1.01	Crops	23,636	25,677	27,963	29,025	30,969	31,971	33,601	35,718	37,575	39,379	41,308
	o.w. Cocoa	2,768	2,807	3,099	3,127	3,116	2,418	2,552	2,763	2,890	2,896	2,914
1.02	Livestock	4,184	4,412	4,653	4,909	5,228	5,411	5,660	5,943	6,246	6,565	6,887
1.03	Forestry and Logging	2,037	1,846	1,927	1,960	1,839	1,732	1,812	1,904	2,001	2,103	2,206
1.04	Fishing	1,414	1,614	1,843	2,006	2,088	2,140	2,148	2,257	2,372	2,493	2,616
2.	INDUSTRY	61,537	60,001	59,714	60,069	59,020	63,214	65,604	69,638	73,121	76,979	81,713
2.01	Mining and Quarrying	27,240	24,737	21,722	23,651	24,057	26,317	27,107	29,059	30,250	31,714	34,061
	o.w. Oil & Gas	13,932	13,288	11,617	10,627	10,255	10,369	9,284	10,315	10,234	10,989	13,321
	o.w. Gold	9,815	8,621	5,927	7,842	8,366	9,968	10,258	11,109	11,052	10,837	11,396
2.02	Manufacturing	19,066	19,431	21,013	20,492	20,684	21,501	22,361	23,389	24,605	25,860	27,127
2.03	Electricity	2,012	2,210	2,385	2,301	2,052	2,094	2,177	2,277	2,396	2,518	2,641
2.04	Water and Sewerage	731	747	941	895	917	909	946	989	1,040	1,094	1,143
2.05	Construction	12,488	12,876	13,653	12,729	11,309	12,394	13,013	13,924	14,829	15,793	16,741
3.	SERVICES	64,317	64,754	70,820	75,259	79,560	84,244	87,431	90,778	95,160	99,863	104,089
3.01	Trade; Repair Of Vehicles, Household Good	16,330	15,856	16,861	17,087	17,131	17,755	18,430	19,158	20,116	21,141	22,029
3.02	Hotels and Restaurants	5,950	3,749	3,925	3,926	4,084	4,278	4,445	4,621	4,852	5,099	5,313
3.03	Transport and Storage	8,903	9,270	9,933	10,330	10,736	11,355	11,798	12,264	12,877	13,534	14,102
3.04	Information and communication	5,158	6,267	8,252	9,999	11,951	13,843	14,383	14,951	15,699	16,499	17,242
3.05	Financial and Insurance Activities	6,681	7,299	7,474	8,205	8,648	9,319	9,682	10,065	10,568	11,107	11,574
3.06	Real Estate	1,448	1,617	1,762	1,692	1,761	1,787	1,857	1,930	2,027	2,130	2,220
3.07	Professional, Administrative & Support Serv	1,879	1,764	1,955	1,803	1,879	1,901	1,975	2,053	2,155	2,265	2,360
3.08	Public Administration & Defence; Social Sec	5,287	5,816	7,301	7,746	8,095	8,312	8,586	8,844	9,153	9,620	10,024
3.09	Education	6,535	7,045	6,772	7,461	7,786	7,994	8,290	8,605	8,992	9,397	9,792
3.10	Health and Social Work	4,256	4,507	4,847	5,295	5,736	5,986	6,208	6,444	6,766	7,037	7,318
3.11	Other Service Activities	1,890	1,565	1,739	1,716	1,752	1,714	1,777	1,845	1,956	2,034	2,115
4.	GDP at basic prices	157,125	158,304	166,920	173,228	178,703	188,713	196,255	206,240	216,476	227,383	238,819
	Net indirect Taxes	8,182	7,853	7,672	8,007	8,223	8,839	9,166	9,512	10,082	10,536	10,979
5.	GDP in purchasers' value	165,308	166,157	174,592	181,235	186,926	197,553	205,422	215,752	226,558	237,919	249,798
	o.w. Informal GDP at purchasers' value	45,367	45,014	47,049	49,083	51,824	53,911	56,090	58,830	61,781	64,859	68,739
6.	Non-Oil GDP	151,375	152,869	162,975	170,608	176,671	187,184	196,137	205,436	216,324	226,930	236,477

<sup>\*</sup> Provisional

<sup>\*\*</sup> Projection

Appendix 1B: Gross Domestic Product (GDP) at Current Market Prices by Economic Activity (Gh¢ Million)

S/N	ITEMS	2019	2020	2021*	2022*	2023*	2024*	2025**	2026**	2027**	2028**	2029**
1.	AGRICULTURE	61,765	73,896	90,758	119,879	185,922	243,743	297,388	349,360	395,384	446,658	504,995
1.01	Crops	48,925	59,816	74,173	101,087	161,839	217,280	267,183	313,837	355,384	401,229	453,718
1.01	o.w. Cocoa	5,793	6,627	9,364	101,087	14,890	15,341	18,044	21,332	24,100	26,502	29,269
1.02	Livestock	5,655	6,134	7,080	7,510	10,117	10,672	12,168	14,246	16,095	18,218	29,269
1.02	Forestry and Logging	4,257	4,395	4,947	5,902	6,956	7,830	9,091	10,605	11,982	13,563	15,309
1.03	Fishing	2,929	3,551	4,557	5,381	7,010	7,830	8,946	10,603	12,058	13,648	15,405
2.	INDUSTRY	110,913	117,099	131,145	193,332	261,589	338,817	391,126	451,385	508,631	576,347	657,925
2.01	Mining and Quarrying	47,460	41,715	41,582	77,245	106,417	152,754	174,502	200,161	222,954	251,507	289,567
2.01	o.w. Oil & Gas	21,335	13,793	21,082	32,939	37,275	48,015	49,442	57,350	59,286	66,987	85,450
	o.w. Gold	22,737	27,233	18,636	42,904	65,580	88,052	98,594	115,101	123,666	134,595	157,115
2.02	Manufacturing	36,229	42,929	50,257	70,553	98,908	118,480	138,006	158,934	180,073	204,019	230,650
2.02	Electricity	4,377	4,808	5,458	5,363	6,428	6,836	7,891	9,244	10,474	11,856	13,388
2.04	Water and Sewerage	2,294	2,539	3,931	4,581	6,428	6,589	7,606	8,752	9,916	11,224	12,632
2.05	Construction	20,552	25,108	29,916	35,590	43,409	54,157	63,121	74,293	85,214	97,741	111,687
3.	SERVICES	160,948	177,111	209,249	262,789	382,733	515,853	613,055	697,148	786,443	888,706	996,031
3.01	Trade; Repair Of Vehicles, Household Goods	53,766	62,201	73,634	99,820	163,890	244,662	290,783	331,892	374,623	423,652	474,775
3.02	Hotels and Restaurants	12,473	8,716	10,013	11,823	15,970	18,631	22,164	25,297	28,555	32,292	36,188
3.03	Transport and Storage	23,530	26,567	32,685	36,958	49,110	65,919	78,421	89,507	101,031	114,254	128,041
3.04	Information and Communication	10,177	13,807	17,745	21,970	27,184	31,989	38,056	43,516	49,118	55,547	62,429
3.05	Financial and Insurance activities	12,637	14,363	15,770	21,760	31,366	39,067	46,476	53,143	59,985	67,836	76,022
3.06	Real Estate	9,006	10,087	11,297	11,885	16,979	20,600	24,507	27,513	31,055	35,119	39,357
3.07	Professional, Administrative & Support Service	5,016	5,169	5,986	7,172	10,502	12,706	15,115	17,205	19,456	22,003	24,658
3.08	Public Administration & Defence; Social Seci	11,643	14,237	18,698	21,863	29,204	35,722	42,251	47,217	52,633	59,521	66,704
3.09	Education	12,155	11,255	10,987	13,270	16,835	20,401	24,223	27,105	30,591	34,397	38,547
3.10	Health and Social Work	7,234	7,704	8,860	11,666	15,722	19,134	22,719	25,422	28,749	32,171	35,984
3.11	Other Service Activities	3,312	3,005	3,573	4,603	5,969	7,023	8,339	9,331	10,648	11,915	13,327
4.	GDP at basic prices	333,626	368,106	431,152	576,000	830,244	1,098,413	1,301,570	1,497,893	1,690,458	1,911,711	2,158,951
	Net indirect Taxes	22,918	23,835	30,543	38,336	57,504	77,807	98,436	114,910	134,423	152,442	172,543
5.	GDP in purchasers' value	356,544	391,941	461,695	614,336	887,748	1,176,220	1,400,006	1,612,803	1,824,881	2,064,153	2,331,494
	o.w. Informal GDP at purchasers' value	90,000	101,887	119,434	163,016	242,297	320,046	377,935	427,640	485,021	549,919	635,270
6.	Non-Oil GDP	335,210	378,148	440,613	581,397	850,473	1,128,205	1,350,564	1,555,453	1,765,595	1,997,166	2,246,044

<sup>\*</sup> Provisional

<sup>\*\*</sup> Projection

**Appendix 1C: Growth Rates of Gross Domestic Product at Constant 2013 Prices (percent)** 

'Abb	maix 10. Growth Rates of Gross Bonnes		ace ac e	onscand		ccs (P						
S/N	ITEMS	2019	2020	2021*	2022*	2023*	2024*	2025**	2026**	2027**	2028**	2029**
1.	AGRICULTURE	4.7	7.3	8.5	4.2	5.9	2.8	4.8	6.0	5.2	4.9	4.9
1	Crops	5.3	8.6	8.9	3.8	6.7	3.2	5.1	6.3	5.2	4.8	4.9
	o.w. Cocoa	5.4	1.4	10.4	0.9	-0.3	-22.4	5.6	8.3	4.6	0.2	0.6
1	Livestock	5.4	5.4	5.5	5.5	6.5	3.5	4.6	5.0	5.1	5.1	4.9
1	Forestry and Logging	-1.7	-9.4	4.4	1.7	-6.2	-5.8	4.6	5.1	5.1	5.1	4.9
1	Fishing	1.7	14.1	14.2	8.8	4.1	2.5	0.3	5.1	5.1	5.1	4.9
2.	INDUSTRY	6.4	-2.5	-0.5	0.6	-1.7	7.1	3.8	6.2	5.0	5.3	6.1
2	Mining and Quarrying	12.6	-9.2	-12.2	8.9	1.7	9.4	3.0	7.2	4.1	4.8	7.4
	o.w. Oil & Gas	14.4	-4.6	-12.6	-8.5	-3.5	1.1	-10.5	11.1	-0.8	7.4	21.2
	o.w. Gold	1.2	-12.2	-31.2	32.3	6.7	19.1	2.9	8.3	-0.5	-1.9	5.2
	Manufacturing	6.3	1.9	8.1	-2.5	0.9	3.9	4.0	4.6	5.2	5.1	4.9
	Electricity	6.0	9.9	7.9	-3.5	-10.8	2.0	4.0	4.6	5.2	5.1	4.9
	Water and Sewerage	-4.4	2.2	26.0	-4.8	2.5	-0.9	4.0	4.6	5.2	5.1	4.5
2.1	Construction	-4.4	3.1	6.0	-6.8	-11.2	9.6	5.0	7.0	6.5	6.5	
	SERVICES	7.6	0.7	9.4	6.3	5.7	5.9	3.8	3.8	4.8	4.9	4.2
	Trade; Repair of Vehicles, Household Goods	3.7	-2.9	6.3	1.3	0.3	3.6	3.8	4.0	5.0	5.1	4.2
	Hotels and Restaurants	6.0	-37.0	4.7	0.0	4.0	4.8	3.9	4.0	5.0	5.1	4.2
	Transport and Storage	4.3	4.1	7.2	4.0	3.9	5.8	3.9	4.0	5.0	5.1	4.2
	Information and communication	46.5	21.5	31.7	21.2	19.5	15.8	3.9	4.0	5.0	5.1	4.5
3.05	Financial and Insurance Activities	1.6	9.3	2.4	9.8	5.4	7.8	3.9	4.0	5.0	5.1	4.2
	Real Estate	19.9	11.7	8.9	-3.9	4.1	1.5	3.9	4.0	5.0	5.1	4.2
3.07	Professional, Administrative & Support Servic	5.1	-6.2	10.8	-7.8	4.2	1.1	3.9	4.0	5.0	5.1	4.2
	Public Administration & Defence; Social Secu	3.7	10.0	25.5	6.1	4.5	2.7	3.3	3.0	3.5	5.1	4.2
	Education	9.4	7.8	-3.9	10.2	4.4	2.7	3.7	3.8	4.5	4.5	4.2
3.10	Health and Social Work	10.4	5.9	7.6	9.2	8.3	4.4	3.7	3.8	5.0	4.0	4.0
	Other Service Activities	2.6	-17.2	11.1	-1.3	2.0	-2.1	3.7	3.8	6.0	4.0	4.0
4.	GDP at basic prices	6.5	0.8	5.4	3.8	3.2	5.6	4.0	5.1	5.0	5.0	5.0
	Net indirect Taxes	6.1	-4.0	-2.3	4.4	2.7	7.5	3.7	3.8	6.0	4.5	4.2
5.	GDP in purchasers' value	6.5	0.5	5.1	3.8	3.1	5.7	4.0	5.0	5.0	5.0	5.0
	o.w. Informal GDP at purchasers' value	5.9	-0.8	4.5	4.3	5.6	4.0	4.0	4.9	5.0	5.0	6.0
6.	Non-Oil GDP	5.8	1.0	6.6	4.7	3.6	6.0	4.8	4.7	5.3	4.9	4.2

<sup>\*</sup> Provisional

<sup>\*\*</sup> Projection

**Appendix 2A: Summary of Central Government Operations** 

Appendix 2A: Summary of Central Go	2024	2024	2024
m Gri4 untess otherwise stated	Budget	Rev.	Prov
	Dauget	Budget	Outturn
I. REVENUES			
Total Revenue & Grants	176,414,155,254	177,219,817,919	186,593,303,483
(per cent of GDP)	16.8	17.4	15.9
Domestic Revenue	173,299,282,558	174,104,945,222	184,877,626,145
Tax Revenue Taxes on Income and Property	143,169,831,428 65,811,144,460	143,175,494,092 67,237,519,600	151,155,011,888 78,742,005,811
Personal	23,254,105,822	22,686,447,637	23,604,502,170
Company Taxes	28,587,584,536	30,003,888,865	33,919,446,366
Company Taxes on Oil	4,274,664,109	4,274,664,109	7,356,787,744
Other Direct Taxes	9,694,789,994	10,272,518,990	13,861,269,532
Taxes on Domestic Goods and Services	68,933,237,368	67,098,858,552	60,499,188,999
Excises	9,253,360,102	9,277,867,648	6,799,913,193
VAT	37,019,860,572	35,478,608,901	33,683,757,718
National Health Insurance Levy (NHIL)	7,932,327,340	7,631,552,097	7,160,292,923
GETFund Levy	7,932,327,334	7,631,993,585	7,160,618,236
Communication Service Tax	1,520,474,274	1,571,910,944	931,051,264
E-Transaction Levy Covid-19 Health Levy	2,101,956,527 3,172,931,219	2,134,293,182 3,372,632,194	2,024,143,128 2,739,412,537
·			
International Trade Taxes Import Duties	<b>18,498,924,096</b> 18,498,924,096	<b>18,913,010,119</b> 18,913,010,119	<b>19,917,470,582</b> 19,917,470,582
Tax Refunds	-10,073,474,497	-10,073,894,179	-8,003,653,504
Social Contributions	919,980,826	919,980,826	1,060,494,223
Non-Tax Revenue	22,565,158,546	23,365,158,546	27,733,642,353
Other Revenue	6,644,311,758	6,644,311,758	4,928,477,681
Grants	3,114,872,697	3,114,872,697	1,715,677,339
Project Grants	2,388,553,791	2,388,553,791	1,715,677,339
Programme Grants	726,318,905	726,318,905	0
II. EXPENDITURE	238,293,899,509	231,362,250,080	248,003,950,880
Total Expenditure	226,680,899,509	219,749,250,080	226,243,542,989
(percent of GDP)	21.6	21.5	19.2
Compensation of Employees	63,683,181,155	63,683,181,155	67,188,967,687
Wages & Salaries	57,005,407,565	57,005,407,565	60,351,585,061
(percent of GDP)	5.4	5.6	5.1
Social Contributions	6,677,773,591	6,677,773,591	6,837,382,625
Use of Goods and Services	11,065,396,663	12,081,580,297	11,509,023,088
Interest Payment	55,932,447,620	47,998,853,338	46,792,261,566
Domestic	36,893,000,000	41,532,561,026	40,058,363,257
External	19,039,447,620	6,466,292,312	6,733,898,308
Subsidies	426,132,222	308,093,253	208,895,550
Grants to Other Government Units	39,588,951,873	40,919,819,723	46,425,528,893
Social Benefits	870,000,000	870,000,000	736,835,000
Other Expenditure	26,395,018,327	25,378,834,693	23,993,349,837
o/w Energy Sector Payment Shortfalls	17,483,819,483	18,483,819,483	18,477,299,765
Capital Expenditure	28,719,771,649	28,508,887,621	29,388,681,369
Domestic Financed	18,238,747,005	18,027,862,977	14,732,560,984
Foreign Financed	10,481,024,644	10,481,024,644	14,656,120,386
Other Outstanding Expenditure Claims	o	o	49,237,228,625
o/w Unreleased Claims	0	О	49,237,228,625
o/w Goods and Services	0	0	17,020,821,660
o/w Domestic Financed CAPEX	О	0	31,753,063,639
o/w Others	0	0	463,343,326
Discrepancy	o	o	-3,759,770,114
Overall Balance (Commitment, discrepancy) (percent of GDP)	<b>-50,266,744,255</b> -4.8	<b>-42,529,432,161</b> -4.2	<b>-88,887,468,131</b> -7.6
Primary Balance (Commitment, discrepancy) (percent of GDP)	<b>5,665,703,365</b> 0.5	<b>5,469,421,176</b> 0.5	<b>-42,095,206,565</b> -3.6
Payables/Arrears Clearance (Net)	-11,613,000,000	-11,613,000,000	31,236,590,848
o/w Clearance of Arrears	-11,613,000,000	-11,613,000,000	-36,279,474,329
o/w Payables build-up	O	O	67,516,065,177
o/w Chanage in payables build-up reported in GIFN	0	0	18,278,836,553
o/w Unreleased Claims	0	0	49,237,228,625
Overall Balance (Cash)	0	0	-57,650,877,283
Overall balance (incl. Divestiture and Discrepancy)	-61,879,744,255	-54,142,432,161	-61,410,647,397

Appendix 2A: Summary of Central G			2024
In GH¢ unless otherwise stated	2024	2024	2024
	Budget	Rev.	Prov
		Budget	Outturn
Financing	61,879,744,255	54,142,432,161	61,410,647,397
Foreign (net)	463,506,594	15,222,190,238	21,817,117,395
Borrowing	21,222,081,834	21,222,081,834	29,994,229,577
Project Loans	8,092,470,853	8,092,470,853	12,940,443,047
Programme Loans	13,129,610,981	13,129,610,981	17,053,786,530
o/w IMF	8,939,309,604	8,939,309,604	13,198,156,530
o/w World Bank DPO	4,190,301,377	4,190,301,377	3,855,630,000
Sovereign (Eurobonds, Green Bonds, Term Loans, Ot	0	0	0
Amortisation (due)	-20,758,575,240	-5,999,891,596	-8,177,112,182
Domestic (net)	62,690,580,872	40,194,585,134	41,536,738,959
Banking	48,100,560,329	39,332,043,494	-6,657,368,225
Bank of Ghana1	0	0	-7,719,945,018
Comm. Banks	48,100,560,329	39,332,043,494	1,062,576,793
Non-banks	46,343,134,771	32,615,655,868	48,194,107,184
Other Domestic	-31,753,114,228	-31,753,114,228	0
o/w Buffer for Auction Shortfalls	-31,753,114,228	-31,753,114,228	0
Ghana Petroleum Funds	-1,033,251,251	-1,033,251,251	-1,805,640,707
Transfer to Ghana Petroleum Funds	-3,444,170,838	-3,444,170,838	-4,641,971,885
o/w Stabilisation Fund	-2,410,919,587	-2,410,919,587	-3,249,380,320
o/w Heritage Fund	-1,033,251,251	-1,033,251,251	-1,392,591,566
Net Transfer from Ghana Stabilisation Fund	2,410,919,587	2,410,919,587	2,836,331,178
Sinking Fund	-241,091,959	-241,091,959	-137,568,249
Contingency Fund	0	0	0
Memorandum items			
Domestic Revenue	173,299,282,558	174,104,945,222	184,877,626,145
(percent of GDP)	16.5	17.1	15.7
Domestic expenditure	160,267,427,246	161,269,372,098	168,554,931,152
(percent of GDP)	15.2	15.8	14.3
Domestic Primary Balance	13,031,855,312	12,835,573,124	16,322,694,992
(percent of GDP)	1.2	1.3	1.4
Primary Balance (Commitment, discrepancy)	5,665,703,365	5,469,421,176	-45,854,976,680
(percent of GDP)	0.5	0.5	-3.9
Primary Balance (Cash)	-5,947,296,635	-6,143,578,824	-14,618,385,831
(percent of GDP)	-0.6	-0.6	-1.2
Non-oil Primary Balance	15,536,522,848	11,340,240,660	-34,452,211,426
(percent of GDP)	1.5	1.1	-2.9
Overall Balance (Commitment, discrepancy)	-50,266,744,255	-42,529,432,161	-92,647,238,245
(percent of GDP)	-4.8	-4.2	-7.9
Overall Balance (Cash, discrepancy)	-61,879,744,255	-54,142,432,161	-61,410,647,397
(percent of GDP)	-5.9	-5.3	-5.2
Oil Revenue	14,978,236,509	14,978,236,509	19,833,825,594
(percent of GDP)	1.4	1.5	1.7
Non-Oil Revenue and Grants	161,435,918,745	162,241,581,410	166,759,477,889
(percent of GDP)	15.4	15.9	14.2
Benchmark Oil Revenue	11,480,569,460	11,480,569,460	15,473,239,617
(percent of GDP)	1.1	1.1	1.3
Annual Budget Funding Amount (ABFA)	8,036,398,622	7,526,368,294	10,831,267,732
(percent of GDP)	0.8	0.7	0.9
Nominal GDP	1,050,978,263,557	1,020,179,905,409	1,176,219,900,567
Non-Oil Nominal GDP	979,407,741,110	904,452,902,854	1,128,205,130,431

Appendix 2B: Economic Classification of Central Gov't Revenue - 2024

TAXES ON INCOME & PROPERTY Personal Personal 23,254,105,822 22,666,447,637 23,254,105,822 22,666,447,637 23,254,105,822 22,666,447,637 23,254,105,822 21,134,846,637 23,254,105,822 21,134,846,637 23,254,105,822 21,134,846,637 23,266,438,636 20,003,888,865 23,003,888,865 23,003,888,865 23,003,888,865 23,003,888,865 23,003,888,865 23,003,888,865 23,003,888,865 23,003,888,865 247,664,109 24,746,74,109 24,746,74,109 24,741,109 24,	742,005,811 604,502,170 147,410,755 457,091,410 919,446,366 356,787,744 861,269,53 568,026,882 814,876,359
TAXES ON INCOME & PROPERTY Personal Per	<b>742,005,81</b> 1 604,502,17 147,410,75 457,091,410 919,446,366 356,787,744 861,269,532 568,026,882 814,876,355
Personal	604,502,170 147,410,759 457,091,410 919,446,366 356,787,744 861,269,532 568,026,882 814,876,359
PAYE Self Employed 1,612,682,238 1,572,848,615 1,00mpanies 26,587,584,536 30,003,888,865 33,000,3888,865 33,000,3888,865 33,000,3888,865 33,000,3888,865 33,000,3888,865 33,000,3888,865 33,000,3888,865 33,000,3888,865 33,000,3888,865 33,000,3888,865 33,000,3888,865 33,000,3888,865 33,000,3888,865 33,000,3888,865 33,000,3888,865 33,000,3888,865 33,000,3888,865 33,000,3888,865 34,000,3888,865 34,000,3888,994 10,272,518,999 10,272,518,518,518,518 10,222,522,538,418 10,222,522,538 10,222,522,538 10,222,522,538 10,223,522,538 10,223,523,538 10,223,523,538 10,223,523,538 10,223,523,538 10,223,523,538 10,223,523,538 10,223,523,538 10,223,523,538 10,223,523,538 10,223,523,538 10,223,523,538 10,223,523,538 10,223,523,538 10,223,523,538 10,223,523,538 10,223,523,538 10,223,523,538 10,223,523,538 10,223,523,538 10,22	147,410,759 457,091,410 919,446,366 356,787,744 861,269,532 568,026,882 814,876,359
Self Employed	457,091,410 919,446,366 356,787,744 861,269,532 568,026,882 814,876,359
Companies Compan	919,446,366 356,787,742 861,269,532 568,026,882 814,876,359
Company Taxes on Oil	356,787,744 861,269,532 568,026,882 814,876,359
Other Direct Taxes	861,269,532 568,026,882 814,876,359
Other Direct Taxes O/W Agyalties from Oil O/W Mineral Royalties O/	568,026,882 814,876,359
O/W Mineral Royalties   3,063,893,046   3,095,265,481   5,	
Growth and Sustainability Levy   1,183,604,228   2,126,298,114   48,809,954   724,115,872   Airport Tax   1,369,224,962   1,349,519,538   1,	045
Finsec clean-up Levy Alay. 1,369,224,962 1,349,519,538 1, 1,369,224,962 1,349,519,538 1, 1,369,224,962 1,349,519,538 1, 1,369,224,962 1,349,519,538 1, 1,369,224,962 1,349,519,538 1, 1,369,224,962 1,349,519,538 1, 1,369,224,962 1,349,519,538 1, 1,369,224,962 1,349,519,538 1, 1,369,224,962 1,349,519,538 1, 1,369,224,962 1,349,519,538 1, 1,369,224,962 1,369,324 1,369	215,412,332
Airport Tax	821,442,721
Excises   9,253,360,102   9,277,867,648   6, Excise Duty   2,433,1016,305   2,474,833,512   1, Petroleum Tax   6,820,253,797   6,803,034,136   5, o/w Bnergy Fund levy   2,889,942,519   2,535,083,087   2, VAT   37,019,860,572   2,535,083,087   2, 289,942,519   2,535,083,087   2, 289,942,519   2,535,083,087   2, 289,942,519   2,535,083,087   2, 289,942,519   2,535,083,087   2, 289,942,519   2,535,083,087   2, 289,942,519   2,535,083,087   2, 289,942,519   2,535,083,087   2, 289,942,519   2,535,083,087   2, 289,942,519   2,535,083,087   2, 289,942,519   2,535,083,087   2, 289,942,519   2,535,083,087   2, 289,942,519   2,535,083,087   2, 289,942,519   2,535,083,087   2, 289,942,519   2,535,083,087   2, 289,942,949   16, 289,249,97   7, 289,237,340   7,631,552,097   7, 289,237,340   7,631,552,097   7, 289,237,334   2, 289,273,342	862,204,976 609,594,954
Excise Duty	499,188,999
Petroleum Tax	799,913,193
o/w Energy Fund levy o/w Road Fund levy o/w Road Fund levy 2,889,942,519 2,539,083,087 2, VAT 37,019,860,572 35,478,608,901 33, Domestic 24,127,127,161 External 12,892,733,412 12,827,902,457 16. National Health Insurance Levy (NHIL) 7,932,327,340 0,7631,552,097 7, Customs Collection 3,070,931,765 2,924,978,945 2, GETFund Levy 7,932,327,334 7,631,993,585 7, Customs Collection 3,072,227,715 2,924,678,305 2,924,978,945 2,000,000,000,000,000,000,000,000,000,0	292,224,968
O/W Road Fund levy VAT 37,019,860,572 35,478,608,901 33,019,860,572 35,478,608,901 33,019,860,572 35,478,608,901 33,019,860,572 35,478,608,901 32,019,273,3412 22,650,706,444 16. External 12,892,733,412 12,827,902,457 16. National Health Insurance Levy (NHIL) 7,932,327,340 7,631,552,097 7, Customs Collection 3,070,931,765 2,924,978,945 2,0 Domestic Collection 4,861,395,575 4,706,573,152 4,661,393,585 7, Customs Collection 3,072,227,715 2,926,678,300 2, Domestic Collection 4,860,099,619 4,705,315,286 4, Communication Service Tax 1,520,474,274 1,571,910,944 E-Transaction Levy 2,101,956,527 2,134,293,182 2, Covid-19 Health Levy 3,172,931,219 3,572,632,194 2, TAXES ON INTERNATIONAL TRADE 18,498,924,096 18,913,010,119 19, Import 18,498,924,096 18,913,010,119 19, Tax Refunds -10,073,474,497 -10,073,894,179 -8, SOCIAL CONTRIBUTIONS 919,980,826 919,980,826 1, NON-TAX REVENUE 22,565,158,546 23,365,158,546 27, Retention 10,257,28,672 11,025,728,672 12,26,672,728,81 10,252,728,672 11,055,728,672 12,26,672 13,26,272 14,26,772 15,26,272 15,26,272 17,26,712,854 17,716,715,854 17,	507,688,224
VAT   37,019,860,572   35,478,608,901   33,     Domestic   24,127,127,161   22,655,0706,444   16,     External   12,892,733,412   12,827,902,457   16,     National Health Insurance Levy (NHIL)   7,932,327,340   7,631,552,097   7,     Customs Collection   3,070,931,765   2,924,978,945   2,     Domestic Collection   4,861,395,575   4,706,573,152   4,     GETFund Levy   7,932,327,334   7,631,993,585   7,     Customs Collection   3,072,227,715   2,926,678,300   2,     Domestic Collection   4,860,099,619   4,705,315,286   4,     Communication Service Tax   1,520,474,274   1,571,910,944     E-Transaction Levy   2,101,956,527   2,134,293,182   2,     Covid-19 Health Levy   3,172,931,219   3,372,632,194   2,     TAXES ON INTERNATIONAL TRADE   18,498,924,096   18,913,010,119   19,     Import Duty   18,498,924,096   18,913,010,119   19,     Import Duty   18,498,924,096   18,913,010,119   19,     Import Duty   18,498,924,096   18,913,010,119   19,     Tax Refunds   -10,073,474,497   -10,073,894,179   -8,     SOCIAL CONTRIBUTIONS   919,980,826   919,980,826   1,     SOCIAL CONTRIBUTIONS   919,980,826   23,365,158,546   27,     Retention   12,339,429,874   12,339,429,874   15,     Lodgement   10,225,728,672   11,025,728,672   12,     Lodgement   10,225,728,672   11,025,728,672   12,     Lodgement   10,225,728,672   11,025,728,672   12,     Lodgement   10,225,728,672   11,025,728,672   12,     Lodgement   10,259,784,24   1,05,98,742	55,906,792
Domestic   24,127,127,161   22,650,706,444   16     External   12,892,733,412   12,827,902,457   16,	646,750,430 <b>683,757,71</b> 8
External National Health Insurance Levy (NHIL) National Mealth Insurance Levy (NHIL) National Electrification Scheme Levy (NHIL) Nat	745,334,111
National Health Insurance Levy (NHIL) Customs Collection 3,070,931,765 2,924,978,945 2, Domestic Collection 4,861,395,575 4,706,573,152 4, GETFund Levy 7,932,327,334 7,631,993,585 7, Customs Collection 3,072,227,715 2,926,678,300 2, Domestic Collection 4,860,099,619 4,705,315,286 4, Communication Service Tax 1,520,474,274 1,571,910,944 E-Transaction Levy 2,101,956,527 2,134,293,182 2, Covid-19 Health Levy 3,172,931,219 3,372,632,194 2,  TAXES ON INTERNATIONAL TRADE Inports Inport Duty 18,498,924,096 18,913,010,119 19, Import Duty 18,498,924,096 18,913,010,119 19, Import Duty 18,498,924,096 18,913,010,119 19, Tax Refunds -10,073,474,497 -10,073,894,179 -8,  SOCIAL CONTRIBUTIONS 919,980,826 919,980,826 919,980,826 1, NON-TAX REVENUE 22,565,158,546 23,365,158,546 27, Retention 12,339,429,874 12,339,429,874 12,339,429,874 15, Lodgement 10,225,728,672 11,025,728,672 12, Fees & Charges Dividend/Interest & Profits (Others) Dividend/Interest & Profits from Oil 7,716,771,8,54 7,716,771,8,54 7,716,771,8,54 Yield from Capping Policy 228,864,678  OTHER REVENUE 6,644,311,758 6,526,272,788 4, ENERGY Debt Recovery Levy 1,055,330,556 770,233,132 1, Delta Fund Pollution and Sanitation Levy 173,299,282,558 173,986,906,253 184,  DOMESTIC REVENUE 173,299,282,558 173,986,906,253 184,  DOMESTIC REVENUE 173,299,282,558 173,986,906,253 184,  DOMESTIC REVENUE 173,299,282,558 173,986,906,253 184,	938,423,608
Domestic Collection 4,861,395,575 4,706,573,152 4,66FF and Levy 7,932,327,334 7,631,993,585 7, Customs Collection 3,072,227,715 2,926,678,300 2, Domestic Collection 4,860,099,619 4,705,315,286 4, Communication Service Tax 1,520,474,274 1,571,910,944 E-Transaction Levy 2,101,956,527 2,134,293,182 2, Covid-19 Health Levy 3,172,931,219 3,372,632,194 2,  TAXES ON INTERNATIONAL TRADE 18,498,924,096 18,913,010,119 19, Imports 18,498,924,096 18,913,010,119 19, Import Duty 18,498,924,096 18,913,010,119 19, Tax Refunds -10,073,474,497 -10,073,894,179 -8,  SOCIAL CONTRIBUTIONS 919,980,826 919,980,826 1,  NON-TAX REVENUE 22,565,158,546 23,365,158,546 27, Retention 12,339,429,874 12,339,429,874 15, Lodgement 10,225,728,672 11,025,728,672 12, Fees & Charges 16,625,489,90 1,625,489,890 1,625,489,890 1,025,748,980 1,025,728,672 12, Dividend/Interest & Profits (Others) 644,059,508 1,444,059,508 1, Dividend/Interest & Profits from Oil 7,716,715,854 7,716,715,854 Surface Rentals from Oil/PHF Interest 10,598,742 10,	160,292,923
GETFund Levy Customs Collection 3,072,227,715 2,926,678,300 2 Domestic Collection 4,860,099,619 4,705,315,286 4, Communication Service Tax E-Transaction Levy 2,101,956,527 2,134,293,182 2, Covid-19 Health Levy 3,172,931,219 3,372,632,194 2,  TAXES ON INTERNATIONAL TRADE Imports Imports Import Duty 18,498,924,096 IB,913,010,119 Import Duty 18,498,924,096 IB,913,010,119 IP, Import Duty 18,498,924,096 IB,913,010,119 IP, Import Duty 18,498,924,096 IB,913,010,119 IP, IMDOPT DUTY IB,998,826 IB,913,010,119 IP,988,924,096 IB,913,010,19 IP,988,924,096 IB,913,010,19 IP,988,924,096 IB,913,010,19 IP,988,924,096 IB,913,010,19 IP,988,924,096 IB,913	528,250,052
Customs Collection 3,072,227,715 2,926,678,300 2, Domestic Collection 4,860,099,619 4,705,315,286 4, Communication Service Tax 1,520,474,274 1,571,910,944 E-Transaction Levy 2,101,956,527 2,134,293,182 2, Covid-19 Health Levy 3,3172,931,219 3,372,632,194 2, TAXES ON INTERNATIONAL TRADE 18,498,924,096 18,913,010,119 19, Imports 18,498,924,096 18,913,010,119 19, Import Duty 18,498,924,096 18,913,010,119 19, Import Duty 18,498,924,096 18,913,010,119 19, Import Duty 19, Import	632,042,871
Domestic Collection	160,618,236
Communication Service Tax E-Transaction Levy Covid-19 Health Levy 3,172,931,219 3,372,632,194 2,  TAXES ON INTERNATIONAL TRADE Imports Imports Import Duty 18,498,924,096 18,913,010,119 19, Import Duty 18,498,924,096 18,913,010,119 19, Tax Refunds -10,073,474,497 -10,073,894,179 -8,  SOCIAL CONTRIBUTIONS 919,980,826 919,980,826 1,  NON-TAX REVENUE 22,565,158,546 23,365,158,546 27, Retention 10,225,728,672 11,025,728,672 12, Fees & Charges Dividend/Interest & Profits (Others) Dividend/Interest & Profits from Oil 7,716,715,854 Yield from Capping Policy 228,864,678  OTHER REVENUE 6,644,311,758 6,526,272,788 4, ESLA Proceeds Energy Debt Recovery Levy Public Lighting Levy National Electrification Scheme Levy Price Stabilisation & Recovery Levy Pick Stabilisation & Recovery Levy Pic	528,575,365 632,042,871
E-Transaction Levy Covid-19 Health Levy 3,172,931,219 3,372,632,194 2,  TAXES ON INTERNATIONAL TRADE Imports Imports Import Duty 18,498,924,096 18,913,010,119 19, Import Duty 18,498,924,096 18,913,010,119 19, Tax Refunds -10,073,474,497 -10,073,894,179 -8,  SOCIAL CONTRIBUTIONS 919,980,826 919,980,826 1,  NON-TAX REVENUE 22,565,158,546 23,365,158,546 27, Retention 12,339,429,874 12,339,429,874 15, Lodgement 10,225,728,672 11,025,728,672 12, Fees & Charges Dividend/Interest & Profits (Others) Dividend/Interest & Profits from Oil 7,716,715,854 Surface Rentals from Oil/PHF Interest Yield from Capping Policy 228,864,678  COTHER REVENUE 6,644,311,758 6,526,272,788 4, ESILA Proceeds 16,644,311,758 6,526,272,788 4, ESILA Proceeds 16,644,311,758 6,526,272,788 4, ESILA Proceeds 16,644,311,758 6,526,272,788 4, ESILA Proceeds 17,92,288,53,791 18,4872,697 18,14872,697 19,0000,331 10,0000,3	931,051,264
TAXES ON INTERNATIONAL TRADE Imports 18,498,924,096 18,913,010,119 19, Import Duty 18,498,924,096 18,913,010,119 19, Import Duty 18,498,924,096 18,913,010,119 19, 18,498,924,096 18,913,010,119 19, 18,498,924,096 18,913,010,119 19, 18,498,924,096 18,913,010,119 19, 18,498,924,096 18,913,010,119 19, 19, 18,498,924,096 18,913,010,119 19, 18,498,924,096 18,913,010,119 19, 18,498,924,096 18,913,010,119 19, 18,498,924,096 18,913,010,119 19, 18,498,924,096 18,913,010,119 19, 18,498,924,096 18,913,010,119 19, 18,498,924,096 18,913,010,119 19, 18,498,924,096 18,913,010,119 19, 18,498,924,096 18,913,010,119 19, 18,498,924,096 18,913,010,119 19, 18,498,924,096 18,913,010,119 19, 18,498,924,096 18,913,010,119 19, 18,498,924,096 18,913,010,119 19, 18,498,924,096 18,913,010,119 19, 18,498,924,096 18,913,010,119 19, 18,498,924,096 18,913,010,119 19, 18,498,924,096 18,913,010,119 19, 19,18,498,924,096 18,913,010,119 19, 19,498,924,096 18,913,010,119 19,913,010,119 19,18,498,924,096 18,913,010,119 19,18,498,924,096 18,913,010,119 19,18,498,924,096 18,913,010,119 19,18,498,924,096 18,913,010,119 19,18,498,924,096 18,913,010,119 19,191,010,119 19,191,010,119 19,191,010,119 19,191,010,119 19,191,010,119 19,191,010,119,119,119,119,119,119,119,1	024,143,128
Imports   18,498,924,096   18,913,010,119   19,	739,412,537
Import Duty	917,470,582
SOCIAL CONTRIBUTIONS  919,980,826  919,980,826  1,000, TAX REVENUE  22,565,158,546  23,365,158,546  27, Retention  10,225,728,672  11,025,728,672  12,239,429,874  12,339,429,874  12,339,429,874  15, Lodgement  10,225,728,672  11,025,728,672  12,2 Fees & Charges  1,625,489,890  1,625,489,800  1,625,489,800  1,625,489,800  1,625,489,800  1,625,489,800  1,625,489,800  1,625,489,800	<b>917,470,582</b> 917,470,582
NON-TAX REVENUE  Retention  12,339,429,874  12,339,429,874  12,339,429,874  15, Lodgement  10,225,728,672  11,025,728,672  12, Fees & Charges Dividend/Interest & Profits (Others) Dividend/Interest & Profits from Oil Phi Interest Surface Rentals from Oil/PHF Interest Yield from Capping Policy  CTHER REVENUE  6,644,311,758 6,526,272,788 4, ESLA Proceeds Energy Debt Recovery Levy Public Lighting Levy National Electrification Scheme Levy Price Stabilisation & Recovery Levy Price Stabilisation & Recovery Levy Pollution and Sanitation Levy  CRANTS Project Grants  22,565,158,546 23,365,158,546 21,2339,429,874 12,339,429,874 11,025,728,672 11,025,728,672 11,025,728,672 11,025,728,672 11,025,728,672 11,025,728,672 11,025,728,672 11,025,728,672 11,025,728,672 11,025,728,672 11,025,728,672 11,025,728,672 11,025,728,672 11,025,728,672 11,025,728,672 11,025,728,672 11,025,728,672 11,025,728,672 12,025,728,	003,653,504
Retention       12,339,429,874       12,339,429,874       15,339,429,874       15,2339,429,874       15,2339,429,874       15,2339,429,874       15,252,889,890       11,025,728,672       12,25,728,672       11,025,728,672       12,25,489,890       1,625,489,890       1,844,859       1,625,489,840       2,886,4678       2,886,563,753       1,625,489,840       2,886,563,753       1,625,489,840       2,886,563,753       1,625,489,840       2,886,563,753       1,625,489,840       2,886,4678       2,886,563,759 <td>060,494,223</td>	060,494,223
Retention       12,339,429,874       12,339,429,874       15,339,429,874       15,2339,429,874       15,2339,429,874       15,2339,429,874       15,252,889,890       11,025,728,672       12,25,728,672       11,025,728,672       12,25,489,890       1,625,489,890       1,844,859       1,625,489,840       2,886,4678       2,886,563,753       1,625,489,840       2,886,563,753       1,625,489,840       2,886,563,753       1,625,489,840       2,886,563,753       1,625,489,840       2,886,4678       2,886,563,759 <td>733,642,353</td>	733,642,353
Lodgement Fees & Charges Dividend/Interest & Profits (Others) Dividend/Interest & Profits (Others) Dividend/Interest & Profits from Oil Dividend/Interest & Profits from Oil Dividend/Interest & Profits from Oil T,716,715,854 Surface Rentals from Oil/PHF Interest Yield from Capping Policy  OTHER REVENUE SLA Proceeds Energy Debt Recovery Levy Public Lighting Levy National Electrification Scheme Levy Price Stabilisation & Recovery Levy Delta Fund Pollution and Sanitation Levy  DOMESTIC REVENUE  10,225,728,672 11,025,728,672 12,788,672 12,288,672 12,288,672 12,288,672 12,288,672 12,288,672 12,288,672 12,288,672 12,288,672 12,288,672 12,288,672 12,288,672 12,288,672 12,288,672 12,288,672 12,288,672 11,025,728,672 12,288,672 12,288,672 11,025,728,672 12,288,672 12,288,672 11,025,728,672 12,288,672 1	342,029,731
Dividend/Interest & Profits (Others) 644,059,508 1,444,059,508 1, Dividend/Interest & Profits from Oil 7,716,715,854 7,716,715,854 9, Surface Rentals from Oil/PHF Interest 10,598,742 10,598,742 Yield from Capping Policy 228,864,678 228,864,678  OTHER REVENUE 6,644,311,758 6,526,272,788 4, ESLA Proceeds 6,644,311,758 6,526,272,788 4, ESLA Proceeds 6,644,311,758 6,526,272,788 4, Energy Debt Recovery Levy 3,874,373,609 3,632,365,353 1, Public Lighting Levy 28,8104,097 488,444,859 National Electrification Scheme Levy 159,522,804 328,248,752 Price Stabilisation & Recovery Levy 1,065,330,556 770,233,132 1, Delta Fund 858,711,327 858,711,327 1, Pollution and Sanitation Levy 448,269,365 566,308,334 DOMESTIC REVENUE 173,299,282,558 173,986,906,253 184, Project Grants 3,114,872,697 3,114,872,697 1, 2,388,553,791 1,	391,612,622
Dividend/Interest & Profits from Oil 7,716,715,854 7,716,715,854 9, Surface Rentals from Oil/PHF Interest 10,598,742 10,598,742 10,598,742 10,598,742 228,864,678 4, 6,526,272,788 4, 7,716,772,78,78,78,78,78,78,78,78,78,78,78,78,78,	301,220,222
Surface Rentals from Oil/PHF Interest Yield from Capping Policy       10,598,742 228,864,678       10,598,742 228,864,678         OTHER REVENUE       6,644,311,758 6,526,272,788 4,652,672,788 6,526,272,788 6,526,	156,292,766
Yield from Capping Policy       228,864,678       228,864,678         OTHER REVENUE       6,644,311,758       6,526,272,788       4,         ESLA Proceeds       6,644,311,758       6,526,272,788       4,         Energy Debt Recovery Levy       3,874,373,609       3,632,365,353       1,         Public Lighting Levy       238,104,097       488,444,859       4,         National Electrification Scheme Levy       159,522,804       328,248,752       2,284,752       2,284,752       2,288,711,327       1,         Polta Fund       858,711,327       858,711,327       1,       2,588,711,327       1,         Pollution and Sanitation Levy       448,269,365       566,308,334       566,308,334         DOMESTIC REVENUE       173,299,282,558       173,986,906,253       184,         GRANTS       3,114,872,697       3,114,872,697       1,         Project Grants       2,388,553,791       2,388,553,791       1,	483,040,592
ESLA Proceeds 6,644,311,758 6,526,272,788 4, Energy Debt Recovery Levy 3,874,373,609 3,632,365,353 1, Public Lighting Levy 238,104,097 488,444,859 National Electrification Scheme Levy 159,522,804 328,248,752 Price Stabilisation & Recovery Levy 1,065,330,556 770,233,132 1, Delta Fund 858,711,327 858,711,327 1, Pollution and Sanitation Levy 448,269,365 566,308,334 DOMESTIC REVENUE 173,299,282,558 173,986,906,253 184, Project Grants 2,388,553,791 2,388,553,791 1,	179,120,899 271,938,144
ESLA Proceeds 6,644,311,758 6,526,272,788 4, Energy Debt Recovery Levy 3,874,373,609 3,632,365,353 1, Public Lighting Levy 238,104,097 488,444,859 National Electrification Scheme Levy 159,522,804 328,248,752 Price Stabilisation & Recovery Levy 1,065,330,556 770,233,132 1, Delta Fund 858,711,327 858,711,327 1, Pollution and Sanitation Levy 448,269,365 566,308,334 DOMESTIC REVENUE 173,299,282,558 173,986,906,253 184, Project Grants 2,388,553,791 2,388,553,791 1,	928,477,681
Public Lighting Levy     238,104,097     488,444,859       National Electrification Scheme Levy     159,522,804     328,248,752       Price Stabilisation & Recovery Levy     1,065,330,556     770,233,132     1,       Delta Fund     858,711,327     858,711,327     1,       Pollution and Sanitation Levy     448,269,365     566,308,334       DOMESTIC REVENUE     173,299,282,558     173,986,906,253     184,       GRANTS     3,114,872,697     3,114,872,697     1,       Project Grants     2,388,553,791     2,388,553,791     1,	928,477,681
National Electrification Scheme Levy     159,522,804     328,248,752       Price Stabilisation & Recovery Levy     1,065,330,556     770,233,132     1,       Delta Fund     858,711,327     858,711,327     1,       Pollution and Sanitation Levy     448,269,365     566,308,334       DOMESTIC REVENUE     173,299,282,558     173,986,906,253     184,       GRANTS     3,114,872,697     3,114,872,697     1,       Project Grants     2,388,553,791     2,388,553,791     1,	357,579,271
Price Stabilisation & Recovery Levy     1,065,330,556     770,233,132     1,       Delta Fund     858,711,327     858,711,327     1,       Pollution and Sanitation Levy     448,269,365     566,308,334       DOMESTIC REVENUE     173,299,282,558     173,986,906,253     184,       GRANTS     3,114,872,697     3,114,872,697     1,       Project Grants     2,388,553,791     2,388,553,791     1,	103,006,412
Delta Fund     858,711,327     858,711,327     1,       Pollution and Sanitation Levy     448,269,365     566,308,334       DOMESTIC REVENUE     173,299,282,558     173,986,906,253     184,       GRANTS     3,114,872,697     3,114,872,697     1,       Project Grants     2,388,553,791     2,388,553,791     1,	68,670,941
Pollution and Sanitation Levy       448,269,365       566,308,334         DOMESTIC REVENUE       173,299,282,558       173,986,906,253       184,         GRANTS       3,114,872,697       3,114,872,697       1,         Project Grants       2,388,553,791       2,388,553,791       1,	683,999,780 163,805,279
DOMESTIC REVENUE     173,299,282,558     173,986,906,253     184,       GRANTS     3,114,872,697     3,114,872,697     1,       Project Grants     2,388,553,791     2,388,553,791     1,	551,415,997
GRANTS       3,114,872,697       3,114,872,697       1,         Project Grants       2,388,553,791       2,388,553,791       1,	
Project Grants 2,388,553,791 2,388,553,791 1,	877,626,145
	<b>715,677,33</b> 9 715,677,339
Programme Grants 726,318,905 726,318,905	(15,677,555
TOTAL REVENUE & GRANTS 176,414,155,254 177,101,778,949 186,	593,303,483
Memorandum items	
Taxes on Income and Property (% of GDP) 6.3 6.6	6.7
Non-oil Taxes on Income and Property (% of non-oi 5.6 5.9	6.1
Taxes on Goods and Services (% of GDP)6.66.6Taxes on International Trade (% of GDP)1.81.9	5.1 1.7
Tax Revenue (Net of Tax Refunds, % of GDP) 13.6 14.0	12.9
Non-Oil Tax Revenue (Net of Tax Refunds, % of non 13.9 15.0	12.5
Non-Oil Tax Revenue (Gross, % of GDP) 13.9 14.3	12.7
Non-Tax Revenue (% of GDP) 2.1 2.3	2.4
Domestic Revenue (% of GDP) 16.5 17.1	15.7
Non-Oil Domestic Revenue 15.1 15.6	14.0
Grants (% of GDP) 0.3 0.3  Total Oil Persister 14.979.236.509 14.979.236.509 19.	0.1
	833,825,594 987,001,289
	983,347,785
	570,341,708
	445,702,970
	473,239,617
Non-Oil Public Revenue <sup>1</sup> 150,756,753,465 151,562,416,130 159,	054,828,647
Nominal GDP 1,050,978,263,557 1,020,179,905,409 1,176,	219,900,567

Appendix 2C: Economic Classification of Central Gov't Expenditure – 2024

In GH¢ unless otherwise stated	2024 Budget	2024 Rev.	2024 Prov
II EXPENDITURE		Budget	Outturr
Compensation of Employees	63,683,181,155	63,683,181,155	67,188,967,687
Wages & Salaries Social Contributions	57,005,407,565 6,677,773,591	57,005,407,565	60,351,585,06° 6,837,382,625
Pensions	2,563,967,644	6,677,773,591 2,563,967,644	2,318,782,534
Gratuities	384,595,147	384,595,147	851,960,49
Social Security	3,729,210,800	3,729,210,800	3,666,639,594
Use of Goods and Services	11,065,396,663	12,081,580,297	11,509,023,088
o/w Non-ABFA	8,654,477,077	9,670,660,711	9,101,431,613
o/w ABFA	2,410,919,587	2,410,919,587	2,407,591,475
Interest Permant	EE 032 447 630	47 000 053 330	46 702 261 56
Interest Payment Domestic	<b>55,932,447,620</b> 36,893,000,000	<b>47,998,853,338</b> 41,532,561,026	<b>46,792,261,56</b> 40,058,363,25
External (Due)	19,039,447,620	6,466,292,312	6,733,898,30
Codestation	426 422 222	300 003 353	200 005 55
Subsidies Subsidies on Petroleum products	<b>426,132,222</b> 426,132,222	<b>308,093,253</b> 308,093,253	<b>208,895,55</b> 0 208,895,550
Consider to Other Consequence Unite	20 500 051 072	40 727 050 527	46 425 520 00
Grants to Other Government Units	39,588,951,873	40,727,059,527	46,425,528,893
National Health Fund (NHF)	6,523,029,740 3,273,770,485	6,523,029,740	5,931,844,84
Ghana Education Trust Fund (GETF)	-, -, -,	4,299,905,766	4,667,099,15
Road Fund	1,192,715,344	1,059,344,691	1,174,637,63 25,550,83
Energy Fund	26,789,328	22,480,913	
Dist. Ass. Common Fund o/w ABFA	5,758,254,325	5,756,009,298	5,864,055,70
Ghana Infrastructure Fund (ABFA Capex)	401,819,931	401,819,931	289,702,54
· · ·	1,125,095,807 12,339,429,874	1,406,369,759	1,163,930,46
Retention of Internally-Generated Funds (IGFs)		12,339,429,874	15,342,029,73
Transfer to the National Oil Company from Oil Revenu	1,443,530,842	1,461,583,267	4,064,276,26
Other Earmarked Funds	7,906,336,129	8,051,666,415	8,192,104,25
Youth Employment Agency	680,606,080	708,498,387	594,874,97
Student's Loan Trust Fund	6,275,187	6,568,603	6,811,07
Ghana EXIM Bank Ltd	508,155,718	615,494,635	576,255,26
Ghana Airport Company Ltd. Mineral Development Fund	1,369,224,962 252,901,379	1,349,519,538 258,769,617	1,609,594,95 270,721,46
Mineral Income Investment Fund	1,011,605,518	1,035,078,469	1,082,885,84
GRA Retention	4,077,567,285	4,077,737,165	4,050,960,66
Social Benefits	870,000,000	870,000,000	736,835,00
Lifeline Consumers of Electricity	150,000,000	150,000,000	16,835,00
Transfers for Social Protection (LEAP, GSFP, CG, Other	720,000,000	720,000,000	720,000,00
Other Expenditure	26,395,018,327	25,378,834,693	23,993,349,83
ESLA Transfers	4,911,198,844	3,395,015,210	3,416,050,07
Energy Sector Payment Shortfalls	17,483,819,483	18,483,819,483	18,477,299,76
Finsec & Others	4,000,000,000	3,500,000,000	2,100,000,00
Capital Expenditure	28,719,771,649	28,508,887,621	29,388,681,36
Domestic Financed	18,238,747,005	18,027,862,977	14,732,560,98
o/w MDAs Normal CAPEX	14,140,183,707	14,210,573,631	10,673,036,21
o/w MDAs ABFA CAPEX	4,098,563,297	3,817,289,345	4,059,524,77
o/w ABFA-GIIF	1,669,136,715	1,669,136,715	4,039,324,77
Foreign Financed	10,481,024,644	10,481,024,644	14,656,120,38
OTAL EXPENDITURE & NET LENDING	226,680,899,509	219,749,250,080	226,243,542,98
APPROPRIATION	259,052,474,750	237,362,141,676	250,335,850,70
Total Expenditure (Cash)	226,680,899,509	219,749,250,080	226,243,542,98
Clearance of Arrears	11,613,000,000	11,613,000,000	15,777,030,00
Amortisation	20,758,575,240	5,999,891,596	8,315,277,71
1emorandum items:			
Compensation of Employees	6.1	6.2	5
Vage and Salaries	5.4	5.6	5.
Vage and Salaries (% of Tax Revenue)	51.8	51.8	521.
oods and Services	1.1	1.2	1
nterest Payments	5.3	4.7	4
ubsidies	0.0	0.0	0
ecurrent Expenditure	16.9	16.6	14
apital Expenditure	2.7	2.8	2
otal Capital Expenditure (including those under Grants t	4.6	5.6	3
otal Expenditure	21.6	21.5	19
rimary Expenditure	170,748,451,889.7	171,750,396,742.5	179,451,281,423
otal Capital Exp (incl those under Grants to other C	38,954,465,091	39,695,457,845	42,935,880,74
BFA CAPEX	5,625,479,035	5,625,479,035	7,581,887,41
Annual Budget Funding Amount (ABFA)	8,036,398,622	8,036,398,622	10,831,267,73
		11,480,569,460	15,473,239,61
Benchmark Oil Revenue	11,480,569,460		
Benchmark Oil Revenue Nominal GDP	1,050,978,263,557	1,020,179,905,409	1,176,219,900,56

Appendix 3A: Summary of Central Government Operations - 2025

Appendix 3A: Summary of Central	Government	Operations	<b>– 2025</b>	
	2025	2026	2027	2028
In GH¢ unless otherwise stated	Budget	Indicative	Indicative	Indicative
- DEVENUES				
I. REVENUES Total Revenue & Grants	224 022 627 140	271,695,158,846	307,841,782,945	349,432,685,194
(per cent of GDP)	<b>224,933,627,149</b> 16.1	16.8	16.9	16.9
Domestic Revenue	222,258,995,650	268,629,205,017	304,430,876,261	346,021,778,510
Tax Revenue	189,964,641,375	229,931,674,484	262,107,600,056	300,536,752,681
Taxes on Income and Property	97,761,915,183	120,627,375,243	138,076,083,294	156,278,570,175
Personal	29,051,108,792	35,393,722,659	41,087,857,543	46,476,828,940
Company Taxes	45,870,846,143	54,442,567,465	61,797,762,116	69,902,988,145
Company Taxes on Oil	5,220,300,253	7,747,586,999	9,272,907,219	10,890,772,404
Other Direct Taxes	17,619,659,994	23,043,498,120	25,917,556,415	29,007,980,686
Taxes on Domestic Goods and Services	73,757,074,100	87,327,701,545	99,125,680,097	116,255,039,668
Excises	8,140,112,488	11,149,106,236	12,655,351,264	15,347,269,032
VAT	42,984,850,036	52,731,549,415	59,855,585,408	67,706,080,835
National Health Insurance Levy (NHIL)	8,571,519,693	9,871,877,297	11,205,568,606	13,707,336,833
GETFund Levy	8,571,909,122	9,872,325,805	11,206,077,708	13,707,912,707
Communication Service Tax	1,114,552,761	3,702,842,791	4,203,097,110	5,786,440,262
E-Transaction Levy	517,700,000	0	0	0
Covid-19 Health Levy	3,856,430,000	0	0	0
International Trade Taxes	26,013,027,194	31,088,341,892	35,288,379,044	39,916,706,649
Import Duties	26,013,027,194	31,088,341,892	35,288,379,044	39,916,706,649
Tax Refunds	-7,567,375,101	-9,111,744,196	-10,382,542,379	-11,913,563,812
Social Contributions	1,193,452,595	1,396,339,536	1,591,827,071	1,798,764,590
Non-Tax Revenue	24,401,218,495	30,106,551,186	32,931,041,608	34,856,937,255
Other Revenue	6,699,683,185	7,194,639,811	7,800,407,527	8,829,323,984
Grants	2,674,631,499	3,065,953,829	3,410,906,684	3,410,906,684
Project Grants Programme Grants	2,674,631,499 0	3,065,953,829 0	3,410,906,684 0	3,410,906,684 0
II. EXPENDITURE	281,844,921,039	302,139,595,277	333,119,289,516	363,970,559,784
Total Expenditure	268,777,333,552	282,072,007,790	315,805,989,799	346,902,969,297
(percent of GDP)	19.2	17.5	17.3	16.8
Compensation of Employees	76,640,115,760	89,668,935,439	102,222,586,400	115,511,522,632
Wages & Salaries	68,197,291,119	79,790,830,609	90,961,546,895	102,786,547,991
(percent of GDP)	4.9	4.9	5.0	5.0
Social Contributions	8,442,824,641	9,878,104,829	11,261,039,506	12,724,974,641
Social Contributions	0,442,024,041	3,070,104,023	11,201,033,300	12,124,514,041
Use of Goods and Services	6,971,071,606	8,791,071,606	11,791,071,606	13,734,357,335
Interest Payment	64,163,490,789	34,951,547,098	35,251,903,057	29,147,188,695
Domestic	56,247,463,165	26,506,814,467	24,168,208,339	18,181,055,231
External	7,916,027,624	8,444,732,631	11,083,694,719	10,966,133,463
Culpaidina	242.020.224	250 224 454	275 422 572	202 272 072
Subsidies	342,028,321	358,331,454	375,433,572	393,372,078
Grants to Other Government Units	54,467,468,562	66,766,160,291	74,993,947,406	86,275,661,637
Social Benefits	3,236,991,550	4,055,690,705	4,376,145,961	4,722,237,638
Other Expenditure	30,044,568,789	35,020,034,034	36,264,684,073	37,085,228,541
o/w Finsec & Others	450,000,000	0	0	0
Constal Francis districts	22.004.500.47.4	42 460 227 462	FO F20 247 722	60.022.400.741
Capital Expenditure	32,991,598,174	42,460,237,163	50,530,217,723	60,033,400,741
Domestic Financed	21,256,120,940	34,114,283,334	41,539,311,038	50,712,494,057
Foreign Financed	11,655,477,234	8,345,953,829	8,990,906,684	9,320,906,684
Discrepancy	0	0	0	0
Overall Balance (Commitment, discrepancy) (percent of GDP)	<b>-43,843,706,403</b> -3.1	<b>-10,376,848,945</b> -0.6	<b>-7,964,206,854</b> -0.4	<b>2,529,715,896</b> 0.1
(percent of GET)	5	0.0	0	<b>5</b>
Primary Balance (Commitment, discrepancy)	20,319,784,386	24,574,698,154	27,287,696,204	31,676,904,591
(percent of GDP)	1.5	1.5	1.5	1.5
Payables/Arrears Clearance (Net)	-13,067,587,487	-20,067,587,487	-17,313,299,717	-17,067,590,487
o/w Clearance of Arrears	-13,067,587,487	-20,067,587,487	-17,313,299,717	-17,067,590,487
o/w Payables build-up	0	0	0	0
Overall Balance (Cash)	FC 044 202 202	20 444 426 421	25 277 506 571	1452707:505
Overall Balance (Cash)	-56,911,293,890	-30,444,436,431	-25,277,506,571	-14,537,874,590
Overall balance (incl. Divestiture and Discrepancy)	-56,911,293,890	-30,444,436,431	-25,277,506,571	-14,537,874,590

**Appendix 3A: Summary of Central Government Operations – 2025** 

Appendix 3A: Summary of Central G	2025	Operations — 2026	2025	2028	
In GH¢ unless otherwise stated	Budget	Indicative	Indicative	Indicative	
	Juaget		a.cative	marcative	
Financing	56,911,293,890	30,444,436,431	25,277,506,571	14,537,874,590	
Foreign (net)	21,408,584,102	-11,389,788,886	-31,208,748,872	-30,516,260,644	
Borrowing	30,534,875,498	11,616,000,000	5,580,000,000	5,910,000,000	
Project Loans	8,980,845,735	5,280,000,000	5,580,000,000	5,910,000,000	
Programme Loans	21,554,029,763	6,336,000,000	0	0	
o/w IMF	11,756,743,507	6,336,000,000	0	0	
o/w World Bank DPO	9,797,286,256	0	Ü	Ŭ	
Sovereign (Eurobonds, Green Bonds, Term Loans, Ot	0	0	0	0	
Amortisation (due)	-9,126,291,396	-23,005,788,886	-36,788,748,872	-36,426,260,644	
Domestic (net)	36,986,588,280	43,749,596,732	58,637,661,315	47,370,463,588	
Banking	18,669,042,036	31,320,550,468	47,174,997,267	31,130,655,453	
Bank of Ghana1	0	0	0	0	
Comm. Banks	18,669,042,036	31,320,550,468	47,174,997,267	31,130,655,453	
Non-banks	18,317,546,244	12,429,046,264	11,462,664,048	16,239,808,135	
Ghana Petroleum Funds	-1,203,144,723	-1,553,003,849	-1,744,383,139	-1,878,104,071	
Transfer to Ghana Petroleum Funds	-4,010,482,411	-5,176,679,498	-5,814,610,463	-6,260,346,903	
o/w Stabilisation Fund	-2,807,337,688	-3,623,675,649	-4,070,227,324	-4,382,242,832	
o/w Heritage Fund	-1,203,144,723	-1,553,003,849	-1,744,383,139	-1,878,104,071	
Net Transfer from Ghana Stabilisation Fund	2,807,337,688	3,623,675,649	4,070,227,324	4,382,242,832	
Sinking Fund	-280,733,769	-362,367,565	-407,022,732	-438,224,283	
Contingency Fund	0	0	0	0	
Memorandum items					
Domestic Revenue	222,258,995,650	268,629,205,017	304,430,876,261	346,021,778,510	
(percent of GDP)	15.9	16.7	16.7	16.8	
Domestic expenditure	192,958,365,529	238,774,506,863	271,563,180,058	308,434,873,918	
(percent of GDP)	13.8	14.8	14.9	14.9	
Domestic Primary Balance	29,300,630,121	29,854,698,154	32,867,696,204	37,586,904,591	
(percent of GDP)	2.1	1.9	1.8	1.8	
Primary Balance (Commitment, discrepancy)	20,319,784,386	24,574,698,154	27,287,696,204	31,676,904,591	
(percent of GDP)	1.5	1.5	1.5	1.5	
Primary Balance (Cash)	7,252,196,900	4,507,110,667	9,974,396,486	14,609,314,104	
(percent of GDP)	0.5	0.3	0.5	0.7	
Non-oil Primary Balance	7,702,196,900	4,507,110,667	9,974,396,486	14,609,314,104	
(percent of GDP)	0.6	0.3	0.5	0.7	
Overall Balance (Commitment, discrepancy)	-43,843,706,403	-10,376,848,945	-7,964,206,854	2,529,715,896	
(percent of GDP)	-3.1	-0.6	-0.4	0.1	
Overall Balance (Cash, discrepancy)	-56,911,293,890	-30,444,436,431	-25,277,506,571	-14,537,874,590	
(percent of GDP)	-4.1	-1.9	-1.4	-0.7	
Oil Revenue	16,514,285,919	20,409,546,252	22,493,093,620	24,358,421,486	
(percent of GDP)	1.2	1.3	1.2	1.2	
Non-Oil Revenue and Grants	208,419,341,230	251,285,612,593	285,348,689,325	325,074,263,708	
(percent of GDP)	14.9	15.6	15.6	15.7	
Benchmark Oil Revenue	13,368,274,704	17,255,598,327	19,382,034,878	20,867,823,011	
(percent of GDP)	1.0	1.1	1.1	1.0	
Annual Budget Funding Amount (ABFA)	9,357,792,293	12,078,918,829	13,567,424,415	14,607,476,108	
(percent of GDP)	0.7	0.7	0.7	0.7	
Nominal GDP	1,400,006,085,635	0.7 <b>1,612,803,217,641</b> <b>1,555,453,489,592</b>	1,824,880,982,424	2,064,152,784,559	

Appendix 3B: Economic Classification of Central Gov't Revenue - 2025

TAXES ON INCOME & PROPERTY Personal Personal PATE Personal PATE Personal PATE Personal PATE PATE PATE PATE PATE PATE PATE PATE	00,536,752,681 56,278,570,175 46,476,828,940 41,681,404,142 4,795,424,798 69,902,988,145 10,890,772,404 29,007,980,686 14,141,461,764 3,720,448,800 9,232,402,964 10,490,900,746 1,526,288,483 2,849,329,694 16,255,039,668 15,347,269,032 4,354,993,744
Personal	46,476,828,940 41,681,404,142 4,795,424,798 69,902,988,145 10,890,772,404 29,007,980,686 14,141,461,764 3,720,448,800 9,232,402,964 10,490,900,746 1,526,288,483 2,849,329,99 16,255,039,668 15,347,269,032 4,354,993,744
PAYE	41,681,404,142 4,795,424,798 69,902,988,145 10,890,772,404 29,007,980,686 14,141,461,764 3,720,448,800 9,232,402,964 10,490,900,746 1,526,288,483 2,849,329,694 16,255,039,668 15,347,269,032 4,354,993,744
Self Employed	4,795,424,798 69,902,988,145 10,890,772,404 29,007,980,686 14,141,461,764 3,720,448,800 9,232,402,964 10,490,900,746 1,526,288,483 2,849,329,694 16,255,039,668 15,347,269,032 4,354,993,744
Companies	69,902,988,145 10,890,772,404 29,007,980,686 14,141,461,764 3,720,448,800 9,232,402,964 10,490,900,746 1,526,288,483 2,849,329,694 16,255,039,668 15,347,269,032 4,354,993,744
Company Taxes on Oil Others Others 17,619,659,994 23,043,488,120 25,917,556,415 Other Direct Taxes 10,086,970,017 11,465,002,522 12,774,804,951 Own William Coll 3,127,338,690 3,502,226,786 8,161,909,201 Crowth and Sustainability Levy 4,573,721,399 8,170,631,711 8,271,4844,623 Finsec clean-up Levy 1,032,137,513 1,188,719,766 1,349,315,889 Alport Tax 1,926,831,066 2,213,143,913 1,188,719,766 1,349,315,889 Alport Tax 1,926,831,066 2,213,143,913 1,188,719,766 1,349,315,889 Alport Tax 1,926,831,066 2,213,143,913 1,188,719,766 1,349,315,889 Alport Tax 1,926,831,066 2,213,144,931 2,518,930,935 1,348,311,49,106,226 Excises 8,140,112,488 11,149,106,226 Excises 1,40,112,488 11,149,106,226 Excises By 1,546,910,424 2,587,988,824 2,927,626,294 Petroleum Tax 6,593,202,064 8,561,117,412 9,717,74970 of Energy Fund levy 9,306,880,275 3,006,886,275 3,192,838,215 VAT 42,984,880,036 52,731,549,415 58,855,585,408 0 Domestic 22,708,021,547 277,657,85,465 External Domestic 22,708,021,547 277,657,85,465 External National Health Insurance Levy (NHIL) 8,571,519,699 9,871,877,279 0,120,120,120,120,120,120,120,120,120,12	10,890,772,404 29,007,980,686 14,141,461,764 3,720,448,800 9,232,402,964 10,490,900,746 1,526,288,483 2,849,329,694 16,255,039,668 15,347,269,032 4,354,993,744
Others         17,619,659,994         23,043,498,120         25,917,556,415           Other Direct Taxes         10,086,970,017         11,465,002,225         12,774,804,951           ow Moyalties from Oil         3,127,338,690         3,502,226,786         3,653,675,749           ow Mineral Royalties         6,243,321,326         7,190,475,466         3,653,675,749           Growth and Sustainability Levy         4,573,721,339         8,170,631,711         9,274,484,623           Finsec clear-up Levy         1,032,137,313         1,186,719,766         1,549,315,889           Airport Tax         1,926,831,066         2,219,144,391         2,518,950,953           TAXES ON DOMESTIC GOODS AND SERVICES         7,375,774,100         87,327,701,545         9,122,660,097         1           Excise Duty         1,546,910,424         2,587,988,824         2,2937,656,294         2           Petroleum Tax         6,593,202,066         8,561,117,412         9,717,724,970           ow Road Fund levy         2,814,916,075         3,006,886,275         3,192,838,215           VAT         42,984,830,033         52,731,594,915         59,855,385,386           VAT         2,944,830,036         52,731,594,915         59,855,385,408           Evernal         2,024,838,033         52,731,594,915 <td>29,007,980,686 14,141,461,764 3,720,448,800 9,232,402,964 10,490,900,746 1,526,288,483 2,849,329,694 16,255,039,668 15,347,269,032 4,354,993,744</td>	29,007,980,686 14,141,461,764 3,720,448,800 9,232,402,964 10,490,900,746 1,526,288,483 2,849,329,694 16,255,039,668 15,347,269,032 4,354,993,744
Other Direct Taxes	14,141,461,764 3,720,448,800 9,232,402,964 10,490,900,746 1,526,288,483 2,849,329,694 16,255,039,668 15,347,269,032 4,354,993,744
ow Royalties from Oil 3,127,338,690 3,502,226,786 8,163,675,749 o/w Mineral Royalties 6,243,321,326 7,190,475,466 8,161,909,201 Growth and Sustainability Levy 4,573,721,399 8,170,631,711 9,274,484,623 Finsec clear-up Levy 1,032,137,513 1,188,719,766 1,349,315,889 Airport Tax 1,926,831,066 2,219,144,391 2,518,950,953 1,326,831,839 Airport Tax 1,926,831,066 2,219,144,391 2,518,950,953 1,326,831,839 Airport Tax 1,926,831,066 2,219,144,391 2,518,950,953 1,326,831,839 Airport Tax 1,926,831,966 2,219,144,391 2,518,950,953 1,326,831,839 Airport Tax 1,346,910,424 2,826,831,832,832,832,832,832,832,832,832,832,832	3,720,448,800 9,232,402,964 10,490,900,746 1,526,288,483 2,849,329,694 16,255,039,668 15,347,269,032 4,354,993,744
ow Mineral Royalties 6,243,321,326 7,190,475,466 8,161,909,201 Growth and Sustainability Levy 4,573,721,399 8,170,631,711 9,274,448,623 Finse clean-up Levy 1,032,137,513 1,188,719,766 1,349,315,889 Airport Tax 1,926,831,666 2,219,144,391 2,518,950,953 TAXES ON DOMESTIC GOODS AND SERVICES 73,757,074,100 87,327,701,545 99,125,680,097 17 Excises 8,140,112,488 11,149,106,236 12,655,351,264 Excise Duty 1,546,910,424 2,587,988,246 2,937,626,294 Petroleum Tax 6,593,202,064 8,561,117,412 9,717,724,970 ow Road Fund levy 59,306,803 63,250,874 67031,998 ow Road Fund levy 2,814,916,075 3,006,886,275 3,192,838,215 VAT 42,934,830,336 52,731,354,9415 59,855,386,408 10 Domestic Collection 2,2708,021,544 2,7765,736,59 31,516,945,016 2,7765,736,74 31,736,745,74 31,736,74 31,7	9,232,402,964 10,490,900,746 1,526,288,483 2,849,329,694 <b>16,255,039,668</b> <b>15,347,269,032</b> 4,354,993,744
Finse clean-up Levy	1,526,288,483 2,849,329,694 16,255,039,668 15,347,269,032 4,354,993,744
TAXES ON DOMESTIC GOODS AND SERVICES   73,757,074,100   87,327,701,545   99,125,680,097   15xcises   8,140,112,488   11,149,106,236   12,655,351,264   12,655	2,849,329,694 <b>16,255,039,668</b> <b>15,347,269,032</b> 4,354,993,744
TAXES ON DOMESTIC GOODS AND SERVICES   73,757,074,100   87,327,701,545   99,125,680,097   17,546,519,1264   Excises   8,140,112,488   11,149,106,236   12,655,351,264   22,587,988,824   2,937,626,294   Petroleum Tax   6,593,202,064   8,561,117,412   9,717,724,970   60W Renergy Fund levy   59,306,803   63,250,874   67,031,998   67,031,998   60W Road Fund levy   2,814,916,075   3,006,886,275   3,192,838,215   74,747,474   74,249,489,036   52,731,549,415   59,855,585,408   67,031,998   60W Road Fund levy   2,814,916,075   3,006,886,275   3,192,838,215   72,708,021,547   27,705,785,465   31,516,945,013   22,708,021,547   27,705,785,465   31,516,945,013   22,726,828,488   24,965,763,950   28,338,640,396   28,338,640,396   24,345,691,794   3,956,608,998   20,838,640,396   24,965,763,950   28,338,640,396   24,965,763,950   28,338,640,396   24,965,763,950   28,338,640,396   24,965,763,950   24,965,763   24,965,960   24,965,763,950   2	<b>16,255,039,668</b> <b>15,347,269,032</b> 4,354,993,744
Excise   B.140,112,488   11,149,106,236   12,655,351,264   2,837,962,6294   2,837,962,6294   2,837,962,6294   2,837,962,6294   2,837,962,6294   2,837,962,6294   2,837,962,6294   2,837,962,6294   2,837,962,6294   2,837,962,6294   2,837,962,6294   2,837,962,6294   2,837,962,6294   2,937,626,6294   2,937,626,6294   2,937,626,6294   2,937,626,6294   2,937,626,6395   3,192,838,215   2,747,657,83,465   3,192,838,215   2,748,916,975   3,006,886,275   3,192,838,215   2,748,916,945   2,2768,284,88   24,965,763,950   28,338,640,396   2,273,849,415   2,2768,284,88   24,965,763,950   28,338,640,396   2,273,849,415   2,2768,284,88   24,965,763,950   28,338,640,396   2,273,849,415   2,2768,284,88   24,965,763,950   28,338,640,396   2,2768,284,88   24,965,763,950   28,338,640,396   2,2768,284,88   24,965,763,950   28,338,640,396   2,2768,284,88   24,965,763,950   28,338,640,396   2,2768,284,975,201   3,386,185,503   7,248,955,608   2,273,486,140,303   3,957,118,100   2,285,283,283,283,283,283,283,283,283,283,283	<b>15,347,269,032</b> 4,354,993,744
Excise   B.140,112,488   11,149,106,236   12,655,351,264   2,837,962,6294   2,837,962,6294   2,837,962,6294   2,837,962,6294   2,837,962,6294   2,837,962,6294   2,837,962,6294   2,837,962,6294   2,837,962,6294   2,837,962,6294   2,837,962,6294   2,837,962,6294   2,837,962,6294   2,937,626,6294   2,937,626,6294   2,937,626,6294   2,937,626,6294   2,937,626,6395   3,192,838,215   2,747,657,83,465   3,192,838,215   2,748,916,975   3,006,886,275   3,192,838,215   2,748,916,945   2,2768,284,88   24,965,763,950   28,338,640,396   2,273,849,415   2,2768,284,88   24,965,763,950   28,338,640,396   2,273,849,415   2,2768,284,88   24,965,763,950   28,338,640,396   2,273,849,415   2,2768,284,88   24,965,763,950   28,338,640,396   2,2768,284,88   24,965,763,950   28,338,640,396   2,2768,284,88   24,965,763,950   28,338,640,396   2,2768,284,88   24,965,763,950   28,338,640,396   2,2768,284,975,201   3,386,185,503   7,248,955,608   2,273,486,140,303   3,957,118,100   2,285,283,283,283,283,283,283,283,283,283,283	<b>15,347,269,032</b> 4,354,993,744
Petroleum Tax	
o/w Energy Fund levy         59,306,803         63,250,874         67,031,998           o/w Road Fund levy         2,814,916,075         3,006,886,275         3,192,838,215           VAT         42,984,850,036         52,731,549,415         59,855,585,408           Domestic         22,706,828,488         24,955,763,950         28,338,640,396           External         20,276,828,488         24,955,763,950         28,338,640,396           National Health Insurance Levy (NHIL)         8,571,519,693         3,9871,677,297         11,205,568,606           Customs Collection         3,026,544,492         3,485,691,794         3,956,608,998           Domestic Collection         5,544,975,201         6,386,185,503         7,248,999,608           GETFund Levy         8,571,999,122         9,872,325,805         11,206,507,708           Customs Collection         3,026,933,921         3,486,140,303         3,997,118,100           Domestic Collection         5,544,975,201         6,386,185,503         7,248,999,608           Communication Service Tax         1,114,552,761         3,702,842,791         4,203,097,110           E-Transaction Levy         3,086,430,000         0         0         0           Cowid-19 Health Levy         3,856,430,000         0         0         0 <td>10 002 275 200</td>	10 002 275 200
o/w Road Fund levy VAT 42,984,850,036 52,731,549,415 59,855,585,408 0 Domestic 22,708,021,547 27,765,785,465 31,516,945,013 External 20,276,828,488 24,957,639,90 28,338,640,396 National Health Insurance Levy (NHIL) 8,571,519,693 National Health Insurance Levy (NHIL) 8,571,519,693 9,871,877,297 11,205,568,606 12,027,608,608,98 Domestic Collection 5,544,975,201 6,386,185,503 7,248,959,608 GETFund Levy 8,571,909,122 9,872,325,805 11,206,077,708 GETFund Levy Customs Collection 30,026,933,921 3,486,140,303 3,957,118,100 Domestic Collection 5,544,975,201 6,386,185,503 7,248,959,608 Communication Service Tax 1,114,552,761 3,702,842,791 4,203,097,110 E-Transaction Levy 317,700,000 0 0 0  TAXES ON INTERNATIONAL TRADE 1mports 26,013,027,194 31,088,341,892 35,288,379,044 1mport Duty 26,013,027,194 31,088,341,892 35,288,379,044 31,	10,992,275,288
VAT	72,751,834
Domestic   22,708,021,547   27,765,785,465   31,516,945,013	3,469,763,037
External   20.276,828.488   24.965,763,950   28,338,640,396   National Health Insurance Levy (NHIL)   8,571,519,693   9,871,877,297   11,205,568,606   Customs Collection   3,026,544,492   3,485,691,794   3,955,608,998   Customs Collection   5,544,975,201   6,366,185,503   7,248,959,608   GETFund Levy   8,571,909,122   9,872,325,805   11,206,077,708   7,248,959,608   Customs Collection   3,026,933,921   3,486,140,303   3,957,118,100   Domestic Collection   5,544,975,201   6,368,185,503   7,246,959,608   Communication Service Tax   1,114,552,761   3,702,842,791   4,203,097,110   E-Transaction Levy   517,700,000   0   0   Covid-19 Health Levy   3,856,430,000   0   0   Covid-19 Health Levy   3,856,430,000   0   0   Covid-19 Health Levy   3,856,430,000   0   0   Covid-19 Health Levy   26,013,027,194   31,088,341,892   35,288,379,044   31,088,341,892   31,088,341,892   31,088,341,892   31,088,341,892   31,088,341,892   31,088,341,892   31,088,341,8	67,706,080,835
National Health Insurance Levy (NHIL)	35,650,621,611 32,055,459,224
Customs Collection Domestic Collection Domestic Collection Domestic Collection S,544,975,201 G,386,185,503 T,248,959,608 GETFund Levy B,571,909,122 9,872,325,805 11,206,077,708 11,208,207,110 10,000 10 11,206,077,708 11,208,242,791 11,208,347,191 11,208,341,892 11,208,379,044 11,208,341,892 11,208,379,044 11,208,341,892 11,208,379,044 11,208,341,892 11,208,379,044 11,208,341,892 11,208,379,044 11,208,341,892 11,208,379,044 11,208,379,044 11,208,379,044 11,208,379,044 11,208,341,892 11,208,379,044	13,707,336,833
Domestic Collection	5,507,623,442
Customs Collection Domestic Collection Domestic Collection Domestic Collection S,544,975,201 G,386,185,503 7,248,959,608 Communication Service Tax 1,114,552,761 3,702,842,791 4,203,097,110 E-Transaction Levy S17,700,000 0 0 0 0 TAXES ON INTERNATIONAL TRADE Imports 26,013,027,194 Import Duty 26,013,027,194 31,088,341,892 35,288,379,044 Import Duty 26,013,027,194 31,088,341,892 35,288,379,044 31	8,199,713,391
Domestic Collection	13,707,912,707
Communication Service Tax E-Transaction Levy 517,700,000 B-Transaction Levy 517,700,000 B-Tra	5,508,199,316
E-Transaction Levy Covid-19 Health Levy 3,856,430,000 0 3,856,430,000 0 0 0 0 0 0 0 0 0 0 0 0 0 0 0 0 0	8,199,713,391
Covid-19 Health Levy         3,856,430,000         0         0           TAXES ON INTERNATIONAL TRADE Imports         26,013,027,194         31,088,341,892         35,288,379,044         32,931,041,608         32,821,101,102         32,931,104,1608 <td>5,786,440,262 0</td>	5,786,440,262 0
Imports   26,013,027,194   31,088,341,892   35,288,379,044   31,088,341,892   35,288,379,044   31,088,341,892   35,288,379,044   31,088,341,892   35,288,379,044   31,088,341,892   35,288,379,044   31,088,341,892   35,288,379,044   31,088,341,892   35,288,379,044   31,088,341,892   35,288,379,044   31,088,341,892   35,288,379,044   31,088,341,892   35,288,379,044   31,088,341,892   35,288,379,044   31,088,341,892   35,288,379,044   31,088,341,892   35,288,379,044   31,088,341,892   35,288,379,044   31,088,341,892   35,288,379,044   31,088,341,892   35,288,379,044   35,001,391,391,391,391,391,391,391,391,391,39	0
Imports   26,013,027,194   31,088,341,892   35,288,379,044   31,088,341,892   35,288,379,044   31,088,341,892   35,288,379,044   31,088,341,892   35,288,379,044   31,088,341,892   35,288,379,044   31,088,341,892   35,288,379,044   31,088,341,892   35,288,379,044   31,088,341,892   35,288,379,044   31,088,341,892   35,288,379,044   31,088,341,892   35,288,379,044   31,088,341,892   35,288,379,044   31,088,341,892   35,288,379,044   31,088,341,892   35,288,379,044   31,088,341,892   35,288,379,044   31,088,341,892   35,288,379,044   31,088,341,892   35,288,379,044   35,001,391,391,391,391,391,391,391,391,391,39	
Import Duty         26,013,027,194         31,088,341,892         35,288,379,044           Tax Refunds         -7,567,375,101         -9,111,744,196         -10,382,542,379         -7           SOCIAL CONTRIBUTIONS         1,193,452,595         1,396,339,536         1,591,827,071           NON-TAX REVENUE         24,401,218,495         30,106,551,186         32,931,041,608         32           Retention         13,572,771,499         18,180,717,613         20,404,830,503         12,526,211,105           Lodgement         10,828,446,995         11,925,833,573         12,526,211,105         1,510,039,457           Dividend/Interest & Profits (Others)         932,071,412         878,485,694         1,054,182,833           Dividend/Interest & Profits from Oil         8,097,780,541         9,085,504,815         9,488,065,519           Surface Rentals from Oil/PHF Interest         6,886,6435         74,227,652         78,445,132           Yield from Capping Policy         274,637,614         329,565,136         395,478,164           OTHER REVENUE         6,699,683,185         7,194,639,811         7,800,407,527           ESLA Proceeds         6,699,683,185         7,194,639,811         7,800,407,527           Energy Debt Recovery Levy         3,132,444,142         3,412,170,402         3,791,965,9	39,916,706,649
1,193,452,595   1,396,339,536   1,591,827,071	<b>39,916,706,649</b> 39,916,706,649
NON-TAX REVENUE         24,401,218,495         30,106,551,186         32,931,041,608           Retention         13,572,771,499         18,180,717,613         20,404,830,503           Lodgement         10,828,446,995         11,925,833,573         12,526,211,105           Fees & Charges         1,455,090,994         1,558,050,275         1,510,039,457           Dividend/Interest & Profits (Others)         932,071,412         878,485,694         1,054,182,833           Dividend/Interest & Profits from Oil         8,097,780,541         9,085,504,815         9,488,065,519           Surface Rentals from Oil/PHF Interest         68,866,435         74,227,652         78,445,132           Yield from Capping Policy         274,637,614         329,565,136         395,478,164           OTHER REVENUE         6,699,683,185         7,194,639,811         7,800,407,527           ESLA Proceeds         6,699,683,185         7,194,639,811         7,800,407,527           Energy Debt Recovery Levy         3,132,444,142         3,412,170,402         3,791,965,998           Public Lighting Levy         575,303,763         608,158,449         648,564,705           National Electrification Scheme Levy         377,541,931         399,178,404         425,769,010           Price Stabilisation & Recovery Levy         85	11,913,563,812
Retention         13,572,771,499         18,180,717,613         20,404,830,503           Lodgement         10,828,446,995         11,925,833,573         12,526,211,105           Fees & Charges         1,455,090,994         1,558,050,275         1,510,039,457           Dividend/Interest & Profits (Others)         932,071,412         878,485,694         1,054,182,833           Dividend/Interest & Profits from Oil         8,097,780,541         9,085,504,815         9,488,065,519           Surface Rentals from Oil/PHF Interest         68,866,435         74,227,652         78,445,132           Yield from Capping Policy         274,637,614         329,565,136         395,478,164           OTHER REVENUE         6,699,683,185         7,194,639,811         7,800,407,527           ESLA Proceeds         6,699,683,185         7,194,639,811         7,800,407,527           Energy Debt Recovery Levy         3,132,444,142         3,412,170,402         3,791,965,998           Public Lighting Levy         575,303,763         608,158,449         648,564,705           National Electrification Scheme Levy         377,541,931         399,178,404         425,769,010           Price Stabilisation & Recovery Levy         855,070,803         895,828,635         938,583,930           Delta Fund         1,172,881,698 <td>1,798,764,590</td>	1,798,764,590
Retention         13,572,771,499         18,180,717,613         20,404,830,503           Lodgement         10,828,446,995         11,925,833,573         12,526,211,105           Fees & Charges         1,455,090,994         1,558,050,275         1,510,039,457           Dividend/Interest & Profits (Others)         932,071,412         878,485,694         1,054,182,833           Dividend/Interest & Profits from Oil         8,097,780,541         9,085,504,815         9,488,065,519           Surface Rentals from Oil/PHF Interest         68,866,435         74,227,652         78,445,132           Yield from Capping Policy         274,637,614         329,565,136         395,478,164           OTHER REVENUE         6,699,683,185         7,194,639,811         7,800,407,527           ESLA Proceeds         6,699,683,185         7,194,639,811         7,800,407,527           Energy Debt Recovery Levy         3,132,444,142         3,412,170,402         3,791,965,998           Public Lighting Levy         575,303,763         608,158,449         648,564,705           National Electrification Scheme Levy         377,541,931         399,178,404         425,769,010           Price Stabilisation & Recovery Levy         855,070,803         895,828,635         938,583,930           Delta Fund         1,172,881,698 <td>34,856,937,255</td>	34,856,937,255
Fees & Charges         1,455,090,994         1,558,050,275         1,510,039,457           Dividend/Interest & Profits (Others)         932,071,412         878,485,694         1,054,182,833           Dividend/Interest & Profits from Oil         8,097,780,541         9,085,504,815         9,488,065,519           Surface Rentals from Oil/PHF Interest         68,866,435         74,227,652         78,445,132           Yield from Capping Policy         274,637,614         329,565,136         395,478,164           OTHER REVENUE         6,699,683,185         7,194,639,811         7,800,407,527           ESLA Proceeds         6,699,683,185         7,194,639,811         7,800,407,527           Energy Debt Recovery Levy         3,132,444,142         3,412,170,402         3,791,965,998           Public Lighting Levy         575,303,763         608,158,449         648,564,705           National Electrification Scheme Levy         377,541,931         399,178,404         425,769,010           Price Stabilisation & Recovery Levy         855,070,803         895,828,635         938,583,930           Delta Fund         1,172,881,698         1,252,869,281         1,330,349,256           Pollution and Sanitation Levy         586,440,849         626,434,641         665,174,628	21,937,366,760
Dividend/Interest & Profits (Others)         932,071,412         878,485,694         1,054,182,833           Dividend/Interest & Profits from Oil York Frontier         8,097,780,541         9,085,504,815         9,488,065,519           Surface Rentals from Oil/PHF Interest         68,866,435         74,227,652         78,445,132           Yield from Capping Policy         274,637,614         329,565,136         395,478,164           OTHER REVENUE         6,699,683,185         7,194,639,811         7,800,407,527           ESLA Proceeds         6,699,683,185         7,194,639,811         7,800,407,527           Energy Debt Recovery Levy         3,132,444,142         3,412,170,402         3,791,965,998           Public Lighting Levy         575,303,763         608,158,449         648,564,705           National Electrification Scheme Levy         377,541,931         399,178,404         425,769,010           Price Stabilisation & Recovery Levy         855,070,803         895,828,635         938,583,930           Delta Fund         1,172,881,698         1,252,869,281         1,330,349,256           Pollution and Sanitation Levy         586,440,849         626,434,641         665,174,628	12,919,570,496
Dividend/Interest & Profits from Oil       8,097,780,541       9,085,504,815       9,488,065,519         Surface Rentals from Oil/PHF Interest       68,866,435       74,227,652       78,445,132         Yield from Capping Policy       274,637,614       329,565,136       395,478,164         OTHER REVENUE       6,699,683,185       7,194,639,811       7,800,407,527         ESLA Proceeds       6,699,683,185       7,194,639,811       7,800,407,527         Energy Debt Recovery Levy       3,132,444,142       3,412,170,402       3,791,965,998         Public Lighting Levy       575,303,763       608,158,449       648,564,705         National Electrification Scheme Levy       377,541,931       399,178,404       425,769,010         Price Stabilisation & Recovery Levy       855,070,803       895,828,635       938,583,930         Delta Fund       1,172,881,698       1,252,869,281       1,330,349,256         Pollution and Sanitation Levy       586,440,849       626,434,641       665,174,628	1,432,777,017
Surface Rentals from Oil/PHF Interest       68,866,435       74,227,652       78,445,132         Yield from Capping Policy       274,637,614       329,565,136       395,478,164         OTHER REVENUE       6,699,683,185       7,194,639,811       7,800,407,527         ESLA Proceeds       6,699,683,185       7,194,639,811       7,800,407,527         Energy Debt Recovery Levy       3,132,444,142       3,412,170,402       3,791,965,998         Public Lighting Levy       575,303,763       608,158,449       648,564,705         National Electrification Scheme Levy       377,541,931       399,178,404       425,769,010         Price Stabilisation & Recovery Levy       855,070,803       895,828,635       938,583,930         Delta Fund       1,172,881,698       1,252,869,281       1,330,349,256         Pollution and Sanitation Levy       586,440,849       626,434,641       665,174,628	1,265,019,400
Yield from Capping Policy     274,637,614     329,565,136     395,478,164       OTHER REVENUE     6,699,683,185     7,194,639,811     7,800,407,527       ESLA Proceeds     6,699,683,185     7,194,639,811     7,800,407,527       Energy Debt Recovery Levy     3,132,444,142     3,412,170,402     3,791,965,998       Public Lighting Levy     575,303,763     608,158,449     648,564,705       National Electrification Scheme Levy     377,541,931     399,178,404     425,769,010       Price Stabilisation & Recovery Levy     855,070,803     895,828,635     938,583,930       Delta Fund     1,172,881,698     1,252,869,281     1,330,349,256       Pollution and Sanitation Levy     586,440,849     626,434,641     665,174,628	9,664,115,921 83,084,360
ESLA Proceeds 6,699,683,185 7,194,639,811 7,800,407,527 Energy Debt Recovery Levy 3,132,444,142 3,412,170,402 3,791,965,998 Public Lighting Levy 575,303,763 608,158,449 648,564,705 National Electrification Scheme Levy 377,541,931 399,178,404 425,769,010 Price Stabilisation & Recovery Levy 855,070,803 895,828,635 938,583,930 Delta Fund 1,172,881,698 1,252,869,281 1,330,349,256 Pollution and Sanitation Levy 586,440,849 626,434,641 665,174,628	474,573,797
ESLA Proceeds         6,699,683,185         7,194,639,811         7,800,407,527           Energy Debt Recovery Levy         3,132,444,142         3,412,170,402         3,791,965,998           Public Lighting Levy         575,303,763         608,158,449         648,564,705           National Electrification Scheme Levy         377,541,931         399,178,404         425,769,010           Price Stabilisation & Recovery Levy         855,070,803         895,828,635         938,583,930           Delta Fund         1,172,881,698         1,252,869,281         1,330,349,256           Pollution and Sanitation Levy         586,440,849         626,434,641         665,174,628	8,829,323,984
Energy Debt Recovery Levy     3,132,444,142     3,412,170,402     3,791,965,998       Public Lighting Levy     575,303,763     608,158,449     648,564,705       National Electrification Scheme Levy     377,541,931     399,178,404     425,769,010       Price Stabilisation & Recovery Levy     855,070,803     895,828,635     938,583,930       Delta Fund     1,172,881,698     1,252,869,281     1,330,349,256       Pollution and Sanitation Levy     586,440,849     626,434,641     665,174,628	8,829,323,984
National Electrification Scheme Levy     377,541,931     399,178,404     425,769,010       Price Stabilisation & Recovery Levy     855,070,803     895,828,635     938,583,930       Delta Fund     1,172,881,698     1,252,869,281     1,330,349,256       Pollution and Sanitation Levy     586,440,849     626,434,641     665,174,628	4,526,521,467
Price Stabilisation & Recovery Levy         855,070,803         895,828,635         938,583,930           Delta Fund         1,172,881,698         1,252,869,281         1,330,349,256           Pollution and Sanitation Levy         586,440,849         626,434,641         665,174,628	694,668,648
Delta Fund         1,172,881,698         1,252,869,281         1,330,349,256           Pollution and Sanitation Levy         586,440,849         626,434,641         665,174,628	456,101,777
Pollution and Sanitation Levy 586,440,849 626,434,641 665,174,628	983,430,194
	1,445,734,599
DOMESTIC REVENUE 222,258,995,650 268,629,205,017 304,430,876,261 34	722,867,299
	46,021,778,510
GRANTS 2,674,631,499 3,065,953,829 3,410,906,684	3,410,906,684
Project Grants 2,674,631,499 3,065,953,829 3,410,906,684	3,410,906,684
Programme Grants 0 0 0	0
TOTAL REVENUE & GRANTS 224,933,627,149 271,695,158,846 307,841,782,945 34	49,432,685,194
Memorandum items	
Taxes on Income and Property (% of GDP) 7.0 7.5 7.6	7.6
Non-oil Taxes on Income and Property (% of non-oi 6.6 7.0 7.1	7.1
Taxes on Goods and Services (% of GDP) 5.3 5.4 5.4	5.6
Taxes on International Trade (% of GDP) 1.9 1.9 1.9	1.9
Tax Revenue (Net of Tax Refunds, % of GDP)         13.6         14.3         14.4	14.6
Non-Oil Tax Revenue (Net of Tax Refunds, % of non 13.4 14.1 14.1	14.3
Non-Oil Tax Revenue (Gross, % of GDP) 13.5 14.1 14.2	14.4
Non-Tax Revenue (% of GDP)     1.7     1.9     1.8       Domestic Revenue (% of GDP)     15.9     16.7     16.7	1.7 16.8
Domestic Revenue (% of GDP)         15.9         16.7         16.7           Non-Oil Domestic Revenue         14.7         15.4         15.4	15.6
Grants (% of GDP) 0.5 0.6 0.7	0.7
	24,358,421,486
	97,839,095,288
	85,925,531,477
	41,667,348,971
Import Exemptions 5,291,650,000 5,291,650,000 5,291,650,000	5,291,650,000
4	20,867,823,011
	11,035,268,450
	64,152,784,559 97,166,039,477

Appendix 3C: - Economic Classification of Central Gov't Expenditure

Appendix 3C: - Economic Clas				
In GH¢ unless otherwise stated	2025 Budget	2026 Indicative	2027 Indicative	2028 Indicative
II EXPENDITURE	•			
Compensation of Employees	76,640,115,760	89,668,935,439	102,222,586,400	115,511,522,632
Wages & Salaries	68,197,291,119	79,790,830,609	90,961,546,895	102,786,547,991
Social Contributions	8,442,824,641	9,878,104,829	11,261,039,506	12,724,974,641
Pensions	3,055,238,642	3,574,629,211	4,075,077,301	4,604,837,350
Gratuities	954,762,076	1,117,071,629	1,273,461,657	1,439,011,672
Social Security	4,432,823,923	5,186,403,990	5,912,500,548	6,681,125,619
Use of Goods and Services	6,971,071,606	8,791,071,606	11,791,071,606	13,734,357,335
o/w Non-ABFA	6,971,071,606	8,791,071,606	11,791,071,606	13,734,357,335
o/w ABFA	0	0	0	0
Interest Payment	64,163,490,789	34,951,547,098	35,251,903,057	29,147,188,695
Domestic	56,247,463,165	26,506,814,467	24,168,208,339	18,181,055,231
External (Due)	7,916,027,624	8,444,732,631	11,083,694,719	10,966,133,463
Subsidies	342,028,321	358,331,454	375,433,572	393,372,078
Subsidies on Petroleum products	342,028,321	358,331,454	375,433,572	393,372,078
Grants to Other Government Units	54,467,468,562	66,766,160,291	74,993,947,406	86,275,661,637
National Health Fund (NHF)	9,764,972,288	11,268,216,833	12,797,395,677	15,506,101,422
Ghana Education Trust Fund (GETF)	8,571,909,122	9,872,325,805	11,206,077,708	13,707,912,707
Road Fund	2,814,916,075	3,006,886,275	3,192,838,215	3,469,763,037
Energy Fund	32,142,088	33,597,306	36,248,912	39,085,172
Dist. Ass. Common Fund	7,576,230,255	9,095,429,085	10,365,629,664	11,780,485,402
o/w ABFA	467,889,615	603,945,941	678,371,221	730,373,805
Ghana Infrastructure Fund (ABFA Capex)	0	0	0	0
Retention of Internally-Generated Funds (IGFs)	13,572,771,499	18,180,717,613	20,404,830,503	21,937,366,760
Transfer to the National Oil Company from Oil Revenu	3,146,011,215	3,153,947,926	3,111,058,742	3,490,598,474
Other Earmarked Funds	8,988,516,019	12,155,039,448	13,879,867,986	16,344,348,663
Youth Employment Agency	585,338,310	1,920,683,876	2,204,365,405	3,022,511,228
Student's Loan Trust Fund	6,040,463	19,668,589	22,729,100	31,087,053
Ghana EXIM Bank Ltd	526,955,379	594,818,020	687,374,084	772,451,846
Ghana Airport Company Ltd.	1,926,831,066	2,219,144,391	2,518,950,953	2,849,329,694
Mineral Development Fund	676,729,724	763,880,683	882,743,574	992,002,636
Mineral Income Investment Fund GRA Retention	67,672,972 5,198,948,106	76,388,068 6,560,455,821	88,274,357 7,475,430,513	99,200,264 8,577,765,944
GRA Retention	3,136,346,100	0,300,433,821	7,473,430,313	6,377,763,544
Social Benefits	3,236,991,550	4,055,690,705	4,376,145,961	4,722,237,638
Lifeline Consumers of Electricity Transfers for Social Protection (LEAP, GSFP, CG, Other:	50,000,000 3,186,991,550	50,000,000 4,005,690,705	50,000,000 4,326,145,961	50,000,000 4,672,237,638
Transfers for Social Protection (EEAL, dSFL, ed, Other.	3,100,331,330	4,003,030,703	4,320,143,301	4,072,237,030
Other Expenditure	30,044,568,789	35,020,034,034	36,264,684,073	37,085,228,541
ESLA Transfers	1,465,888,175	1,544,834,034	1,637,484,073	1,740,828,541
Energy Sector Payment Shortfalls Finsec & Others	28,128,680,614 450,000,000	33,475,200,000 0	34,627,200,000 0	35,344,400,000 0
Canifed Francis ditares	22.011.500.174	42 460 227 462	50 530 347 733	60 033 400 744
Capital Expenditure  Domestic Financed	32,911,598,174	42,460,237,163	50,530,217,723 41,539,311,038	60,033,400,741 50,712,494,057
o/w MDAs Normal CAPEX	<b>21,256,120,940</b> 7,496,427,627	<b>34,114,283,334</b> 17,030,739,583	22,283,968,668	29,634,117,443
o/w MDAs ABFA CAPEX	7,490,427,027	17,030,733,363	22,283,308,008	23,034,117,443
o/w Big Push Capex	13,759,693,313	17,083,543,750	19,255,342,371	21,078,376,615
o/w ABFA	8,889,902,678	11,474,972,887	12,889,053,194	13,877,102,302
o/w Mineral Royalties	4,869,790,634	5,608,570,863	6,366,289,177	7,201,274,312
Foreign Financed	11,655,477,234	8,345,953,829	8,990,906,684	9,320,906,684
TOTAL EXPENDITURE & NET LENDING	268,777,333,552	282,072,007,790	315,805,989,799	346,902,969,297
APPROPRIATION	290,971,212,435	325,145,384,163	369,908,038,389	400,396,820,428
Total Expenditure (Cash)	268,777,333,552	282,072,007,790	315,805,989,799	346,902,969,297
Clearance of Arrears	13,067,587,487	20,067,587,487	17,313,299,717	17,067,590,487
Amortisation	9,126,291,396	23,005,788,886	36,788,748,872	36,426,260,644
Memorandum items:				
Compensation of Employees	5.5	5.6	5.6	5.6
Wage and Salaries	4.9	4.9	5.0	5.0
Wage and Salaries (% of Tax Revenue)	35.9	34.7	34.7	34.2
Goods and Services	0.5	0.5	0.6	0.7
Interest Payments	4.6	2.2	1.9	1.4
Subsidies	0.0	0.0	0.0	0.0
Recurrent Expenditure	14.6	12.5	12.2	11.5
Capital Expenditure	2.4	2.6	2.8	2.9
Total Capital Expenditure (including those under Grants t	3.6	3.9	4.0	4.2
Total Expenditure	19.2	17.5	17.3	16.8
Primary Expenditure	204,613,842,762.8	247,120,460,692.0	280,554,086,741.8	317,755,780,602.6
Total Capital Exp (incl those under Grants to other C	50,678,851,509	62,563,108,436	72,830,701,186	85,992,408,438
ABFA CAPEX	6,550,454,605	8,455,243,180	9,497,197,090	10,225,233,276
Annual Budget Funding Amount (ABFA)	9,357,792,293	12,078,918,829	13,567,424,415	14,607,476,108
Benchmark Oil Revenue	13,368,274,704	17,255,598,327	19,382,034,878	20,867,823,011
Nominal GDP	1,400,006,085,635	1,612,803,217,641	1,824,880,982,424	2,064,152,784,559
Non-Oil Nominal GDP	1,350,563,810,390	1,555,453,489,592	1,765,595,364,215	1,997,166,039,477

Appendix 4A: MDA Expenditure Allocation (GH¢) – 2025

		GoG						
Sn	Covered Entity	Compensation of Employees	Goods and Services	САРЕХ	Sub-Total			
	Administration	9,021,992,920	1,658,201,368	636,477,062	11,316,671,350			
1	Office of Government Machinery	2,711,100,839	847,964,846	269,755,853	3,828,821,538			
	o/w OGM Hqtrs and Agencies	2,711,100,839	283,937,234	100,000,000	3,095,038,074			
	o/w Council of State		5,223,796	-	5,223,796			
	o/w National Security		550,000,000	99,755,853	649,755,853			
	o/w Research Department		50,000,000	20,000,000	70,000,000			
	o/w Government Communication		8,803,815	70,000,000	78,803,815			
2	Office of the Head of Civil Service	56,157,436	6,339,871	5,000,000	67,497,307			
3	Parliament of Ghana	584,569,511	450,000,000	80,000,000	1,114,569,511			
4	Audit Service	710,735,897	83,780,978	38,962,990	833,479,865			
5	Public Services Commission	11,760,357	3,155,150	5,000,000	19,915,507			
6	Electoral Commission	101,000,003	73,725,544	2,653,679	177,379,225			
7	Ministry of Foreign Affairs	1,162,486,887	12,033,950	10,334,128	1,184,854,965			
8	Ministry of Finance	942,102,324	122,011,900	67,470,412	1,131,584,636			
	o/w MoF Hqtrs and Agencies	942,102,324	45,105,875	61,470,412	<i>1,048,678,611</i>			
	o/w Public Interest and Accountability Committee		4,637,845	-	4,637,845			
	o/w Seed Capital - Women's Development Bank		51,268,180	-	51,268,180			
	o/w State Interests and Governance Authority		15,000,000	-	15,000,000			
	o/w Internal Audit Agency		6,000,000	6,000,000	12,000,000			
9	Ministry of Local Government, Chieftaincy and Religious Affairs	2,708,564,957	48,643,585	147,300,000	2,904,508,542			
	o/w MLGDRD Hqtrs and Agencies	2,708,564,957	9,124,853	75,800,000	<i>2,793,489,811</i>			
	o/w Local Government Service (incl. RCCs and MMDAs)		26,297,837	30,000,000	56,297,837			
	o/w Chieftaincy and Religious Affairs		12,351,788	24,000,000	<i>36,351,788</i>			
	o/w Sanitation		869,106	17,500,000	18,369,106			
10	National Media Commission	7,668,348	3,000,000	5,000,000	15,668,348			
11	National Development Planning Commission	9,904,484	5,125,000	5,000,000	20,029,484			
12	Right to Information Commission	15,941,876	2,420,545	-	18,362,421			

Appendix 4A: MDA Expenditure Allocation (GH¢) – 2025 [Economic Sector – GOG]

-рро	ildix 4A. MDA Expellulture Allocation (GH¢) —		_		
			Go	G	
Sn	Covered Entity	Compensation of Employees	Goods and Services	САРЕХ	Sub-Total
	Economic	1,437,829,013	1,044,891,478	1,139,170,233	3,621,890,724
13	Ministry of Food and Agriculture	226,613,455	844,776,265	505,000,000	1,576,389,720
	o/w MoFA Hqtrs and Agencies	226,613,455	<i>25,387,967</i>	400,000,000	<i>652,001,421</i>
	o/w Initiatives and Priorities under Agric		819,388,299	105,000,000	924,388,299
14	Ministry of Fisheries and Aquaculture Development	34,955,746	5,003,714	100,000,000	139,959,460
	o/w MoFAD Hqtrs and Agencies	<i>34,955,746</i>	3,101,214	20,000,000	<i>58,056,960</i>
	o/w Anomabo Fisheries College		1,902,500	80,000,000	81,902,500
15	Ministry of Lands and Natural Resources	469,698,051	110,943,501	65,140,060	645,781,612
	o/w MLNR Hqtrs and Agencies	469,698,051	20,583,501	5,140,060	495,421,612
	o/w Anti-Galamsey Operations		40,360,000	10,000,000	50,360,000
	o/w Make Ghana Green Project (T4L Policy)		20,000,000	50,000,000	70,000,000
	o/w Alternative Livelihood Project (T4L Policy)		30,000,000	-	30,000,000
16	, , ,	130,400,894	25,173,606	8,000,000	163,574,501
	o/w MoTI Hqtrs and Agencies	130,400,894	3,898,606	8,000,000	142,299,501
	o/w Africa Continental Free Trade Area Secretariat				
	(AfCFTA)		1,275,000	-	1,275,000
	o/w Greater Kumasi		20,000,000	-	20,000,000
17	Ministry of Tourism, Culture and Creative Arts	108,363,740	7,500,000	51,030,173	166,893,913
18	Ministry of Environment, Science and Technology	452,445,220	12,822,745	110,000,000	575,267,965
	o/w MEST Hqtrs and Agencies	<i>452,445,220</i>	11,572,745	60,000,000	524,017,965
	o/w Completion of Foundry and Machine Tooling Centre		1,250,000	50,000,000	51,250,000
19	Ministry of Energy and Green Transition	15,351,908	38,671,646	300,000,000	354,023,554
	o/w MoEN Hatrs and Agencies	15,351,908	38,671,646	200,000,000	<i>254,023,554</i>
	o/w Rural Electrification		-	100,000,000	100,000,000

## Appendix 4A: MDA Expenditure Allocation (GH¢) – 2025 [Infrastructure Sector – GOG]

		GoG						
Sn	Covered Entity	Compensation of Employees	Goods and Services	САРЕХ	Sub-Total			
	Infrastructure	284,367,768	95,386,751	3,310,145,929	3,689,900,448			
20	Ministry of Works, Housing and Water Resources	67,363,021	8,244,994	651,500,000	727,108,015			
	o/w MoWH Hqtrs and Agencies	67,363,021	5,744,994	211,500,000	284,608,015			
	o/w Coastal Protection		-	200,000,000	200,000,000			
	o/w Resettlement of Victims of Akosombo Dam Spillage		2,500,000	240,000,000	242,500,000			
21	Ministry of Roads and Highways	126,872,669	3,693,419	2,275,132,105	2,405,698,192			
22	Ministry of Communication, Digital Technology and Innovations	64,113,630	80,389,203	220,000,000	364,502,833			
	o/w MoC Hqtrs and Agencies	64,113,630	20,389,203	-	84,502,833			
	o/w Rural Telephony		-	100,000,000	100,000,000			
	o/w Digital Youth Village		-	80,000,000	80,000,000			
	o/w CODERS (One Million Coders Programme)		60,000,000	40,000,000	100,000,000			
23	Ministry of Transport	26,018,448	3,059,135	163,513,824	192,591,407			
	o/w MoT Hqtrs and Agencies	26,018,448	2,366,140	43,513,824	71,898,412			
	o/w Railways Development		692,995	120,000,000	120,692,995			

Appendix 4A: MDA Expenditure Allocation (GH¢) – 2025 [Social Sector – GOG]

	ildix 4A. MDA Expenditure Anocation (GH¢) –	GoG						
Sn	Covered Entity	Compensation of Employees	Goods and Services	САРЕХ	Sub-Total			
	Social	39,751,371,152	4,602,027,947	494,499,900	44,847,898,999			
24	Ministry of Education	27,149,518,449	1,123,519,342	120,000,000	28,393,037,791			
	o/w MoE Hqtrs and Agencies	26,941,684,849	19,461,456	20,000,000	26,981,146,305			
	o/w Existing Interventions in Education		133,272,486	<del>-</del>	133,272,486			
	o/w Construction of Regional STEM Centres		-	100,000,000	100,000,000			
	o/w Capitation Grant		145,511,700	-	145,511,700			
	o/w WAEC / Exam Fee		25,215,596	-	25,215,596			
	o/w Teacher Trainee Allowances	207,833,600	· -	-	207,833,600			
	o/w Initiatives and Priorities in Education		800,058,104	-	800,058,104			
25	Ministry of Labour, Jobs, and Employment	77,335,717	17,629,751	-	94,965,468			
26	Ministry of Sports and Recreation	36,989,566	24,780,000	-	61,769,566			
27	National Commission for Civic Education	118,907,015	3,636,649	-	122,543,664			
28	Ministry of Youth Development and Empowerment	38,014,656	526,190,598	60,000,000	624,205,254			
	o/w MoYDE Hqtrs and Agencies	38,014,656	1,200,000	-	<i>39,214,656</i>			
	o/w Scholarship Secretariat		174,990,598	-	174,990,598			
	o/w National Entreprenuership Programme (NEIP)	-	350,000,000	60,000,000	410,000,000			
	o/w Adwumawura		80,000,000	20,000,000	100,000,000			
	o/w National Apprenticeship Programme		260,000,000	40,000,000	300,000,000			
29	Ministry of Health	12,207,545,744	157,632,543	310,272,900	12,675,451,187			
	o/w MoH Hqtrs and Agencies	11,436,587,344	52,671,527	30,272,900	11,519,531,771			
	o/w Mental Health		3,145,703	-	3,145,703			
	o/w Health Infrastructure		-	200,000,000	200,000,000			
	o/w e-Health Project		1,250,000	-	1,250,000			
	o/w Ghana Psychological Council		565,313	-	565,313			
	o/w La General Hospital		-	60,000,000	60,000,000			
	o/w Nursing Trainee Allowances	770,958,400	-	-	770,958,400			
	o/w Global Fund		100,000,000	-	100,000,000			
	o/w Construction of two (2) Nursing Training Colleges		-	20,000,000	20,000,000			
30	Ministry of Gender, Children and Social Protection	111,788,273	2,745,889,337	1,600,000	2,859,277,610			
	o/w MGCSoP Hqtrs and Agencies	111,788,273	3,574,302	-	115,362,575			
	o/w Livelihood Empowerment Against Poverty		953,470,370	-	953,470,370			
	o/w School Feeding Programme		1,788,009,480	1,600,000	1,789,609,480			
	o/w Domestic Violence Fund		337,500	-	337,500			
	o/w Child / Human Trafficking Fund		497,685	-	497,685			
31	National Labour Commission	11,271,732	2,749,728	2,627,000	16,648,460			

Appendix 4A: MDA Expenditure Allocation (GH¢) – 2025 [Public Safety Sector – GOG]

	Idix 4A. PIDA Expellateure Allocation (GIT¢)	GoG						
Sn	Covered Entity	Compensation of Employees	Goods and Services	CAPEX	Sub-Total			
	Public Safety	16,701,730,266	876,853,588	512,247,737	18,090,831,590			
	Office of the Attorney-General and Ministry of			<u> </u>	,,			
32	Justice	222,008,685	25,000,000	20,000,000	267,008,685			
	o/w MoJ Hqtrs and Agencies	222,008,685	25,000,000	20,000,000	267,008,685			
	o/w Office of the Registrar of Companies		-	-	-			
33	Office of the Legal Aid Commission	30,751,455	4,006,550	5,343,819	40,101,825			
34	Ministry of Defence	5,691,168,726	379,748,309	260,000,000	6,330,917,035			
	o/w MoD Hatrs and Agencies	5,691,168,726	<i>367,248,309</i>	160,000,000	<i>6,218,417,035</i>			
	o/w Construction of Forward Operating Base/ Northern							
	Border Security		-	100,000,000	100,000,000			
	o/w Defence Advisory Services		12,500,000	-	12,500,000			
	Commission on Human Rights and Administrative							
35	Justice	69,436,508	8,682,759	15,987,096	94,106,363			
36	Judicial Service	676,560,833	95,018,329	89,791,651	861,370,813			
	o/w Judicial Service Hqtrs and Agencies	676,560,833	21,642,000	19,791,651	717,994,484			
	o/w Judiciary		73,376,329	70,000,000	<i>143,376,329</i>			
37	Ministry of the Interior	9,939,964,121	309,487,290	101,125,170	10,350,576,580			
	o/w Ministry of the Interior	9,939,964,121	301,505,218	80,000,000	10,321,469,339			
	o/w National Identification Authority		7,982,072	21,125,170	29,107,242			
38	Office of the Special Prosecutor	71,839,938	54,910,351	20,000,000	146,750,289			
	Sub-Total MDAs	67,197,291,119	8,277,361,131	6,092,540,860	81,567,193,110			

Appendix 4A: MDA Expenditure Allocation (GH¢) – 2025 [Multi-Sectoral Sector – GOG]

		GoG						
Sn	Covered Entity	Compensation of Employees	Goods and Services	САРЕХ	Sub-Total			
	Multi-Sectoral	9,442,824,641	1,880,702,026	15,163,580,080	26,487,106,747			
39	General Government Services	1,000,000,000	1,558,867,900	1,033,886,768	3,592,754,668			
	o/w Other General Government Services Expenditures	1,000,000,000	743,867,900	582,643,384	2,326,511,284			
	o/w Project Development Facility		5,000,000	-	5,000,000			
	o/w Millenium Development Authority		50,000,000	50,000,000	100,000,000			
	o/w Judgement Debt		460,000,000	201,243,384	661,243,384			
	o/w Land Compensation		300,000,000	200,000,000	500,000,000			
40	Big Push CAPEX	-	-	13,852,649,522	13,852,649,522			
	o/w ABFA		-	8,889,902,678	8,889,902,678			
	o/w Mineral Royalties		-	4,962,746,843	4,962,746,843			
41	Foreign Loans and Grants		-	· · · · · -	<u>-</u>			
	Subscription		158,914,788	-	158,914,788			
43	Contingency		162,919,338	277,043,791	439,963,129			
	Pensions	3,055,238,642	-	· -	3,055,238,642			
	Gratuities	954,762,076	-	-	954,762,076			
46	Social Security	4,432,823,923	-	-	4,432,823,923			
47	Interest Payments		-	-	<u> </u>			
48	Subsidies on Petroleum products		-	-	-			
49	National Health Fund		-	-	-			
50	Education Trust Fund		-	-	-			
51	Road Fund		-	-	-			
52	Energy Fund		-	-	-			
	Dist. Ass. Common Fund		-	-	-			
	o/w ABFA		-	-	-			
54	Transfer to the National Oil Company from Oil Revenue		-	-	-			
	Other Earmarked Funds		-	-	-			
56	Social Benefits		-	-	-			
	o/w Lifeline Consumers of Electricity		-	-	-			
	o/w Transfers for Social Protection (LEAP)		-	-	-			
57	Other Expenditures	-	-	-	_			
	ESLA Transfers		-	-	-			
	Energy Sector Payment Shortfalls		-	-	-			
	Finsec & Others		-	-	-			
58	Clearance of Arrears		-	-	-			
	Amortisation		-	-	-			
	GRAND TOTAL	76,640,115,760	10,158,063,156	21,256,120,940	108,054,299,856			

Appendix 4A: MDA Expenditure Allocation (GH¢) – 2025 [Administration Sector – IGF and FGL]

Appendix 4A. MDA Expenditure An	Retained IGF					Loans and Grants	_	Sub-Total	Grand Total
Sn Covered Entity	Compensation of Employees	Goods and Services	САРЕХ	Sub-Total	G&S	САРЕХ	Sub-Total	FGL & IGF	All Funding Sources
Administration	45,034,569	1,217,527,609	151,720,436	1,414,282,613	2,033,488,212	795,114,000	2,828,602,212	4,242,884,825	15,559,556,175
1 Office of Government Machinery	-	285,526,338	10,499,909	296,026,247	-	-	-	296,026,247	4,124,847,785
o/w OGM Hqtrs and Agencies	-	285,526,338	10,499,909	296,026,247			-	296,026,247	3,391,064,320
o/w Council of State				-			-	-	5,223,796
o/w National Security				-			-	-	649,755,853
o/w Research Department				-			-	-	70,000,000
o/w Government Communication				-			-	-	78,803,815
2 Office of the Head of Civil Service	-	8,279,129	528,361	8,807,490			-	8,807,490	76,304,797
3 Parliament of Ghana				-	1,630,000	-	1,630,000	1,630,000	1,116,199,511
4 Audit Service				-	4,890,000	-	4,890,000	4,890,000	838,369,865
5 Public Services Commission	-	62,810	-	62,810	1,630,000	-	1,630,000	1,692,810	21,608,317
6 Electoral Commission	-	267,820	-	267,820			-	267,820	177,647,045
7 Ministry of Foreign Affairs	421,692	215,148,275	85,774,844	301,344,812			-	301,344,812	1,486,199,777
8 Ministry of Finance	40,612,877	690,412,537	54,817,321	785,842,734	1,413,536,000	285,739,000	1,699,275,000	2,485,117,734	3,616,702,370
o/w MoF Hatrs and Agencies	40,612,877	690,412,537	54,817,321	785,842,734	1,413,536,000	285,739,000	1,699,275,000	2,485,117,734	3,533,796,346
o/w Public Interest and Accountability Committee				-			-	-	4,637,845
o/w Seed Capital - Women's Development Bank				-			-	-	51,268,180
o/w State Interests and Governance Authority				-			-	-	15,000,000
o/w Internal Audit Agency				-			-	-	12,000,000
9 Ministry of Local Government, Chieftaincy and Religious Affairs	4,000,000	17,830,700	100,000	21,930,700	608,542,213	509,375,000	1,117,917,213	1,139,847,913	4,044,356,455
o/w MLGDRD Hatrs and Agencies	4,000,000	17,830,700	100,000	21,930,700	608,542,213	509,375,000	1,117,917,213	1,139,847,913	3,933,337,723
o/w Local Government Service (incl. RCCs and MMDAs)				-			-	-	56,297,837
o/w Chieftaincy and Religious Affairs				-			-	-	36,351,788
o/w Sanitation				-			-	-	18,369,106
10 National Media Commission				-			-	-	15,668,348
11 National Development Planning Commission				-	3,260,000	-	3,260,000	3,260,000	23,289,484
12 Right to Information Commission				-			-	-	18,362,421

Appendix 4A: MDA Expenditure Allocation (GH¢) – 2025 [Economic Sector – IGF and FGL]

74	endix 4A: MDA Expenditure A	inocación	(GII4) Z	25 [ECOII	onne seett	n IGI a	na i GEj			
			Retain	ed IGF		Forei	gn Loans and Grant	Sub-Total	Grand Total	
Sn	Covered Entity	Compensation of Employees	Goods and Services	CAPEX	Sub-Total	G&S	САРЕХ	Sub-Total FGL	FGL & IGF	All Funding Sources
	Economic	765,999,135	1,064,596,710	502,503,366	2,333,099,211	448,126,886	1,600,567,123	2,048,694,009	4,381,793,221	8,003,683,944
13	Ministry of Food and Agriculture	-	22,687,983	6,969,415	29,657,398	261,100,686	1,037,757,177	1,298,857,863	1,328,515,261	2,904,904,981
	o/w MoFA Hqtrs and Agencies	-	22,687,983	6,969,415	<i>29,657,398</i>	261,100,686	1,037,757,177	1,298,857,863	<i>1,328,515,261</i>	1,980,516,682
	o/w Initiatives and Priorities under Agric				-			-	-	924,388,299
14	Ministry of Fisheries and Aquaculture Development	-	61,065,151	63,056,802	124,121,953	-	-	-	124,121,953	264,081,412
	o/w MoFAD Hqtrs and Agencies	-	61,065,151	63,056,802	124,121,953	-	-	-	124,121,953	182,178,912
	o/w Anomabo Fisheries College				-			-	-	81,902,500
15	Ministry of Lands and Natural Resources	266,414,326	468,309,702	151,693,999	886,418,027	105,950,000	179,300,000	285,250,000	1,171,668,027	1,817,449,639
	o/w MLNR Hqtrs and Agencies	266,414,326	468,309,702	151,693,999	886,418,027	105,950,000	179,300,000	285,250,000	1,171,668,027	1,667,089,639
	o/w Anti-Galamsey Operations				-			-	-	50,360,000
	o/w Make Ghana Green Project (T4L Policy)				-			-	-	70,000,000
	o/w Alternative Livelihood Project (T4L Policy)				-			-	-	30,000,000
16	Ministry of Trade, Agribusiness and Industry	57,701,464	182,719,155	86,525,011	326,945,630	55,974,200	-	55,974,200	382,919,830	546,494,331
	o/w MoTI Hqtrs and Agencies	<i>57,701,464</i>	<i>182,719,155</i>	86,525,011	<i>326,945,630</i>	55,974,200		<i>55,974,200</i>	382,919,830	<i>525,219,331</i>
	o/w Africa Continental Free Trade Area Secretariat (AfCFTA)				-			-	-	1,275,000
	o/w Greater Kumasi				-			-	-	20,000,000
17	Ministry of Tourism, Culture and Creative Arts	-	29,079,853	8,624,074	37,703,927			-	37,703,927	204,597,840
18		139,050,786	149,991,171	71,388,484	360,430,441	25,102,000	24,450,000	49,552,000	409,982,441	985,250,406
	o/w MEST Hatrs and Agencies	139,050,786	149,991,171	71,388,484	360,430,441	25,102,000	24,450,000	49,552,000	409,982,441	934,000,406
	o/w Completion of Foundry and Machine Tooling Centre	, ,	, ,	, ,	-	, ,	, ,	-	-	51,250,000
19	Ministry of Energy and Green Transition	302,832,559	150,743,696	114,245,580	567,821,835	-	359,059,946	359,059,946	926,881,781	1,280,905,335
	o/w MoEN Hqtrs and Agencies	<i>302,832,559</i>	<i>150,743,696</i>	114,245,580	567,821,835	-	<i>359,059,946</i>	359,059,946	<i>926,881,781</i>	1,180,905,335
	o/w Rural Electrification				-			-	-	100,000,000

Appendix 4A: MDA Expenditure Allocation (GH¢) – 2025 [Infrastructure Sector – IGF and FGL]

			Retain	ed IGF		Foreig	n Loans and Gran	ts (FLG)	Sub-Total	Grand Total
Sn	Covered Entity	Compensation of Employees	Goods and Services	CAPEX	Sub-Total	G&S	CAPEX	Sub-Total	FGL & IGF	All Funding Sources
	Infrastructure	494,271,225	558,952,894	258,732,459	1,311,956,578	35,045,000	1,056,729,000	1,091,774,000	2,403,730,578	6,093,631,026
20	Ministry of Works, Housing and Water Resources	-	49,381,105	13,649,028	63,030,133	2,445,000	125,510,000	127,955,000	190,985,133	918,093,148
	o/w MoWH Hqtrs and Agencies	-	49,381,105	13,649,028	63,030,133	2,445,000	125,510,000	127,955,000	190,985,133	475,593,148
	o/w Coastal Protection				-			-	-	200,000,000
	o/w Resettlement of Victims of Akosombo Dam Spillage				-			-	-	242,500,000
21	Ministry of Roads and Highways	-	49,406,052	5,356,456	54,762,508	-	784,519,000	784,519,000	839,281,508	3,244,979,700
22	Ministry of Communication, Digital Technology and Innovations	186,858,319	119,207,698	86,616,571	392,682,588	16,300,000	65,200,000	81,500,000	474,182,588	838,685,421
	o/w MoC Hatrs and Agencies	186,858,319	119,207,698	86,616,571	392,682,588	16,300,000	65,200,000	81,500,000	474,182,588	558,685,421
	o/w Rural Telephony				-			-	-	100,000,000
	o/w Digital Youth Village				-			-	-	80,000,000
	o/w CODERS (One Million Coders Programme)				-			-	-	100,000,000
23	Ministry of Transport	307,412,905	340,958,039	153,110,405	801,481,350	16,300,000	81,500,000	97,800,000	899,281,350	1,091,872,757
	o/w MoT Hqtrs and Agencies	307,412,905	340,958,039	<i>153,110,405</i>	801,481,350	16,300,000	81,500,000	97,800,000	899,281,350	971,179,762
	o/w Railways Development				-			-	-	120,692,995

Appendix 4A: MDA Expenditure Allocation (GH¢) – 2025 [Social Sector – IGF and FGL]

endix TA: MDA Expenditure	Allocation	(GII4) Z	023 <u>[</u> 300i	ii Sectoi	IGI allu i	GL			
		Retain	ed IGF		Foreig	n Loans and Grant	s (FLG)	Sub-Total	Grand Total
Covered Entity	Compensation of Employees	Goods and Services	CAPEX	Sub-Total	G&S	CAPEX	Sub-Total FGL	FGL & IGF	All Funding Sources
Social	1,779,523,154	4,459,195,121	1,470,098,350	7,708,816,626	841,906,410	341,258,021	1,183,164,431	8,891,981,057	53,739,880,056
	803,161,825	1,401,310,976			265,266,200	129,358,021	394,624,221	3,379,426,591	31,772,464,382
o/w MoE Hqtrs and Agencies	803,161,825	1,401,310,976	780,329,568	2,984,802,369	265,266,200	129,358,021	394,624,221	3,379,426,591	30,360,572,896
o/w Fxisting Interventions in Education				-			_	-	133,272,486
· · · · · ·				-			-	-	100,000,000
				-			-	-	145,511,700
-,				-			-	-	25,215,596
, ,				-			-	-	207,833,600
o/w Initiatives and Priorities in Education				-			-	-	800,058,104
Ministry of Labour, Jobs, and Employment	82,449,587	79,982,552	85,883,988	248,316,127	68,508,900	-	68,508,900	316,825,027	411,790,495
	-	4,129,890	· · ·	4,129,890	, ,		· · · · ·	4,129,890	65,899,456
National Commission for Civic Education				-			-	-	122,543,664
Ministry of Youth Development and Empowerment	-	10,851,841	7,223,561	18,075,401	-	-	-	18,075,401	642,280,655
	-						-		57,290,05
		, ,	, ,	-			-	-	174,990,598
	-	-	-	-	-	-	-	-	410,000,000
o/w Adwumawura				-			-	-	100,000,000
o/w National Apprenticeship Programme				-			-	-	300,000,000
	893,911,742	2,961,734,165	596,661,234	4,452,307,141	477,161,310	211,900,000	689,061,310	5,141,368,451	17,816,819,638
o/w MoH Hqtrs and Agencies	893,911,742	2,961,734,165	596,661,234	4,452,307,141	477,161,310	211,900,000	689,061,310	5,141,368,451	16,660,900,222
o/w Mental Health				-			-	-	<i>3,145,70</i> 3
o/w Health Infrastructure				-			-	-	200,000,000
o/w e-Health Project				-			-	-	1,250,000
o/w Ghana Psychological Council				-			-	-	<i>565,313</i>
o/w La General Hospital				-			-	-	60,000,000
o/w Nursing Trainee Allowances				-			-	-	770,958,400
o/w Global Fund				-			-	-	100,000,000
o/w Construction of two (2) Nursing Training Colleges				-			-	-	20,000,000
Ministry of Gender, Children and Social Protection	_	1.185.697	_	1.185.697	30,970,000	-	30,970,000	32.155.697	2,891,433,307
	-		-			-			147,518,272
		, ==,===		-	2 2,2 2,720		-	-	953,470,370
				-				-	1,789,609,480
				-			_	-	337,500
,				-			-	-	497,685
				-				-	16,648,460
	Social Ministry of Education	Covered Entity  Compensation of Employees  Social  1,779,523,154  Ministry of Education 9/W MoE Hagtrs and Agencies 9/W Existing Interventions in Education 9/W Construction of Regional STEM Centres 9/W Capitation Grant 9/W WAEC / Exam Fee 9/W Teacher Trainee Alowances 9/W Initiatives and Priorities in Education Ministry of Labour, Jobs, and Employment Ministry of Sports and Recreation National Commission for Civic Education Ministry of Youth Development and Empowerment 9/W National Entreprenuership Programme (NEIP) 9/W Adwurmawura 9/W National Entreprenuership Programme Ministry of Health 9/W Mental Health 9/W Mental Health 9/W Mental Health 9/W Health Infrastructure 9/W e-Health Project 9/W Ghana Psychological Council 9/W La General Hospital 9/W Kussing Trainee Alowances 9/W Gonstruction of two (2) Nursing Training Colleges Ministry of Gender, Children and Social Protection 9/W MGCSOP Hagtrs and Agencies 9/W Livelihood Empowerment Against Poverty 9/W School Feeding Programme 9/W Domestic Violence Fund 9/W Child / Human Trafficking Fund	Covered Entity  Compensation of Employees  Social  1,779,523,154  Ministry of Education o/w MoE Hights and Agencies O/w Existing Interventions in Education o/w Construction of Regional STEM Centres o/w Capitation Grant o/w WAEC / Exam Fee o/w Initiatives and Priorites in Education Ministry of Labour, Jobs, and Employment Ministry of Sports and Recreation National Commission for Civic Education Ministry of Youth Development and Empowerment o/w Mational Entreprenuership Programme (NEIP) o/w Advurnawura o/w National Apprenticeship Programme Ministry of Health o/w MoH Hights and Agencies o/w Health Infrastructure o/w Health Infrastructure o/w Health Project o/w Ghana Psychological Council o/w La General Hospital o/w Moscop Hights and Agencies o/w Ghana Psychological Council o/w La General Hospital o/w Construction of two (2) Nursing Training Coleges Ministry of Gender, Children and Social Protection o/w McCSoP Highs and Agencies o/w Document Ministry of Gender, Children and Social Protection o/w Livelhood Empowerment Against Poverty o/w School Feeding Programme o/w Document Traificking Fund o/w Child / Human Trafficking Fund	Covered Entity   Compensation of Employees   CAPEX	Covered Entity   Compensation of Employees	Retained IGF   Foreign   Cowpensation of Employees   Capex   Sub-Total   C& S	Compensation of Employees   Services   CAPEX   Sub-Total   G & S   CAPEX	Covered Entity   Compensation of Employees   Services   CAPEX   Sub-Total   G&S   CAPEX   Sub-	Retained IGF   Foreign Loans and Gramts (FLG)   Sub-Total

Appendix 4A: MDA Expenditure Allocation (GH¢) – 2025 [Public Safety Sector – IGF and FGL]

<u> </u>	appendix 4Ai FIDA Expenditure Anocation (GIT4) 2025 [i abile 5ai					tor und r				
			Retail	ned IGF		Foreig	n Loans and Grants	(FLG)	Sub-Total	Grand Total
Sn	Covered Entity	Compensation of Employees	Goods and Services	CAPEX	Sub-Total	G&S	CAPEX	Sub-Total FGL	FGL & IGF	All Funding Sources
	Public Safety	57,184,836	514,873,085	75,935,754	647,993,675	-	-	-	647,993,675	18,738,825,265
	Office of the Attorney-General and Ministry of									
32	Justice	15,511,512	101,642,216	52,594,558	169,748,287	-	-	-	169,748,287	436,756,971
	o/w MoJ Hqtrs and Agencies	15,511,512	<i>36,453,238</i>	<i>16,068,794</i>	68,033,544			-	68,033,544	335,042,229
	o/w Office of the Registrar of Companies		<i>65,188,979</i>	<i>36,525,764</i>	<i>101,714,743</i>			-	<i>101,714,743</i>	<i>101,714,743</i>
33	Office of the Legal Aid Commission	-	158,696	-	158,696			-	158,696	40,260,520
34	Ministry of Defence	-	40,550,563	-	40,550,563	-	-	-	40,550,563	6,371,467,598
	o/w MoD Hatrs and Agencies	-	40,550,563	-	40,550,563			-	40,550,563	6,258,967,598
	o/w Construction of Forward Operating Base/ Northern									
	Border Security				-			-	<del>-</del>	100,000,000
	o/w Defence Advisory Services				-			-	-	12,500,000
	Commission on Human Rights and Administrative									
35	Justice				-			-	-	94,106,363
36	Judicial Service	20,034,161	22,896,184	14,310,115	57,240,460	-	-	-	57,240,460	918,611,273
	o/w Judicial Service Hqtrs and Agencies	20,034,161	22,896,184	14,310,115	57,240,460			-	57,240,460	775,234,944
	o/w Judiciary				-			-	-	143,376,329
37	Ministry of the Interior	21,639,162	349,625,427	9,031,081	380,295,670	-	-	-	380,295,670	10,730,872,251
	o/w Ministry of the Interior	21,639,162	349,625,427	9,031,081	380,295,670	-	-	-	380,295,670	10,701,765,009
	o/w National Identification Authority				-			-	-	29,107,242
38	Office of the Special Prosecutor				-			-	-	146,750,289
	Sub-Total MDAs	3,142,012,919	7,815,145,419	2,458,990,365	13,416,148,703	3,358,566,508	3,793,668,145	7,152,234,653	20,568,383,357	102,135,576,466

Appendix 4A: MDA Expenditure Allocation (GH¢) – 2025 [Multi-Sectoral Sector – IGF and FGL]

		Retaine	ed IGF		Foreig	n Loans and Gran	ts (FLG)	Sub-Total	011 0	Grand Total
Sn Covered Entity	Compensation of Employees	Goods and Services	CAPEX	Sub-Total	G&S	CAPEX	Sub-Total	FGL & IGF	Other Government Obligations	All Funding Sources
Multi-Sectoral	72,287,444	84,335,351	-	156,622,796	428,242,581	4,075,000,000	4,503,242,581	4,659,865,376	157,688,663,845	188,835,635,968
39 General Government Services	-	-	-	-	-	-	-	-	-	3,592,754,668
o/w Other General Government Services Expenditures				-			-	-		2,326,511,284
o/w Project Development Facility				-			-	-		5,000,000
o/w Millenium Development Authority				-			-	-		100,000,000
o/w Judgement Debt				-			-	-		661,243,384
o/w Land Compensation				-			-	-		500,000,000
40 Big Push CAPEX	-	-	-	-	-	-	-	-	-	13,852,649,522
o/w ABFA				-			-	-		8,889,902,678
o/w Mineral Royalties				-			-	-		4,962,746,843
41 Foreign Loans and Grants				-	428,242,581	4,075,000,000	4,503,242,581	4,503,242,581		4,503,242,581
42 Subscription				-			-	-		158,914,788
43 Contingency	-	-	-	-	-	-	-	-	-	439,963,129
44 Pensions				-			-	-		3,055,238,642
45 Gratuities				-			-	-		954,762,076
46 Social Security				-			-	-		4,432,823,923
47 Interest Payments				-			-	-	64,163,490,789	64,163,490,789
48 Subsidies on Petroleum products				-			-	-	342,028,321	342,028,321
49 National Health Fund	72,287,444	84,335,351	-	156.622.796			-	156,622,796	9,764,972,288	9,921,595,083
50 Education Trust Fund	, =,=0,, , , , ,	0.,000,001		-			_	-	8,571,909,122	8,571,909,122
51 Road Fund				-			_	-	2,814,916,075	2,814,916,075
52 Energy Fund				-			_	-	32,142,088	32,142,088
53 Dist. Ass. Common Fund				-	-		_	-	7,576,230,255	7,576,230,255
o/w ABFA				-			-		467,889,615	467,889,615
54 Transfer to the National Oil Company from Oil Revenue				-			-	-	3,146,011,215	3,146,011,215
55 Other Earmarked Funds				_			_		8,988,516,019	8,988,516,019
56 Social Benefits	_	-	-	_		-	-		3,236,991,550	3,236,991,550
o/w Lifeline Consumers of Electricity				-			-		50,000,000	50,000,000
o/w Transfers for Social Protection (LEAP)				_			_		3,186,991,550	3,186,991,550
57 Other Expenditures	_	-		-		_	-	-	30,044,568,789	30,044,568,789
ESLA Transfers				-			-	-	1,465,888,175	1,465,888,175
Energy Sector Payment Shortfalls				-			-		28,128,680,614	28,128,680,614
Finsec & Others				-			-		450,000,000	450,000,000
58 Clearance of Arrears				-					13,067,587,487	13,067,587,487
59 Amortisation				-		-	-	<u> </u>	9,126,291,396	9,126,291,396
GRAND TOTAL	2 244 200 262	7,899,480,771	2 450 000 265	42 572 774 400	2 706 000 000	7 000 000 445	- 44 CEE 433 004	25,228,248,733	, , ,	

Appendix 4A: MDA Expenditure Allocation (GH¢) – 2025 [Administration Sector – Summary]

	endix 4A: MDA Expenditure Allocation (G	Compensation of Employees	Goods & Services	САРЕХ	7.2		
Sn	Covered Entity	GoG	GoG	GoG	IGF	Foreign Loans & Grants	Grand Total
	Administration	9,021,992,920	1,658,201,368	636,477,062	1,414,282,613	2,828,602,212	15,559,556,175
1	Office of Government Machinery	2,711,100,839	847,964,846	269,755,853	296,026,247	-	4,124,847,785
	o/w OGM Hatrs and Agencies	2,711,100,839	283,937,234	100,000,000	296,026,247	-	3,391,064,320
	o/w Council of State	-	5,223,796	-	-	-	5,223,796
	o/w National Security	-	550,000,000	99,755,853	-	-	<i>649,755,853</i>
	o/w Research Department	-	50,000,000	20,000,000	-	-	70,000,000
	o/w Government Communication	-	8,803,815	70,000,000	-	-	<i>78,803,815</i>
2	Office of the Head of Civil Service	56,157,436	6,339,871	5,000,000	8,807,490	-	76,304,797
3	Parliament of Ghana	584,569,511	450,000,000	80,000,000	-	1,630,000	1,116,199,511
4	Audit Service	710,735,897	83,780,978	38,962,990	-	4,890,000	838,369,865
5	Public Services Commission	11,760,357	3,155,150	5,000,000	62,810	1,630,000	21,608,317
	Electoral Commission	101,000,003	73,725,544	2,653,679	267,820	-	177,647,045
	Ministry of Foreign Affairs	1,162,486,887	12,033,950	10,334,128	301,344,812	-	1,486,199,777
8	Ministry of Finance	942,102,324	122,011,900	67,470,412	785,842,734	1,699,275,000	3,616,702,370
	o/w MoF Hqtrs and Agencies	942,102,324	<i>45,105,875</i>	61,470,412	<i>785,842,734</i>	1,699,275,000	3,533,796,346
	o/w Public Interest and Accountability Committee	-	4,637,845	-	-	-	4,637,845
	o/w Seed Capital - Women's Development Bank	-	51,268,180	-	-	-	51,268,180
	o/w State Interests and Governance Authority	-	15,000,000	-	-	-	15,000,000
	o/w Internal Audit Agency	-	6,000,000	6,000,000	-	-	12,000,000
9	Ministry of Local Government, Chieftaincy and Religious Affairs	2,708,564,957	48,643,585	147,300,000	21,930,700	1,117,917,213	4,044,356,455
	o/w MLGDRD Hqtrs and Agencies	2,708,564,957	9,124,853	75,800,000	21,930,700	1,117,917,213	3,933,337,723
	o/w Local Government Service (incl. RCCs and MMDAs)	-	26,297,837	30,000,000	-	-	56,297,837
	o/w Chieftaincy and Religious Affairs	-	12,351,788	24,000,000	-	-	36,351,788
	o/w Sanitation	-	869,106	17,500,000	-	-	18,369,106
10	National Media Commission	7,668,348	3,000,000	5,000,000	-	-	15,668,348
11	National Development Planning Commission	9,904,484	5,125,000	5,000,000	-	3,260,000	23,289,484
12	Right to Information Commission	15,941,876	2,420,545	-	-	-	18,362,421

**Appendix 4A: MDA Expenditure Allocation (GH¢) – 2025 [Economic Sector – Summary]** 

	endix 4A: MDA Expenditure Anocat	Compensation of Employees	Goods & Services	САРЕХ		Foreign Loans & Grants  2,048,694,009 1,298,857,863 1,298,857,863 285,250,000 285,250,000 55,974,200 49,552,000 49,552,000 359,059,946	
Sn	Covered Entity	GoG	GoG	GoG	IGF	_	Grand Total
	Economic	1,437,829,013	1,044,891,478	1,139,170,233	2,333,099,211	2,048,694,009	8,003,683,944
13	Ministry of Food and Agriculture	226,613,455	844,776,265	505,000,000	29,657,398	1,298,857,863	2,904,904,981
	o/w MoFA Hatrs and Agencies	<i>226,613,455</i>	25,387,967	400,000,000	29,657,398	1,298,857,863	1,980,516,682
	o/w Initiatives and Priorities under Agric	-	819,388,299	105,000,000	-	-	924,388,299
14	Ministry of Fisheries and Aquaculture Development	34,955,746	5,003,714	100,000,000	124,121,953	-	264,081,412
	o/w MoFAD Hqtrs and Agencies	34,955,746	3,101,214	20,000,000	124,121,953	-	<i>182,178,912</i>
	o/w Anomabo Fisheries College	-	1,902,500	80,000,000	-	-	81,902,500
15	Ministry of Lands and Natural Resources	469,698,051	110,943,501	65,140,060	886,418,027	285,250,000	1,817,449,639
	o/w MLNR Hqtrs and Agencies	469,698,051	20,583,501	5,140,060	886,418,027	285,250,000	1,667,089,639
	o/w Anti-Galamsey Operations	-	40,360,000	10,000,000	-	-	50,360,000
	o/w Make Ghana Green Project (T4L Policy)	-	20,000,000	50,000,000	-	-	70,000,000
	o/w Alternative Livelihood Project (T4L Policy)	-	30,000,000	-	-	-	30,000,000
16		130,400,894	25,173,606	8,000,000	326,945,630	55,974,200	546,494,331
	o/w MoTI Hqtrs and Agencies	130,400,894	3,898,606	8,000,000	326,945,630	55,974,200	525,219,331
	o/w Africa Continental Free Trade Area Secretariat						
	(AfCFTA)	-	1,275,000	-	-	-	1,275,000
	o/w Greater Kumasi		20,000,000	-	-	-	20,000,000
17	Ministry of Tourism, Culture and Creative Arts	108,363,740	7,500,000	51,030,173	37,703,927	-	204,597,840
18		452,445,220	12,822,745	110,000,000	360,430,441	49,552,000	985,250,406
	o/w MEST Hqtrs and Agencies	452,445,220	11,572,745	60,000,000	360,430,441	49,552,000	934,000,406
	o/w Completion of Foundry and Machine Tooling Centre	-	1,250,000	50,000,000	-	<u>-</u>	51,250,000
19	Ministry of Energy and Green Transition	15,351,908	38,671,646	300,000,000	567,821,835	359,059,946	1,280,905,335
	o/w MoEN Hqtrs and Agencies	15,351,908	38,671,646	200,000,000	567,821,835	359,059,946	1,180,905,335
	o/w Rural Electrification	-	-	100,000,000	-	-	100,000,000

**Appendix 4A: MDA Expenditure Allocation (GH¢) – 2025 [Infrastructure Sector – Summary]** 

		_ 1/			. / 4		
		Compensation of Employees	Goods & Services	САРЕХ			
Sn	Covered Entity	GoG	GoG	GoG	IGF	Foreign Loans & Grants	Grand Total
	Infrastructure	284,367,768	95,386,751	3,310,145,929	1,311,956,578	1,091,774,000	6,093,631,026
20	Ministry of Works, Housing and Water Resources	67,363,021	8,244,994	651,500,000	63,030,133	127,955,000	918,093,148
	o/w MoWH Hqtrs and Agencies	67,363,021	5,744,994	211,500,000	63,030,133	127,955,000	475,593,148
	o/w Coastal Protection	-	-	200,000,000	-	-	200,000,000
	o/w Resettlement of Victims of Akosombo Dam Spillage	-	2,500,000	240,000,000	-	-	242,500,000
21	Ministry of Roads and Highways	126,872,669	3,693,419	2,275,132,105	54,762,508	784,519,000	3,244,979,700
22	Ministry of Communication, Digital Technology and Innovations	64,113,630	80,389,203	220,000,000	392,682,588	81,500,000	838,685,421
	o/w MoC Hqtrs and Agencies	64,113,630	20,389,203	-	392,682,588	81,500,000	<i>558,685,421</i>
	o/w Rural Telephony	-	-	100,000,000	-	-	100,000,000
	o/w Digital Youth Village	-	-	80,000,000	-	-	80,000,000
	o/w CODERS (One Million Coders Programme)	-	60,000,000	40,000,000	-	-	100,000,000
23	Ministry of Transport	26,018,448	3,059,135	163,513,824	801,481,350	97,800,000	1,091,872,757
	o/w MoT Hqtrs and Agencies	26,018,448	2,366,140	43,513,824	801,481,350	97,800,000	971,179,762
	o/w Railways Development	-	692,995	120,000,000	-	-	120,692,995

**Appendix 4A: MDA Expenditure Allocation (GH¢) – 2025 [Social Sector – Summary]** 

ТРР	endix 4A. MDA Expenditure Anocat	Compensation of Employees	Goods & Services	САРЕХ	7.		
Sn	Covered Entity	GoG	GoG	GoG	IGF	Foreign Loans & Grants	Grand Total
	Social	39,751,371,152	4,602,027,947	494,499,900	7,708,816,626	1,183,164,431	53,739,880,056
24	Ministry of Education	27,149,518,449	1,123,519,342	120,000,000	2,984,802,369	394,624,221	31,772,464,382
	o/w MoE Hqtrs and Agencies	26,941,684,849	19,461,456	20,000,000	2,984,802,369	394,624,221	<i>30,360,572,896</i>
	o/w Existing Interventions in Education	-	133,272,486	-	-	-	133,272,486
	o/w Construction of Regional STEM Centres	-	-	100,000,000	-	-	100,000,000
	o/w Capitation Grant	-	145,511,700	-	-	-	145,511,700
	o/w WAEC / Exam Fee	-	25,215,596	-	-	-	25,215,596
	o/w Teacher Trainee Allowances	207,833,600	, , , , , , , , , , , , , , , , , , ,	-	-	-	207,833,600
	o/w Initiatives and Priorities in Education	, , , , , , , , , , , , , , , , , , ,	800,058,104	-	-	-	800,058,104
25	Ministry of Labour, Jobs, and Employment	77,335,717	17,629,751	-	248,316,127	68,508,900	411,790,495
26	Ministry of Sports and Recreation	36,989,566	24,780,000	-	4,129,890	-	65,899,456
27	National Commission for Civic Education	118,907,015	3,636,649	-	-	-	122,543,664
28	Ministry of Youth Development and Empowerment	38,014,656	526,190,598	60,000,000	18,075,401	-	642,280,655
	o/w MoYDE Hatrs and Agencies	38,014,656	1,200,000		18,075,401	-	57,290,057
	o/w Scholarship Secretariat	, , , , , , , , , , , , , , , , , , ,	174,990,598	-	-	-	174,990,598
	o/w National Entreprenuership Programme (NEIP)	-	350,000,000	60,000,000	-	-	410,000,000
	o/w Adwumawura	-	80,000,000	20,000,000	-	-	100,000,000
	o/w National Apprenticeship Programme	-	260,000,000	40,000,000	-	-	300,000,000
29	Ministry of Health	12,207,545,744	157,632,543	310,272,900	4,452,307,141	689,061,310	17,816,819,638
	o/w MoH Hqtrs and Agencies	11,436,587,344	<i>52,671,527</i>	30,272,900	4,452,307,141	689,061,310	16,660,900,222
	o/w Mental Health	-	<i>3,145,703</i>	-	-	-	<i>3,145,70</i> 3
	o/w Health Infrastructure	-	-	200,000,000	-	-	200,000,000
	o/w e-Health Project	-	1,250,000	-	-	-	1,250,000
	o/w Ghana Psychological Council	-	565,313	-	-	-	<i>565,313</i>
	o/w La General Hospital	-	-	60,000,000	-	-	60,000,000
	o/w Nursing Trainee Allowances	770,958,400	-	-	-	-	770,958,400
	o/w Global Fund	-	100,000,000	-	-	-	100,000,000
	o/w Construction of two (2) Nursing Training Colleges	-	-	20,000,000	-	-	20,000,000
30		111,788,273	2,745,889,337	1,600,000	1,185,697	30,970,000	2,891,433,307
	o/w MGCSoP Hatrs and Agencies	111,788,273	3,574,302	-	1,185,697	30,970,000	147,518,272
	o/w Livelihood Empowerment Against Poverty	-	953,470,370	_	-	-	953,470,370
	o/w School Feeding Programme	-	1,788,009,480	1,600,000	-	-	1,789,609,480
	o/w Domestic Violence Fund	-	337,500	-	-	-	337,500
	o/w Child / Human Trafficking Fund	-	497,685	-	-	-	497,685
31	National Labour Commission	11,271,732	2,749,728	2,627,000	-	-	16,648,460

Appendix 4A: MDA Expenditure Allocation (GH¢) – 2025 [Public Safety Sector – Summary]

	Endix 4A. MDA Expenditure Anocat	Compensation of Employees	Goods & Services	CAPEX	/ <u>-</u>		
Sn	Covered Entity	GoG	GoG	GoG	IGF	Foreign Loans & Grants	Grand Total
	Public Safety	16,701,730,266	876,853,588	512,247,737	647,993,675	-	18,738,825,265
	Office of the Attorney-General and Ministry of						
32	Justice	222,008,685	25,000,000	20,000,000	169,748,287	-	436,756,971
	o/w MoJ Hqtrs and Agencies	222,008,685	25,000,000	20,000,000	<i>68,033,544</i>	-	<i>335,042,229</i>
	o/w Office of the Registrar of Companies	-	-	-	<i>101,714,743</i>	-	<i>101,714,743</i>
33	Office of the Legal Aid Commission	30,751,455	4,006,550	5,343,819	158,696	-	40,260,520
34	Ministry of Defence	5,691,168,726	379,748,309	260,000,000	40,550,563	-	6,371,467,598
	o/w MoD Hqtrs and Agencies	5,691,168,726	<i>367,248,309</i>	160,000,000	<i>40,550,563</i>	-	<i>6,258,967,598</i>
	o/w Construction of Forward Operating Base/ Northern						
	Border Security	-	-	100,000,000	-	-	100,000,000
	o/w Defence Advisory Services	-	12,500,000	-	-	-	12,500,000
	Commission on Human Rights and Administrative						
35	Justice	69,436,508	8,682,759	15,987,096	-	-	94,106,363
36	Judicial Service	676,560,833	95,018,329	89,791,651	57,240,460	-	918,611,273
	o/w Judicial Service Hqtrs and Agencies	676,560,833	21,642,000	<i>19,791,651</i>	<i>57,240,460</i>	-	<i>775,234,944</i>
	o/w Judiciary	-	73,376,329	70,000,000	-	-	<i>143,376,329</i>
37	Ministry of the Interior	9,939,964,121	309,487,290	101,125,170	380,295,670	-	10,730,872,251
	o/w Ministry of the Interior	9,939,964,121	301,505,218	80,000,000	<i>380,295,670</i>	-	<i>10,701,765,009</i>
	o/w National Identification Authority	-	7,982,072	21,125,170	-	-	<i>29,107,242</i>
38	Office of the Special Prosecutor	71,839,938	54,910,351	20,000,000	-	-	146,750,289
	Sub-Total MDAs	67,197,291,119	8,277,361,131	6,092,540,860	13,416,148,703	7,152,234,653	102,135,576,466

Appendix 4A: MDA Expenditure Allocation (GH¢) – 2025 [Multi-Sectoral Sector – Summary]

	·	Compensation of Employees	Goods & Services	CAPEX		/3	Other Government	
Sn	Covered Entity	GoG	GoG	GoG	IGF	Foreign Loans & Grants	Obligations	Grand Total
	Multi-Sectoral	9,442,824,641	1,880,702,026	15,163,580,080	156,622,796	4,503,242,581	157,688,663,845	188,835,635,968
39	General Government Services	1,000,000,000	1,558,867,900	1,033,886,768	-	-	-	3,592,754,668
	o/w Other General Government Services Expenditures	1,000,000,000	743,867,900	582,643,384	-	-	-	2,326,511,284
	o/w Project Development Facility	-	5,000,000	-	-	-	-	5,000,000
	o/w Millenium Development Authority	-	50,000,000	50,000,000	-	-	-	100,000,000
	o/w Judgement Debt	-	460,000,000	201,243,384	-	-	-	661,243,384
	o/w Land Compensation	-	300,000,000	200,000,000	-	-	-	500,000,000
40	Big Push CAPEX	-	-	13,852,649,522	-	-	-	13,852,649,522
	o/w ABFA	-	-	8,889,902,678	-	-	-	8,889,902,678
	o/w Mineral Royalties	-	-	4,962,746,843	-	-	-	4,962,746,843
41	Foreign Loans and Grants	-	-	, , , , , , , , , , , , , , , , , , ,	-	4,503,242,581	-	4,503,242,581
42	Subscription	-	158,914,788	-	-	-	-	158,914,788
43	Contingency	-	162,919,338	277,043,791	-	-	-	439,963,129
	Pensions	3,055,238,642	, , , , <sub>-</sub>		-	-	-	3,055,238,642
	Gratuities	954,762,076	-	-	-	-	-	954,762,076
46	Social Security	4,432,823,923	-	-	-	-	-	4,432,823,923
	Interest Payments	-	-	-	-	-	64,163,490,789	64,163,490,789
	Subsidies on Petroleum products	-	-	-	-	-	342,028,321	342,028,321
	National Health Fund	-	-	-	156,622,796	-	9,764,972,288	9,921,595,083
50	Education Trust Fund	-	-	-	-	-	8,571,909,122	8,571,909,122
51	Road Fund	-	-	-	-	-	2,814,916,075	2,814,916,075
	Energy Fund	-	-	-	-	-	32,142,088	32,142,088
	Dist. Ass. Common Fund	_	_	-	-	_	7,576,230,255	7,576,230,255
	o/w ABFA	_	-	-	-	_	467,889,615	467,889,615
54	Transfer to the National Oil Company from Oil Revenue	_	_	-	_	_	3,146,011,215	3,146,011,215
	Other Earmarked Funds	_	_	-	-	_	8,988,516,019	8,988,516,019
	Social Benefits	_	_	-	_	_	3,236,991,550	3,236,991,550
	o/w Lifeline Consumers of Electricity	_	-	_	_	_	50,000,000	50,000,000
	o/w Transfers for Social Protection (LEAP)	-	-	-		-	3,186,991,550	3,186,991,550
57	Other Expenditures	-	-	_		_	30,044,568,789	30,044,568,789
	ESLA Transfers	_	-	-	-	-	1,465,888,175	1,465,888,175
	Energy Sector Payment Shortfalls	_	-	-		-	28,128,680,614	28,128,680,614
	Finsec & Others						450,000,000	450,000,000
58	Clearance of Arrears	_	_	_		_	13,067,587,487	13,067,587,487
	Amortisation	_	_	_		_	9,126,291,396	9,126,291,396
33	GRAND TOTAL	76,640,115,760	10,158,063,156	21,256,120,940	13,572,771,499		157,688,663,845	

Appendix 4B: MDA Expenditure Allocation (GH¢) – 2026

Sn	Covered Entity	Compensation of	Goods & Services	САРЕХ	IGF	Foreign Loans &	Grand Total
		Employees				Grants	
	Administration	10,555,731,716	2,089,333,723	1,412,979,077	1,813,934,705	1,361,627,386	17,233,606,608
1	Office of Government Machinery	3,171,987,982	1,068,435,706	598,857,994	550,070,250	-	5,389,351,932
	o/w OGM Hatrs and Agencies	3,171,987,982	357,760,915	222,000,000	550,070,250		4,301,819,147
	o/w Council of State	-	6,581,983	-			6,581,983
	o/w National Security	-	693,000,000	221,457,994			914,457,994
	o/w Research Department	-	63,000,000	44,400,000			107,400,000
	o/w Government Communication	-	11,092,807	155,400,000			166,492,807
2	Office of the Head of Civil Service	65,704,200	7,988,237	11,100,000	9,463,890		94,256,327
3	Parliament of Ghana	683,946,328	567,000,000	177,600,000		1,630,000	1,430,176,328
4	Audit Service	831,561,000	105,564,032	86,497,838		14,450,000	1,038,072,870
	Public Services Commission	13,759,618	3,975,489	11,100,000	65,950	5,150,000	34,051,057
	Electoral Commission	118,170,004	92,894,185	5,891,166	275,500		217,230,855
	Ministry of Foreign Affairs	1,360,109,657	15,162,777	22,941,765	482,474,328		1,880,688,527
8	Ministry of Finance	1,102,259,720	153,734,993	149,784,315	745,857,437	994,213,057	3,145,849,522
	o/w MoF Hqtrs and Agencies	1,102,259,720	56,833,403	136,464,315	745,857,437	994,213,057	<i>3,035,627,931</i>
	o/w Public Interest and Accountability Committee		5,843,685	-			<i>5,843,685</i>
	o/w Seed Capital - Women's Development Bank		64,597,906	-			64,597,906
	o/w State Interests and Governance Authority		18,900,000	-			18,900,000
	o/w Internal Audit Agency		7,560,000	13,320,000			20,880,000
9	Ministry of Local Government, Chieftaincy and Religious Affairs	3,169,021,000	61,290,917	327,006,000	25,727,350	329,884,328	3,912,929,595
	o/w MLGDRD Hqtrs and Agencies	3,169,021,000	11,497,315	168,276,000	<i>25,727,350</i>	329,884,328	3,704,405,993
	o/w Local Government Service (incl. RCCs and MMDAs)		33,135,275	66,600,000			99,735,275
	o/w Chieftaincy and Religious Affairs		<i>15,563,253</i>	53,280,000			<i>68,843,253</i>
	o/w Sanitation		1,095,074	38,850,000			39,945,074
10	National Media Commission	8,971,967	3,780,000	11,100,000			23,851,967
11	National Development Planning Commission	11,588,246	6,457,500	11,100,000		16,300,000	45,445,746
	Right to Information Commission	18,651,995	3,049,887	-			21,701,882

**Appendix 4B: MDA Expenditure Allocation (GH¢) – 2026 [Economic Sector – Summary]** 

App	endix 46: MDA Expenditure Allocation	οιι ( <b>G</b> ΓΙ <del></del> φ) – 20	ZO [Economic	Sector Sum	iliai y j		
Sn	Covered Entity	Compensation of Employees	Goods & Services	САРЕХ	IGF	Foreign Loans & Grants	Grand Total
	Economic	1,682,259,946	1,316,563,262	2,528,957,917	3,023,046,434	1,402,934,843	9,953,762,402
13	Ministry of Food and Agriculture	265,137,742	1,064,418,094	1,121,100,000	32,330,688	710,200,000	3,193,186,524
	o/w MoFA Hqtrs and Agencies	<i>265,137,742</i>	31,988,838	888,000,000	32,330,688	710,200,000	1,927,657,268
	o/w Initiatives and Priorities under Agric		1,032,429,256	233,100,000			1,265,529,256
14	Ministry of Fisheries and Aquaculture Development	40,898,223	6,304,680	222,000,000	124,789,997	-	393,992,899
	o/w MoFAD Hqtrs and Agencies	40,898,223	3,907,530	44,400,000	124,789,997		213,995,749
	o/w Anomabo Fisheries College		2,397,150	177,600,000			179,997,150
15	Ministry of Lands and Natural Resources	549,546,719	139,788,811	144,610,933	1,202,768,179	289,000,000	2,325,714,643
	o/w MLNR Hqtrs and Agencies	549,546,719	25,935,211	11,410,933	1,202,768,179	289,000,000	2,078,661,043
	o/w Anti-Galamsey Operations		50,853,600	22,200,000			<i>73,053,600</i>
	o/w Make Ghana Green Project (T4L Policy)		25,200,000	111,000,000			136,200,000
	o/w Alternative Livelihood Project (T4L Policy)		37,800,000	-			37,800,000
16	Ministry of Trade, Agribusiness and Industry	152,569,046	31,718,744	17,760,000	347,551,556	240,734,843	790,334,190
	o/w MoTI Hqtrs and Agencies	152,569,046	4,912,244	17,760,000	347,551,556	240,734,843	763,527,690
	o/w Africa Continental Free Trade Area Secretariat						
	(AfCFTA)		1,606,500	-			1,606,500
	o/w Greater Kumasi		25,200,000	-			25,200,000
17	Ministry of Tourism, Culture and Creative Arts	126,785,576	9,450,000	113,286,984	38,264,726		287,787,286
18	Ministry of Environment, Science and Technology	529,360,907	16,156,659	244,200,000	411,669,360	163,000,000	1,364,386,926
	o/w MEST Hqtrs and Agencies	529,360,907	14,581,659	133,200,000	411,669,360	163,000,000	1,251,811,926
	o/w Completion of Foundry and Machine Tooling Centre		1,575,000	111,000,000			112,575,000
19	Ministry of Energy and Green Transition	17,961,732	48,726,274	666,000,000	865,671,929	-	1,598,359,935
	o/w MoEN Hqtrs and Agencies	17,961,732	48,726,274	444,000,000	865,671,929		1,376,359,935
	o/w Rural Electrification	,	-	222,000,000	. ,		222,000,000

**Appendix 4B: MDA Expenditure Allocation (GH¢) – 2026[Infrastructure Sector – Summary]** 

Sn	Covered Entity	Compensation of Employees	Goods & Services	САРЕХ	IGF	Foreign Loans & Grants	Grand Total
	Infrastructure	332,710,289	120,187,306	7,348,523,962	1,884,246,398	904,000,000	10,589,667,954
20	Ministry of Works, Housing and Water Resources	78,814,735	10,388,692	1,446,330,000	120,429,303	244,500,000	1,900,462,730
	o/w MoWH Hatrs and Agencies	78,814,735	7,238,692	469,530,000	120,429,303	244,500,000	920,512,730
	o/w Coastal Protection		-	444,000,000			444,000,000
	o/w Resettlement of Victims of Akosombo Dam Spillage		3,150,000	532,800,000			535,950,000
21	Ministry of Roads and Highways	148,441,022	4,653,707	5,050,793,273	75,070,313	326,000,000	5,604,958,315
22	Ministry of Communication, Digital Technology and Innovations	75,012,947	101,290,396	488,400,000	608,139,172	333,500,000	1,606,342,516
	o/w MoC Hqtrs and Agencies	75,012,947	25,690,396	-	608,139,172	333,500,000	<i>1,042,342,516</i>
	o/w Rural Telephony		-	222,000,000			222,000,000
	o/w Digital Youth Village		-	177,600,000			177,600,000
	o/w CODERS (One Million Coders Programme)		75,600,000	88,800,000			164,400,000
23	Ministry of Transport	30,441,585	3,854,510	363,000,689	1,080,607,610	-	1,477,904,393
	o/w MoT Hqtrs and Agencies	30,441,585	2,981,337	96,600,689	1,080,607,610		1,210,631,220
	o/w Railways Development		873,173	266,400,000			267,273,173

**Appendix 4B: MDA Expenditure Allocation (GH¢) – 2026 [Social Sector – Summary]** 

Sn	Covered Entity	Compensation of Employees	Goods & Services	САРЕХ	IGF	Foreign Loans & Grants	Grand Total
	Social	46,509,104,247	5,839,036,565	1,097,789,778	10,449,447,874	602,391,600	64,497,770,063
24	Ministry of Education	31,764,936,585	1,399,628,084	266,400,000	3,573,009,030	263,400,000	37,267,373,700
	o/w MoE Hqtrs and Agencies	31,764,936,585	24,521,435	44,400,000	3,573,009,030	263,400,000	<i>35,670,267,050</i>
	o/w Existing Interventions in Education		167,923,332	-			167,923,332
	o/w Construction of Regional STEM Centres		-	222,000,000			222,000,000
	o/w Capitation Grant		167,338,455	-			167,338,455
	o/w WAEC / Exam Fee		31,771,651	-			31,771,651
	o/w Teacher Trainee Allowances		-	-			-
	o/w Initiatives and Priorities in Education		1,008,073,211	-			1,008,073,211
25	Ministry of Labour, Jobs, and Employment	90,482,789	22,213,486	-	297,359,992	31,491,600	441,547,867
26	Ministry of Sports and Recreation	43,277,792	31,222,800	-	4,745,375		79,245,967
27	National Commission for Civic Education	139,121,208	4,582,178	-	-		143,703,386
28	Ministry of Youth Development and Empowerment	44,477,147	651,535,351	133,200,000	19,479,526	-	848,692,024
	o/w MoYDE Hqtrs and Agencies	44,477,147	1,512,000	-	19,479,526		65,468,674
	o/w Scholarship Secretariat		220,488,153	-			220,488,153
	o/w National Entreprenuership Programme (NEIP)	-	429,535,198	133,200,000	-	-	<i>562,735,197</i>
	o/w Adwumawura		100,800,000	44,400,000			145,200,000
	o/w National Apprenticeship Programme		316,135,198	88,800,000			404,935,198
29	Ministry of Health	14,282,828,521	198,617,004	688,805,838	6,553,449,652	307,500,000	22,031,201,015
	o/w MoH Hqtrs and Agencies	<i>14,282,828,521</i>	66,366,124	<i>67,205,838</i>	<i>6,553,449,652</i>	307,500,000	21,277,350,135
	o/w Mental Health		3,963,586	-			3,963,586
	o/w Health Infrastructure		-	444,000,000			444,000,000
	o/w e-Health Project		1,575,000	-			1,575,000
	o/w Ghana Psychological Council		712,294	-			712,294
	o/w La General Hospital		-	133,200,000			133,200,000
	o/w Nursing Trainee Allowances		-	-			-
	o/w Global Fund		126,000,000	-			126,000,000
	o/w Construction of two (2) Nursing Training Colleges		-	44,400,000			44,400,000
30	Ministry of Gender, Children and Social Protection	130,792,279	3,527,773,005	3,552,000	1,404,298	-	3,663,521,583
	o/w MGCSoP Hqtrs and Agencies	130,792,279	4,503,621	-	1,404,298		136,700,198
	o/w Livelihood Empowerment Against Poverty	. ,	1,144,164,444	-	, ,		1,144,164,444
	o/w School Feeding Programme		2,378,052,608	3,552,000			2,381,604,608
	o/w Domestic Violence Fund		425,250	-			425,250
	o/w Child / Human Trafficking Fund		627,083	-			627,083
31	National Labour Commission	13,187,926	3,464,657	5,831,940			22,484,523

Appendix 4B: MDA Expenditure Allocation (GH¢) – 2026 [Public Safety Sector – Summary]

Sn	Covered Entity	Compensation of Employees	Goods & Services	САРЕХ	IGF	Foreign Loans & Grants	Grand Total
	Public Safety	19,541,024,411	1,104,835,521	1,137,189,975	760,736,147	-	22,543,786,054
	Office of the Attorney-General and Ministry of						
32	Justice	259,750,161	31,500,000	44,400,000	258,886,073	-	594,536,234
	o/w MoJ Hqtrs and Agencies	259,750,161	31,500,000	44,400,000	<i>78,429,753</i>		414,079,914
	o/w Office of the Registrar of Companies		-	-	180,456,320		180,456,320
33	Office of the Legal Aid Commission	35,979,203	5,048,253	11,863,279	124,550		53,015,285
34	Ministry of Defence	6,658,667,409	478,482,870	577,200,000	51,461,830	-	7,765,812,109
	o/w MoD Hatrs and Agencies	<i>6,658,667,409</i>	462,732,870	355,200,000	<i>51,461,830</i>		7,528,062,109
	o/w Construction of Forward Operating Base/ Northern						
	Border Security		-	222,000,000			222,000,000
	o/w Defence Advisory Services		15,750,000	-			<i>15,750,000</i>
	Commission on Human Rights and Administrative						
35	Justice	81,240,714	10,940,277	35,491,354	-		127,672,344
36	Judicial Service	791,576,175	119,723,095	199,337,465	57,503,260	-	1,168,139,994
	o/w Judicial Service Hqtrs and Agencies	791,576,175	27,268,920	<i>43,937,465</i>	<i>57,503,260</i>		920,285,820
	o/w Judiciary		92,454,175	<i>155,400,000</i>			<i>247,854,175</i>
37	Ministry of the Interior	11,629,758,021	389,953,985	224,497,877	392,760,434	-	12,636,970,318
	o/w Ministry of the Interior	11,629,758,021	379,896,575	177,600,000	<i>392,760,434</i>		12,580,015,030
	o/w National Identification Authority		10,057,410	46,897,877			56,955,288
38	Office of the Special Prosecutor	84,052,728	69,187,042	44,400,000			197,639,769
	Sub-Total MDAs	78,620,830,609	10,469,956,377	13,525,440,709	17,931,411,558	4,270,953,829	124,818,593,081

**Appendix 4B: MDA Expenditure Allocation (GH¢) – 2026 [Multi-Sectoral Sector – Summary]** 

Sn	Covered Entity	Compensation of Employees	Goods & Services	CAPEX	IGF	Foreign Loans & Grants	Other Government Obligations	Grand Total
	Multi-Sectoral	11,048,104,829	2,326,805,935	20,588,842,625	249,306,054	4,075,000,000	162,038,731,637	200,326,791,082
39	General Government Services	1,170,000,000	1,964,173,554	2,295,228,625	-	-	-	5,429,402,179
	o/w Other General Government Services Expenditures	1,170,000,000	937,273,554	1,293,468,312				3,400,741,866
	o/w Project Development Facility		6,300,000	-				6,300,000
	o/w Millenium Development Authority		63,000,000	111,000,000				174,000,000
	o/w Judgement Debt		579,600,000	446,760,312				1,026,360,312
	o/w Land Compensation		378,000,000	444,000,000				822,000,000
40	Big Push CAPEX	-	-	17,189,462,695	-		-	17,189,462,695
	o/w ABFA			11,474,972,887				11,474,972,887
	o/w Mineral Royalties			5,714,489,807				5,714,489,807
41	Foreign Loans and Grants		-	-		4,075,000,000		4,075,000,000
	Subscription		200,232,633	-				200,232,633
43	Contingency	-	162,399,749	1,104,151,306			-	1,266,551,055
44	Pensions	3,574,629,211	-	-				3,574,629,211
45	Gratuities	1,117,071,629	-	-				1,117,071,629
46	Social Security	5,186,403,990	-	-				5,186,403,990
	Interest Payments		-	-			34,951,547,098	34,951,547,098
	Subsidies on Petroleum products		-	-			358,331,454	358,331,454
49	National Health Fund		-	-	249,306,054		11,268,216,833	11,517,522,887
50	Education Trust Fund		-	-	, ,		9,872,325,805	9,872,325,805
51	Road Fund		-	-			3,006,886,275	3,006,886,275
52	Energy Fund		-	-			33,597,306	33,597,306
	Dist. Ass. Common Fund	-	-	-			9,095,429,085	9,095,429,085
	o/w ABFA		-	-			603,945,941	603,945,941
54	Transfer to the National Oil Company from Oil Revenue		-	-			3,153,947,926	3,153,947,926
	Other Earmarked Funds		-	-			12,155,039,448	12,155,039,448
56	Social Benefits	-	-	-			4,055,690,705	4,055,690,705
	o/w Lifeline Consumers of Electricity		-	-			50,000,000	50,000,000
	o/w Transfers for Social Protection (LEAP)		-	-			4,005,690,705	4,005,690,705
57	Other Expenditures	-	-	_	_	-	35,020,034,034	35,020,034,034
	ESLA Transfers		_	-			1,544,834,034	1,544,834,034
	Energy Sector Payment Shortfalls		-	-			33,475,200,000	33,475,200,000
	Finsec & Others						-	-
58	Clearance of Arrears		_	-			20,067,587,487	20,067,587,487
	Amortisation		_	_			23,005,788,886	23,005,788,886
- 55	GRAND TOTAL	89,668,935,439	12,796,762,312	34,114,283,334	18,180,717,613	8 345 953 839	162,038,731,637	325,145,384,164

Appendix 4C: MDA Expenditure Allocation (GH¢) – 2027

Appe	maix 4C: MDA Expenditure Anocation	(GII¢) – 2027					
Sn	Covered Entity	Compensation of Employees	Goods & Services	САРЕХ	IGF	Foreign Loans & Grants	Grand Total
	Administration	12,033,534,157	2,799,707,189	1,836,872,801	1,957,684,875	-	18,627,799,022
1	Office of Government Machinery	3,616,066,299	1,431,703,846	778,515,392	601,008,209	-	6,427,293,746
	o/w OGM Hatrs and Agencies	3,616,066,299	479,399,626	288,600,000	601,008,209		4,985,074,135
	o/w Council of State	,,,,,,,,,,,,,,,,,,,,,,,,,,,,,,,,,,,,,,,	8,819,858	-			8,819,858
	o/w National Security		928,620,000	287,895,392			1,216,515,392
	o/w Research Department		84,420,000	57,720,000			142,140,000
	o/w Government Communication		14,864,362	202,020,000			216,884,362
2	Office of the Head of Civil Service	74,902,788	10,704,238	14,430,000	10,488,880		110,525,906
3	Parliament of Ghana	779,698,814	759,780,000	230,880,000			1,770,358,814
4	Audit Service	947,979,540	141,455,803	112,447,189			1,201,882,532
5	Public Services Commission	15,685,964	5,327,155	14,430,000	69,250		35,512,370
6	Electoral Commission	134,713,804	124,478,208	7,658,516	453,770		267,304,299
7	Ministry of Foreign Affairs	1,550,525,009	20,318,121	29,824,294	526,049,846		2,126,717,271
8	Ministry of Finance	1,256,576,080	206,004,891	194,719,609	790,156,270	-	2,447,456,851
	o/w MoF Hqtrs and Agencies	1,256,576,080	<i>76,156,759</i>	<i>177,403,609</i>	790,156,270		2,300,292,719
	o/w Public Interest and Accountability Committee		7,830,537	-			7,830,537
	o/w Seed Capital - Women's Development Bank		86,561,194	-			86,561,194
	o/w State Interests and Governance Authority		<i>25,326,000</i>	-			<i>25,326,000</i>
	o/w Internal Audit Agency		10,130,400	17,316,000			27,446,400
9	Ministry of Local Government, Chieftaincy and Religious	3,612,683,940	82,129,828	425,107,800	29,458,650	-	4,149,380,218
	o/w MLGDRD Hqtrs and Agencies	3,612,683,940	15,406,402	218,758,800	<i>29,458,650</i>		<i>3,876,307,792</i>
	o/w Local Government Service (incl. RCCs and MMDAs)		44,401,268	86,580,000			130,981,268
	o/w Chieftaincy and Religious Affairs		20,854,759	69,264,000			90,118,759
	o/w Sanitation		1,467,399	50,505,000			51,972,399
10	National Media Commission	10,228,042	5,065,200	14,430,000			29,723,242
11	National Development Planning Commission	13,210,601	8,653,050	14,430,000			36,293,651
	Right to Information Commission	21,263,274	4,086,848	-			25,350,122

**Appendix 4C: MDA Expenditure Allocation (GH¢) – 2027 [Economic Sector – Summary]** 

Sn	Covered Entity	Compensation of Employees	Goods & Services	САРЕХ	IGF	Foreign Loans & Grants	Grand Total
	Economic	1,917,776,338	1,764,194,771	3,287,645,292	3,233,204,477	-	10,202,820,877
13	Ministry of Food and Agriculture	302,257,026	1,426,320,246	1,457,430,000	35,384,839	-	3,221,392,111
	o/w MoFA Hqtrs and Agencies	<i>302,257,026</i>	42,865,043	1,154,400,000	<i>35,384,839</i>		1,534,906,908
	o/w Initiatives and Priorities under Agric		<i>1,383,455,203</i>	303,030,000			<i>1,686,485,203</i>
14	Ministry of Fisheries and Aquaculture Development	46,623,974	8,448,271	288,600,000	134,020,467	-	477,692,711
	o/w MoFAD Hqtrs and Agencies	46,623,974	5,236,090	57,720,000	134,020,467		243,600,530
	o/w Anomabo Fisheries College		3,212,181	230,880,000			234,092,181
15	Ministry of Lands and Natural Resources	626,483,260	187,317,007	187,994,213	1,316,183,061	-	2,317,977,542
	o/w MLNR Hqtrs and Agencies	626,483,260	34,753,183	14,834,213	1,316,183,061		1,992,253,718
	o/w Anti-Galamsey Operations		68,143,824	28,860,000			97,003,824
	o/w Make Ghana Green Project (T4L Policy)		33,768,000	144,300,000			178,068,000
	o/w Alternative Livelihood Project (T4L Policy)		50,652,000	-			50,652,000
16	Ministry of Trade, Agribusiness and Industry	173,928,713	42,503,117	23,088,000	376,370,740	-	615,890,570
	o/w MoTI Hqtrs and Agencies	173,928,713	6,582, <del>4</del> 07	23,088,000	376,370,740		579,969,860
	o/w Africa Continental Free Trade Area Secretariat						
	(AfCFTA)		2,152,710	-			2,152,710
	o/w Greater Kumasi		33,768,000	-			33,768,000
17	Ministry of Tourism, Culture and Creative Arts	144,535,557	12,663,000	147,273,079	40,779,557		345,251,192
18	Ministry of Environment, Science and Technology	603,471,434	21,649,923	317,460,000	441,733,790	-	1,384,315,147
	o/w MEST Hatrs and Agencies	603,471,434	19,539,423	173,160,000	441,733,790		<i>1,237,904,647</i>
	o/w Completion of Foundry and Machine Tooling Centre		2,110,500	144,300,000			146,410,500
19	Ministry of Energy and Green Transition	20,476,374	65,293,207	865,800,000	888,732,023	-	1,840,301,604
	o/w MoEN Hqtrs and Agencies	20,476,374	65,293,207	577,200,000	888,732,023		1,551,701,604
	o/w Rural Electrification		-	288,600,000			288,600,000

**Appendix 4C: MDA Expenditure Allocation (GH¢) – 2027 [Infrastructure Sector – Summary]** 

<u>, , b b , </u>	maix tel FIDA Expenditure Anocation	(4)	L ast. act	are bector b	aa. , <u>.</u>		
Sn	Covered Entity	Compensation of Employees	Goods & Services	CAPEX	IGF	Foreign Loans & Grants	Grand Total
	Infrastructure	379,289,730	161,050,990	9,553,081,150	2,039,427,113	-	12,132,848,983
20	Ministry of Works, Housing and Water Resources	89,848,798	13,920,848	1,880,229,000	123,566,050	-	2,107,564,696
	o/w MoWH Hqtrs and Agencies	89,848,798	9,699,848	610,389,000	123,566,050		833,503,696
	o/w Coastal Protection		-	577,200,000			577,200,000
	o/w Resettlement of Victims of Akosombo Dam Spillage		4,221,000	692,640,000			696,861,000
21	Ministry of Roads and Highways	169,222,766	6,235,968	6,566,031,255	79,547,403		6,821,037,391
	Ministry of Communication, Digital Technology and						
22	Innovations	85,514,760	135,729,131	634,920,000	655,116,731	-	1,511,280,621
	o/w MoC Hqtrs and Agencies	85,514,760	34,425,131	-	<i>655,116,731</i>		775,056,621
	o/w Rural Telephony		-	288,600,000			288,600,000
	o/w Digital Youth Village		-	230,880,000			230,880,000
	o/w CODERS (One Million Coders Programme)		101,304,000	115,440,000			216,744,000
23	Ministry of Transport	34,703,407	5,165,044	471,900,895	1,181,196,930	-	1,692,966,275
	o/w MoT Hqtrs and Agencies	34,703,407	3,994,991	125,580,895	1,181,196,930		1,345,476,223
	o/w Railways Development		1,170,052	<i>346,320,000</i>			347,490,052

**Appendix 4C: MDA Expenditure Allocation (GH¢) – 2027 [Social Sector – Summary]** 

Sn	Covered Entity	Compensation of Employees	Goods & Services	САРЕХ	IGF	Foreign Loans & Grants	Grand Total
	Social	53,020,378,842	6,782,829,415	1,427,126,711	12,101,144,826	-	73,331,479,793
24	Ministry of Education	36,212,027,707	1,831,993,634	346,320,000	4,109,853,042	-	42,500,194,383
	o/w MoE Hqtrs and Agencies	<i>36,212,027,707</i>	32,858,723	<i>57,720,000</i>	4,109,853,042		40,412,459,472
	o/w Existing Interventions in Education		225,017,265	-			225,017,265
	o/w Construction of Regional STEM Centres		-	288,600,000			288,600,000
	o/w Capitation Grant		180,725,531	-			180,725,531
	o/w WAEC / Exam Fee		42,574,012	-			42,574,012
	o/w Teacher Trainee Allowances		-	-			-
	o/w Initiatives and Priorities in Education		1,350,818,103	-			1,350,818,103
25	Ministry of Labour, Jobs, and Employment	103,150,379	29,766,072	-	354,196,513		487,112,963
	Ministry of Sports and Recreation	49,336,683	41,838,552	-	5,330,919		96,506,154
27	National Commission for Civic Education	158,598,177	6,140,118	-			164,738,295
28	Ministry of Youth Development and Empowerment	50,703,948	825,187,154	173,160,000	21,584,683	-	1,070,635,783
	o/w MoYDE Hatrs and Agencies	50,703,948	2,026,080	-	, ,		52,730,028
	o/w Scholarship Secretariat	, ,	295,454,126	-			295,454,126
	o/w National Entreprenuership Programme (NEIP)	-	527,706,948	173,160,000	-	-	722,451,630
	o/w Adwumawura		135,072,000	57,720,000			192,792,000
	o/w National Apprenticeship Programme		375,750,947	115,440,000			491,190,947
29	Ministry of Health	16,282,424,513	266,146,785	895,447,589	7,608,622,918	-	25,052,641,806
	o/w MoH Hqtrs and Agencies	16,282,424,513	88,930,606	87,367,589	7,608,622,918		24,067,345,627
	o/w Mental Health		5,311,205	-			<i>5,311,205</i>
	o/w Health Infrastructure		-	577,200,000			577,200,000
	o/w e-Health Project		2,110,500	-			2,110,500
	o/w Ghana Psychological Council		<i>954,474</i>	-			<i>954,474</i>
	o/w La General Hospital		-	173,160,000			173,160,000
	o/w Nursing Trainee Allowances		-	-			-
	o/w Gbbal Fund		168,840,000	-			168,840,000
	o/w Construction of two (2) Nursing Training Colleges		-	57,720,000			57,720,000
30	Ministry of Gender, Children and Social Protection	149,103,199	3,777,114,460	4,617,600	1,556,752	-	3,932,392,011
	o/w MGCSoP Hatrs and Agencies	149,103,199	6,034,851	-	1,556,752		156,694,802
	o/w Livelihood Empowerment Against Poverty	. ,	1,201,372,666	-	, ,		1,201,372,666
	o/w School Feeding Programme		2,568,296,817	4,617,600			2,572,914,417
	o/w Domestic Violence Fund		569,835	-			569,835
	o/w Child / Human Trafficking Fund		840,291	-			840,291
31	National Labour Commission	15,034,236	4,642,640	7,581,522			27,258,398

**Appendix 4C: MDA Expenditure Allocation (GH¢) – 2027 [Public Safety Sector – Summary]** 

Sn	Covered Entity	Compensation of Employees	Goods & Services	САРЕХ	IGF	Foreign Loans & Grants	Grand Total
	Public Safety	22,276,767,828	1,480,479,598	1,478,346,968	820,847,855	-	26,056,442,248
	Office of the Attorney-General and Ministry of						
32	Justice	296,115,184	42,210,000	57,720,000	273,882,668	-	669,927,851
	o/w MoJ Hqtrs and Agencies	<i>296,115,184</i>	42,210,000	57,720,000	<i>88,240,558</i>		<i>484,285,741</i>
	o/w Office of the Registrar of Companies		-	-	<i>185,642,110</i>		<i>185,642,110</i>
33		41,016,291	6,764,659	15,422,262	132,846		63,336,058
34	Ministry of Defence	7,590,880,846	641,167,046	750,360,000	54,181,970	-	9,036,589,862
	o/w MoD Hqtrs and Agencies	7,590,880,846	620,062,046	461,760,000	<i>54,181,970</i>		<i>8,726,884,862</i>
	o/w Construction of Forward Operating Base/ Northern Border Security		_	288,600,000			288,600,000
	o/w Defence Advisory Services		21,105,000	200,000,000			21,105,000
	Commission on Human Rights and Administrative		21,103,000				21,103,000
35	Justice	92,614,414	14,659,971	46,138,760			153,413,145
36	Judicial Service	902,396,839	160,428,947	259,138,705	57,776,620	-	1,379,741,111
	o/w Judicial Service Hatrs and Agencies	902,396,839	<i>36,540,353</i>	<i>57,118,705</i>	<i>57,776,620</i>		1,053,832,517
	o/w Judiciary		<i>123,888,594</i>	202,020,000			<i>325,908,594</i>
37	Ministry of the Interior	13,257,924,144	522,538,340	291,847,241	434,873,752	-	14,507,183,476
	o/w Ministry of the Interior	<i>13,257,924,144</i>	509,061,410	230,880,000	<i>434,873,752</i>		14,432,739,306
	o/w National Identification Authority		<i>13,476,930</i>	60,967,241			<i>74,444,170</i>
38	Office of the Special Prosecutor	95,820,110	92,710,636	57,720,000	·		246,250,745
	Sub-Total MDAs	89,627,746,895	12,988,261,962	17,583,072,921	20,152,309,146	-	140,351,390,923

**Appendix 4C: MDA Expenditure Allocation (GH¢) – 2027 [Multi-Sectoral – Summary]** 

Sn	Covered Entity	Compensation of Employees	Goods & Services	CAPEX	IGF	Foreign Loans & Grants	Other Government Obligations	Grand Total
	Multi-Sectoral	12,594,839,506	3,128,955,606	23,956,238,117	252,521,357	8,990,906,684	180,633,186,195	229,556,647,465
39	General Government Services	1,333,800,000	2,631,992,562	2,983,797,212	-	-	-	6,949,589,774
	o/w Other General Government Services Expenditures	1,333,800,000	1,255,946,562	1,681,508,806				4,271,255,368
	o/w Project Development Facility		8,442,000	-				<i>8,442,000</i>
	o/w Millenium Development Authority		84,420,000	144,300,000				228,720,000
	o/w Judgement Debt		776,664,000	580,788,406				1,357,452,406
	o/w Land Compensation		506,520,000	577,200,000				1,083,720,000
40	Big Push CAPEX		-	19,382,514,953		-	-	19,382,514,953
	o/w ABFA			12,889,053,194				12,889,053,194
	o/w Mineral Royalties			6,493,461,759				6,493,461,759
41	Foreign Loans and Grants		-	-		8,990,906,684		8,990,906,684
42	Subscription		268,311,728	-				268,311,728
43	Contingency		228,651,316	1,589,925,952		-	-	1,818,577,268
44	Pensions	4,075,077,301	-	-				4,075,077,301
45	Gratuities	1,273,461,657	-	-				1,273,461,657
46	Social Security	5,912,500,548	-	-				5,912,500,548
	Interest Payments	, , ,	-	-			35,251,903,057	35,251,903,057
	Subsidies on Petroleum products		-	-			375,433,572	375,433,572
	National Health Fund		-	-	252,521,357		12,797,395,677	13,049,917,034
	Education Trust Fund		-	-	- /- /		11,206,077,708	11,206,077,708
	Road Fund		-	-			3,192,838,215	3,192,838,215
	Energy Fund		-	-			36,248,912	36,248,912
	Dist. Ass. Common Fund		-	-			10,365,629,664	10,365,629,664
	o/w ABFA		_	-			678,371,221	678,371,221
54	Transfer to the National Oil Company from Oil Revenue		-	-			3,111,058,742	3,111,058,742
	Other Earmarked Funds		-	-			13,879,867,986	13,879,867,986
	Social Benefits		-	-			4,376,145,961	4,376,145,961
- 50	o/w Lifeline Consumers of Electricity		-	-			50,000,000	50,000,000
	o/w Transfers for Social Protection (LEAP)		-	_			4,326,145,961	4,326,145,961
57	Other Expenditures	_	-	_		-	36,264,684,073	36,264,684,073
	ESLA Transfers		-	-			1,637,484,073	1,637,484,073
	Energy Sector Payment Shortfalls		-	-			34,627,200,000	34,627,200,000
	Finsec & Others						51,027,200,000	
52	Clearance of Arrears		_	_			17,313,299,717	17,313,299,717
	Amortisation			<u> </u>			36,788,748,872	36,788,748,872
JJ	GRAND TOTAL	102,222,586,400	16,117,217,567	41,539,311,038	20,404,830,503	8,990,906,684	180,633,186,195	369,886,453,705

Appendix 4D: MDA Expenditure Allocation (GH¢) – 2028

Sn	Covered Entity	Compensation of Employees	Goods & Services	САРЕХ	IGF	Foreign Loans & Grants	Grand Total
	Administration	13,597,893,597	3,247,660,339	2,387,934,641	2,131,153,268	-	21,364,641,845
1	Office of Government Machinery	4,086,154,918	1,660,776,461	1,012,070,009	653,995,209	-	7,412,996,598
	o/w OGM Hatrs and Agencies	4,086,154,918	556,103,567	375,180,000	653,995,209		5,671,433,694
	o/w Council of State		10,231,035	-	·		10,231,035
	o/w National Security		1,077,199,200	374,264,009			<i>1,451,463,209</i>
	o/w Research Department		97,927,200	75,036,000			<i>172,963,200</i>
	o/w Government Communication		17,242,660	262,626,000			279,868,660
2	Office of the Head of Civil Service	84,640,151	12,416,916	18,759,000	12,037,060		127,853,126
3	Parliament of Ghana	881,059,660	881,344,800	300,144,000			2,062,548,460
4	Audit Service	1,071,216,880	164,088,732	146,181,346			1,381,486,958
5	Public Services Commission	17,725,140	6,179,500	18,759,000	72,710		42,736,350
6	Electoral Commission	152,226,599	144,394,721	9,956,071	6,891,470		313,468,861
7	Ministry of Foreign Affairs	1,752,093,261	23,569,021	38,771,583	573,525,149		2,387,959,013
8	Ministry of Finance	1,419,930,971	238,965,674	253,135,492	849,409,820	-	2,761,441,956
	o/w MoF Hqtrs and Agencies	1,419,930,971	88,341,841	230,624,692	849,409,820		<i>2,588,307,323</i>
	o/w Public Interest and Accountability Committee		9,083,423	-			9,083,423
	o/w Seed Capital - Women's Development Bank		100,410,986	-			100,410,986
	o/w State Interests and Governance Authority		<i>29,378,160</i>	-			<i>29,378,160</i>
	o/w Internal Audit Agency		11,751,264	22,510,800			34,262,064
9	Ministry of Local Government, Chieftaincy and Religious	4,082,332,852	95,270,601	552,640,140	35,221,850	-	4,765,465,443
	o/w MLGDRD Hqtrs and Agencies	4,082,332,852	<i>17,871,426</i>	284,386,440	35,221,850		4,419,812,569
	o/w Local Government Service (incl. RCCs and MMDAs)		51,505,471	112,554,000			164,059,471
	o/w Chieftaincy and Religious Affairs		24,191,520	90,043,200			114,234,720
	o/w Sanitation		1,702,183	65,656,500			67,358,683
10	National Media Commission	11,557,688	5,875,632	18,759,000			36,192,320
11	National Development Planning Commission	14,927,979	10,037,538	18,759,000			43,724,517
	Right to Information Commission	24,027,500	4,740,744	-			28,768,244

**Appendix 4D: MDA Expenditure Allocation (GH¢) – 2028 [Economic Sector – Summary]** 

App	endix 40: MDA Expenditure Anocati	on (Gn¢) – 20	20 [Economic	Sector — Sum	mary]		
Sn	Covered Entity	Compensation of Employees	Goods & Services	САРЕХ	IGF	Foreign Loans & Grants	Grand Total
	Economic	2,167,087,262	2,046,465,934	4,273,938,879	3,385,103,472	-	11,872,595,547
13	Ministry of Food and Agriculture	341,550,439	1,654,531,485	1,894,659,000	38,668,395	-	3,929,409,320
	o/w MoFA Hqtrs and Agencies	<i>341,550,439</i>	<i>49,723,449</i>	1,500,720,000	<i>38,668,395</i>		1,930,662,284
	o/w Initiatives and Priorities under Agric		1,604,808,036	393,939,000			1,998,747,036
14	Ministry of Fisheries and Aquaculture Development	52,685,090	9,799,994	375,180,000	142,822,497	-	580,487,581
	o/w MoFAD Hatrs and Agencies	52,685,090	6,073,864	75,036,000	142,822,497		276,617,451
	o/w Anomabo Fisheries College		3,726,130	300,144,000			303,870,130
15	Ministry of Lands and Natural Resources	707,926,084	217,287,728	244,392,477	1,353,364,119	-	2,522,970,408
	o/w MLNR Hqtrs and Agencies	707,926,084	40,313,692	19,284,477	1,353,364,119		2,120,888,373
	o/w Anti-Galamsey Operations		79,046,836	37,518,000			116,564,836
	o/w Make Ghana Green Project (T4L Policy)		39,170,880	187,590,000			226,760,880
	o/w Alternative Livelihood Project (T4L Policy)		58,756,320	-			<i>58,756,320</i>
16	Ministry of Trade, Agribusiness and Industry	196,539,446	49,303,616	30,014,400	410,494,750	-	686,352,211
	o/w MoTI Hatrs and Agencies	196,539,446	7,635,592	30,014,400	410,494,750		644,684,188
	o/w Africa Continental Free Trade Area Secretariat						
	(AfCFTA)		2,497,144	-			2,497,144
	o/w Greater Kumasi		39,170,880	-			39,170,880
17	Ministry of Tourism, Culture and Creative Arts	163,325,179	14,689,080	191,455,002	43,784,664		413,253,925
18	Ministry of Environment, Science and Technology	681,922,721	25,113,910	412,698,000	470,731,530	-	1,590,466,161
	o/w MEST Hatrs and Agencies		22,665,730	225,108,000	470,731,530		718,505,260
	o/w Completion of Foundry and Machine Tooling Centre		2,448,180	187,590,000			190,038,180
19	Ministry of Energy and Green Transition	23,138,303	75,740,120	1,125,540,000	925,237,517	-	2,149,655,940
	o/w MoEN Hqtrs and Agencies	23,138,303	75,740,120	750,360,000	925,237,517		1,774,475,940
	o/w Rural Electrification		-	375,180,000			375,180,000

**Appendix 4D: MDA Expenditure Allocation (GH¢) – 2028 [Infrastructure Sector – Summary]** 

P P -	TIGIN TO PIDA EXPENDICATE ANOCACION	<u>(                                    </u>	_ L=:::: 0:0 0: 0:0		Samma y j		
Sn	Covered Entity	Compensation of Employees	Goods & Services	CAPEX	IGF	Foreign Loans & Grants	Grand Total
	Infrastructure	428,597,394	186,819,148	12,419,005,495	2,152,972,346	-	15,187,394,384
20	Ministry of Works, Housing and Water Resources	101,529,141	16,148,184	2,444,297,700	130,309,850	-	2,692,284,875
	o/w MoWH Hqtrs and Agencies	101,529,141	11,251,824	793,505,700	130,309,850		1,036,596,515
	o/w Coastal Protection		-	750,360,000			750,360,000
	o/w Resettlement of Victims of Akosombo Dam Spillage		4,896,360	900,432,000			905,328,360
21	Ministry of Roads and Highways	191,221,725	7,233,723	8,535,840,632	85,273,090		8,819,569,169
	Ministry of Communication, Digital Technology and						
22	Innovations	96,631,679	157,445,792	825,396,000	677,293,556	-	1,756,767,026
	o/w MoC Hqtrs and Agencies	96,631,679	39,933,152	-	<i>677,293,556</i>		813,858,386
	o/w Rural Telephony		-	375,180,000			<i>375,180,000</i>
	o/w Digital Youth Village		-	300,144,000			300,144,000
	o/w CODERS (One Million Coders Programme)		117,512,640	150,072,000			267,584,640
23	Ministry of Transport	39,214,849	5,991,450	613,471,164	1,260,095,850	-	1,918,773,313
	o/w MoT Hqtrs and Agencies	39,214,849	4,634,190	163,255,164	1,260,095,850		1,467,200,053
	o/w Railways Development		1,357,261	450,216,000			<i>451,573,261</i>

**Appendix 4D: MDA Expenditure Allocation (GH¢) – 2028 [Social Sector – Summary]** 

Sn	Covered Entity	Compensation of Employees	Goods & Services	САРЕХ	IGF	Foreign Loans & Grants	Grand Total
	Social	59,913,028,092	7,521,990,444	1,855,264,725	13,136,812,175		82,427,095,434
24	Ministry of Education	40,919,591,309	2,110,654,574	450,216,000	4,313,352,267	-	47,793,814,150
	o/w MoE Hatrs and Agencies	40,919,591,309	38,116,118	75,036,000	4,313,352,267		45,346,095,695
	o/w Existing Interventions in Education		261,020,028	-			261,020,028
	o/w Construction of Regional STEM Centres		-	375,180,000			375,180,000
	o/w Capitation Grant		195,183,574	-			195,183,574
	o/w WAEC / Exam Fee		49,385,854	-			49,385,854
	o/w Teacher Trainee Allowances		-	-			-
	o/w Initiatives and Priorities in Education		1,566,948,999	-			1,566,948,999
25	Ministry of Labour, Jobs, and Employment	116,559,928	34,528,643	-	422,482,901		573,571,473
26	Ministry of Sports and Recreation	55,750,451	48,532,720	-	6,130,557		110,413,728
27	National Commission for Civic Education	179,215,940	7,122,537	-			186,338,477
28	Ministry of Youth Development and Empowerment	57,295,461	927,157,023	225,108,000	23,686,621	-	1,233,247,104
	o/w MoYDE Hatrs and Agencies	<i>57,295,461</i>	2,350,253	-	23,686,621		83,332,335
	o/w Scholarship Secretariat	,	342,726,786	-	, ,		342,726,786
	o/w National Entreprenuership Programme (NEIP)	-	582,079,984	225,108,000	-	-	807,187,983
	o/w Adwumawura		156,683,520	75,036,000			231,719,520
	o/w National Apprenticeship Programme		405,811,022	150,072,000			555,883,022
29	Ministry of Health	18,399,139,700	308,730,271	1,164,081,866	8,369,132,538	-	28,241,084,375
	o/w MoH Hatrs and Agencies	18,399,139,700	103,159,503	113,577,866	<i>8,369,132,538</i>		26,985,009,607
	o/w Mental Health		6,160,998	-			6,160,998
	o/w Health Infrastructure		-	750,360,000			750,360,000
	o/w e-Health Project		2,448,180	-			2,448,180
	o/w Ghana Psychological Council		1,107,189	-			1,107,189
	o/w La General Hospital		-	225,108,000			225,108,000
	o/w Nursing Trainee Allowances		-	-			-
	o/w Global Fund		195,854,400	-			195,854,400
	o/w Construction of two (2) Nursing Training Colleges		-	75,036,000			75,036,000
30	Ministry of Gender, Children and Social Protection	168,486,614	4,079,879,215	6,002,880	2,027,290	-	4,256,395,999
	o/w MGCSoP Hqtrs and Agencies	168,486,614	7,000,428	-	2,027,290		177,514,332
	o/w Livelihood Empowerment Against Poverty		1,297,482,479	-			1,297,482,479
	o/w School Feeding Programme		2,773,760,562	6,002,880			2,779,763,442
	o/w Domestic Violence Fund		661,009	-			661,009
	o/w Child / Human Trafficking Fund		974,737	-			974,737
31	National Labour Commission	16,988,687	5,385,462	9,855,979			32,230,128

**Appendix 4D: MDA Expenditure Allocation (GH¢) – 2028 [Public Safety Sector – Summary]** 

	Covered Entity	Compensation of Employees	Goods & Services	CAPEX	IGF	Foreign Loans & Grants	Grand Total
	Public Safety	25,172,747,646	1,717,356,333	1,921,851,058	870,678,074	-	29,682,633,111
	Office of the Attorney-General and Ministry of						
32	Justice	334,610,157	48,963,600	75,036,000	291,340,928	-	749,950,686
	o/w MoJ Hqtrs and Agencies	334,610,157	48,963,600	<i>75,036,000</i>	99,239,588		557,849,346
	o/w Office of the Registrar of Companies		-	-	<i>192,101,340</i>		192,101,340
33	Office of the Legal Aid Commission	46,348,409	7,847,004	20,048,941	144,031		74,388,386
34	Ministry of Defence	8,577,695,356	743,753,773	975,468,000	59,074,990	-	10,355,992,119
	o/w MoD Hqtrs and Agencies	8,577,695,356	719,271,973	600,288,000	<i>59,074,990</i>		9,956,330,319
	o/w Construction of Forward Operating Base/ Northern						
	Border Security		-	375,180,000			375,180,000
	o/w Defence Advisory Services		<i>24,481,800</i>	-			24,481,800
	Commission on Human Rights and Administrative						
35	Justice	104,654,288	17,005,566	59,980,388			181,640,242
36	Judicial Service	1,019,708,428	186,097,578	336,880,316	58,054,540	-	1,600,740,863
	o/w Judicial Service Hqtrs and Agencies	<i>1,019,708,428</i>	<i>42,386,809</i>	<i>74,254,316</i>	<i>58,054,540</i>		1,194,404,094
	o/w Judiciary		<i>143,710,769</i>	<i>262,626,000</i>			406,336,769
37	Ministry of the Interior	14,981,454,283	606,144,474	379,401,413	462,063,585	-	16,429,063,755
	o/w Ministry of the Interior	14,981,454,283	590,511,236	300,144,000	462,063,585		16,334,173,104
	o/w National Identification Authority		<i>15,633,238</i>	<i>79,257,413</i>			94,890,651
38	Office of the Special Prosecutor	108,276,724	107,544,338	75,036,000			290,857,061
	Sub-Total MDAs	101,279,353,991	14,720,292,199	22,857,994,798	21,676,719,335	-	160,534,360,321

Appendix 4D: MDA Expenditure Allocation (GH¢) – 2028 [Multi-Sectoral – Summary]

Sn	Covered Entity	Compensation of Employees	Goods & Services	CAPEX	IGF	Foreign Loans & Grants	Other Government Obligations	Grand Total
	Multi-Sectoral	14,232,168,641	3,686,302,774	27,854,499,260	260,647,425	9,320,906,684	184,507,935,321	239,862,460,106
39	General Government Services	1,507,194,000	3,053,111,372	3,878,936,376	-	-	-	8,439,241,748
	o/w Other General Government Services Expenditures	1,507,194,000	1,456,898,012	2,185,961,448				5,150,053,460
	o/w Project Development Facility		9,792,720	-				9,792,720
	o/w Millenium Development Authority		97,927,200	187,590,000				285,517,200
	o/w Judgement Debt		900,930,240	755,024,928				1,655,955,168
	o/w Land Compensation		587,563,200	750,360,000				1,337,923,200
40	Big Push CAPEX		-	21,222,648,289		-	-	21,222,648,289
	o/w ABFA		-	13,877,102,302				13,877,102,302
	o/w Mineral Royalties		-	7,345,545,987				7,345,545,987
41	Foreign Loans and Grants		-	-		9,320,906,684		9,320,906,684
42	Subscription		311,241,605	-				311,241,605
43	Contingency		321,949,798	2,752,914,594		-	-	3,074,864,392
44	Pensions	4,604,837,350	-	-				4,604,837,350
45	Gratuities	1,439,011,672	-	-				1,439,011,672
46	Social Security	6,681,125,619	-	-				6,681,125,619
47	Interest Payments		-	-			29,147,188,695	29,147,188,695
48	Subsidies on Petroleum products		-	-			393,372,078	393,372,078
49	National Health Fund		-	-	260,647,425		15,506,101,422	15,766,748,847
50	Education Trust Fund		-	-			13,707,912,707	13,707,912,707
51	Road Fund		-	-			3,469,763,037	3,469,763,037
52	Energy Fund		-	-			39,085,172	39,085,172
53	Dist. Ass. Common Fund		-	-			11,780,485,402	11,780,485,402
	o/w ABFA		-	-			730,373,805	730,373,805
54	Transfer to the National Oil Company from Oil Revenue		-	-			3,490,598,474	3,490,598,474
55	Other Earmarked Funds		-	-			16,344,348,663	16,344,348,663
56	Social Benefits		-	-			4,722,237,638	4,722,237,638
	o/w Lifeline Consumers of Electricity		-	-			50,000,000	50,000,000
	o/w Transfers for Social Protection (LEAP)		-	-			4,672,237,638	4,672,237,638
57	Other Expenditures	-	-	-	-	-	37,085,228,541	37,085,228,541
	ESLA Transfers		-	-			1,740,828,541	1,740,828,541
	Energy Sector Payment Shortfalls		-	-			35,344,400,000	35,344,400,000
	Finsec & Others						-	-
58	Clearance of Arrears		-	-			17,067,590,487	17,067,590,487
	Amortisation		-	-			36,426,260,644	36,426,260,644
	GRAND TOTAL	115,511,522,632	18,406,594,971	50,712,494,058	21,937,366,760	9,320,906,684	184,507,935,321	400,396,820,426

Appendix 5A: 2025 Indicative Ceilings (GH¢) – OLGS and RCCs

S/N	INSTITUTION	COMPENSATION	GOODS & SERVICES	CAPEX
1	OHLGS	10,555,000	1,308,743	30,000,000
2	GREATER ACCRA RCC	17,515,760	537,531	-
	Office of Regional Coordinating Council	6,128,783	357,037	
	Budget	1,516,527	35,826	-
	Agriculture Department (RADU)	1,308,500	24,278	
	Social Welfare	723,193	21,707	
	Community Development	388,493	21,707	
	Public Works Department	1,962,729	14,424	
	Feeder Roads	1,617,855	14,424	
	Parks and Gardens	2,345,785	14,424	
	Environmental Health	1,174,978	19,279	
	Rural Housing	348,917	14,424	
3	VOLTA RCC	14,426,016	446,362	
	Office of Regional Coordinating Council	6,018,567	285,632	
	Budget	321,189	34,772	
	Agriculture Department (RADU)	2,142,793	21,707	
	Social Welfare	1,506,790	19,279	
	Community Development	341,889	19,279	
	Public Works Department	1,524,125	12,139	
	Feeder Roads	1,336,531	12,139	
	Parks and Gardens	326,401	12,139	
	Environmental Health	731,846	17,138	
	Rural Housing	175,885	12,139	
4	OTI RCC	4,566,926	446,362	
	Office of Regional Coordinating Council	1,942,088	285,632	
	Budget	217,418	34,772	
	Agriculture Department (RADU)	379,139	21,707	
	Social Welfare	306,841	19,279	
	Community Development	217,870	19,279	
	Public Works Department	378,201	12,139	
	Feeder Roads	239,725	12,139	
	Parks and Gardens	397,598	12,139	
	Environmental Health	393,498	17,138	
	Rural Housing	94,548	12,139	
5	EASTERN RCC	17,653,576	565,374	-
	Office of Regional Coordinating Council	5,549,033	363,453	
	Budget	357,946	57,252	
	Agriculture Department (RADU)	1,803,720	24,278	
	Social Welfare	4,534,453	21,707	
	Community Development	878,508	21,707	
	Public Works Department	1,529,745	14,424	
	Feeder Roads	1,619,476	14,424	
	Parks and Gardens	1,047,431	14,424	
	Environmental Health	187,088	19,279	
	Rural Housing	146,176	14,424	

Appendix 5A: 2025 Indicative Ceilings (GH¢) – OLGS and RCCs

Solution   Compensation   Services   Servi	Appe	naix 5A: 2025 Indicative Celli	ilgs (GII¢) – OLG		
Office of Regional Coordinating Council   4,525,407   349,172   349,172   349,172   349,172   349,173   39,284   Agriculture Department (RADU)   1,656,028   24,278   Social Welfare   1,003,637   21,708   21,707   21,708   21,707   21,708   21,707   21,708   21,707   21,708   21,707   21,708   21,709   21,707   21,708   21,7	S/N	INSTITUTION	COMPENSATION	GOODS & SERVICES	CAPEX
Budget	6	CENTRAL RCC	11,232,219	533,124	
Agriculture Department (RADU)		Office of Regional Coordinating Council	4,525,407	349,172	
Social Welfare		Budget	433,734	39,284	
Social Welfare		Agriculture Department (RADU)	1,656,028	24,278	
Public Works Department			1,003,637	21,707	
Public Works Department		Community Development	569,740	21,707	
Parks and Gardens			1,376,496	14,424	
Environmental Health   259,750   19,279   Rural Housing   63,016   14,424   7   WESTERN RCC   12,135,002   447,233   Office of Regional Coordinating Council   4,672,566   225,632   225,632   225,632   225,632   235,632   235,632   247,233   247		Feeder Roads	1,280,689	14,424	
Rural Housing		Parks and Gardens	63,722	14,424	
Toleron		Environmental Health	259,750	19,279	
Office of Regional Coordinating Council   4,672,556   285,632   Budget   Agriculture Department (RADU)   1,255,064   21,707   Social Welfere   1,693,750   19,279   Community Development   625,929   19,279   Public Works Department   1,149,535   12,139   Feeder Roads   986,447   12,139   Feeder Roads   986,447   12,139   Environmental Health   156,341   16,496   Rural Housing   118,919   12,139   12,139   Rural Housing   118,919   12,139			63,016	14,424	
Budget	7	WESTERN RCC	12,135,002	447,293	-
Agriculture Department (RADU)		Office of Regional Coordinating Council			
Social Welfare					
Community Development					
Public Works Department					
Feeder Roads					
Parks and Gardens		·			
Environmental Health   156,341   16,496   Rural Housing   118,919   12,139					
Rural Housing				,	
Section   Community   Commun					
Office of Regional Coordinating Council   1,735,599   285,632   Budget   217,418   55,304   Agriculture Department (RADU)   379,139   21,707   Social Welfare   306,843   19,279   Community Development   217,870   19,279   Public Works Department   378,201   12,139   Feeder Roads   239,725   12,139   Parks and Gardens   397,598   12,139   Environmental Health   393,498   17,138   Rural Housing   94,547   12,139   9   ASHANTI RCC   21,910,881   584,214   Office of Regional Coordinating Council   9,226,174   357,036   Budget   327,711   61,163   Agriculture Department (RADU)   3,411,454   45,623   Social Welfare   239,209   21,708   Community Development   1,008,329   21,707   Public Works Department   2,108,629   14,424   Feeder Roads   1,667,581   14,424   Environmental Health   198,566   19,279   Rural Housing   187,818   14,424   Environmental Health   198,566   19,279   Rural Housing   187,818   14,424   190   Rural Housing   17,55,131   19,279   Rural Housing   17,56,828   12,139   Feeder Roads   1,615,028   12,139   Feeder Roads   1,615,028   12,139   Feeder Roads   1,615,028   12,139   Feeder Roads   1,615,028   12,139   Feeder Roads   1,743,759   12,139   Feeder Roads   1,744,772   1,748   1,748   1,748   1,748   1,748   1,748   1,748   1,748					
Budget	8				-
Agriculture Department (RADU)   379,139   21,707					
Social Welfare   306,843   19,279					
Community Development   217,870   19,279   Public Works Department   378,201   12,139   Feeder Roads   239,725   12,139   Parks and Gardens   397,598   12,139   Environmental Health   393,498   17,138   Rural Housing   94,547   12,139   9   ASHANTI RCC   21,910,881   584,214   Office of Regional Coordinating Council   9,926,174   357,036   Budget   827,711   61,163   Agriculture Department (RADU)   3,411,454   45,623   Social Welfare   239,209   21,708   Community Development   1,008,329   21,707   Public Works Department   2,108,629   14,424   Feeder Roads   1,667,581   14,424   Environmental Health   198,566   19,279   Rural Housing   187,818   14,424   Agriculture Department (RADU)   15,947,115   447,003   Office of Regional Coordinating Council   6,008,389   25,632   Budget   452,449   35,414   Agriculture Department (RADU)   105,291   21,707   Social Welfare   2,518,820   19,279   Community Development   755,913   19,279   Public Works Department (RADU)   105,291   21,707   Social Welfare   2,518,820   19,279   Public Works Department   755,913   19,279   Public Works Department   755,913   19,279   Public Works Department   7,96,828   12,139   Feeder Roads   1,743,759   12,139   Feeder Roads   1,743,759   12,139   Parks and Gardens   1,615,028   12,139   Feeder Roads   1,743,759   12,139   Parks and Gardens   1,615,028   12,139   Environmental Health   704,227   17,138   Rural Housing   246,411   12,139   Parks and Gardens   1,615,028   12,139   Environmental Health   704,227   17,138   Rural Housing   246,411   12,139   10   100,00					
Public Works Department   378,201   12,139     Feeder Roads   239,725   12,139     Parks and Gardens   397,598   12,139     Environmental Health   393,498   17,138     Rural Housing   94,547   12,139     9   ASHANTI RCC   21,910,881   584,214     Office of Regional Coordinating Council   9,926,174   357,036     Budget   827,711   61,163     Agriculture Department (RADU)   3,411,454   45,623     Social Welfare   239,209   21,708     Community Development   1,008,329   21,707     Public Works Department   2,108,629   14,424     Feeder Roads   1,667,581   14,424     Environmental Health   198,666   19,279     Rural Housing   187,818   14,424     10   BONO RCC   15,947,115   447,003   -   Office of Regional Coordinating Council   6,008,389   285,632     Budget   452,449   35,414     Agriculture Department (RADU)   105,291   21,707     Social Welfare   2,188,820   19,279     Community Development   755,913   19,279     Public Works Department   1,796,828   12,139     Feeder Roads   1,743,759   12,139     Parks and Gardens   1,615,028   12,139     Parks and Gardens   2,174,529   285,631     Budget   217,418   34,772     Agriculture Department (RADU)   379,339   21,708     Community Development   7,745,529   285,631     Budget   217,418   34,772     Agriculture Department (RADU)   379,339   21,708     Social Welfare   2,174,629   285,631     Budget   217,418   34,772     Agriculture Department (RADU)   379,339   21,708     Social Welfare   306,841   19,279     Community Development   217,870   19,279     Public Works Department   378,201   12,139     Feeder Roads   239,725   12,139     Feeder Roads   239,725   12,139     Parks and Gardens   375,598   12,139     Fersil Rore   303,498   17,138     Environmental Health   393,498   17,138					
Feeder Roads   239,725   12,139   Parks and Gardens   397,598   12,139   Environmental Health   393,498   17,138   Rural Housing   94,547   12,139   9					
Parks and Gardens   397,598   12,139					
Environmental Health   393,498   17,138   Rural Housing   94,547   12,139   94,547   12,139   94,547   12,139   94,547   12,139   94,547   12,139   94,547   12,139   94,547   12,139   94,547   12,139   94,547   12,139   94,547   12,139   12,139   12,139   14,424   12,139   14,424   14,623   14,424   15,623   14,424   16,623   14,424   16,623   14,424   16,625   14,424   16,625   14,424   16,625   14,424   16,625   14,424   16,625   14,424   16,625   14,424   16,625   16,67,581					
Rural Housing   94,547   12,139					
9					
Office of Regional Coordinating Council   9,926,174   357,036   Budget   827,711   61,163   Agriculture Department (RADU)   3,411,454   45,623   Social Welfare   239,209   21,708   Community Development   1,008,329   21,707   Public Works Department   2,108,629   14,424   Feeder Roads   1,667,581   14,424   Parks and Gardens   2,335,410   14,424   Environmental Health   198,566   19,279   Rural Housing   187,818   14,424   10   BONO RCC   15,947,115   447,003   Coffice of Regional Coordinating Council   6,008,389   285,632   Budget   452,449   35,414   Agriculture Department (RADU)   105,291   21,707   Social Welfare   2,518,820   19,279   Community Development   7,796,828   12,139   Feeder Roads   1,743,759   12,139   Parks and Gardens   1,615,028   12,139   Environmental Health   704,227   17,138   Rural Housing   246,411   12,139   Environmental Health   704,227   17,138   Rural Housing   246,411   12,139   Social Welfare   2,974,529   285,631   Budget   217,418   34,772   Agriculture Department (RADU)   379,139   21,708   Social Welfare   2,974,529   285,631   Budget   217,418   34,772   Agriculture Department (RADU)   379,139   21,708   Social Welfare   306,841   19,279   Community Development   217,870   19,279   Public Works Department   378,201   12,139   Parks and Gardens   397,598   12,139   Environmental Health   393,498   17,138	9				
Budget		÷			
Social Welfare					
Social Welfare		Agriculture Department (RADU)	3,411,454	45,623	
Community Development				21,708	
Feeder Roads		Community Development		21,707	
Feeder Roads		Public Works Department	2,108,629	14,424	
Environmental Health   198,566   19,279   Rural Housing   187,818   14,424   10   BONO RCC   15,947,115   447,003   - Office of Regional Coordinating Council   6,008,389   285,632   Budget   452,449   35,414   Agriculture Department (RADU)   105,291   21,707   Social Welfare   2,518,820   19,279   Community Development   755,913   19,279   Public Works Department   1,796,828   12,139   Feeder Roads   1,743,759   12,139   Environmental Health   704,227   17,138   Rural Housing   246,411   12,139   Environmental Health   704,227   17,138   Rural Housing   246,411   12,139   24		Feeder Roads		14,424	
Rural Housing		Parks and Gardens	2,335,410	14,424	
10   BONO RCC   15,947,115   447,003   - Office of Regional Coordinating Council   6,008,389   285,632   Budget   452,449   35,414   Agriculture Department (RADU)   105,291   21,707   Social Welfare   2,518,820   19,279   Community Development   755,913   19,279   Public Works Department   1,796,828   12,139   Feeder Roads   1,743,759   12,139   Parks and Gardens   1,615,028   12,139   Environmental Health   704,227   17,138   Rural Housing   246,411   12,139   11   BONO EAST RCC   5,599,366   446,361   - Office of Regional Coordinating Council   2,974,529   285,631   Budget   217,418   34,772   Agriculture Department (RADU)   379,139   21,708   Social Welfare   306,841   19,279   Community Development   217,870   19,279   Public Works Department   378,201   12,139   Feeder Roads   239,725   12,139   Parks and Gardens   397,598   12,139   Environmental Health   393,498   17,138		Environmental Health	198,566		
Office of Regional Coordinating Council         6,008,389         285,632           Budget         452,449         35,414           Agriculture Department (RADU)         105,291         21,707           Social Welfare         2,518,820         19,279           Community Development         755,913         19,279           Public Works Department         1,796,828         12,139           Feeder Roads         1,743,759         12,139           Parks and Gardens         1,615,028         12,139           Environmental Health         704,227         17,138           Rural Housing         246,411         12,139           1         BONO EAST RCC         5,599,366         446,361           Office of Regional Coordinating Council         2,974,529         285,631           Budget         217,418         34,772           Agriculture Department (RADU)         379,139         21,708           Social Welfare         306,841         19,279           Community Development         217,870         19,279           Public Works Department         378,201         12,139           Feeder Roads         239,725         12,139           Parks and Gardens         397,598         12,139 <t< td=""><td></td><td>Rural Housing</td><td>187,818</td><td>14,424</td><td></td></t<>		Rural Housing	187,818	14,424	
Budget 452,449 35,414 Agriculture Department (RADU) 105,291 21,707 Social Welfare 2,518,820 19,279 Community Development 755,913 19,279 Public Works Department 1,796,828 12,139 Feeder Roads 1,743,759 12,139 Parks and Gardens 1,615,028 12,139 Environmental Health 704,227 17,138 Rural Housing 246,411 12,139 BONO EAST RCC 5,599,366 446,361 - Office of Regional Coordinating Council 2,974,529 285,631 Budget 217,418 34,772 Agriculture Department (RADU) 379,139 21,708 Social Welfare 306,841 19,279 Community Development 217,870 19,279 Public Works Department 378,201 12,139 Feeder Roads 239,725 12,139 Parks and Gardens 397,598 12,139 Environmental Health 393,498 17,138	10			447,003	-
Agriculture Department (RADU)       105,291       21,707         Social Welfare       2,518,820       19,279         Community Development       755,913       19,279         Public Works Department       1,796,828       12,139         Feeder Roads       1,743,759       12,139         Parks and Gardens       1,615,028       12,139         Environmental Health       704,227       17,138         Rural Housing       246,411       12,139         11       BONO EAST RCC       5,599,366       446,361       -         Office of Regional Coordinating Council       2,974,529       285,631       -         Budget       217,418       34,772       -         Agriculture Department (RADU)       379,139       21,708         Social Welfare       306,841       19,279         Community Development       217,870       19,279         Public Works Department       378,201       12,139         Feeder Roads       239,725       12,139         Parks and Gardens       397,598       12,139         Environmental Health       393,498       17,138		3			
Social Welfare         2,518,820         19,279           Community Development         755,913         19,279           Public Works Department         1,796,828         12,139           Feeder Roads         1,743,759         12,139           Parks and Gardens         1,615,028         12,139           Environmental Health         704,227         17,138           Rural Housing         246,411         12,139           BONO EAST RCC         5,599,366         446,361         -           Office of Regional Coordinating Council         2,974,529         285,631           Budget         217,418         34,772           Agriculture Department (RADU)         379,139         21,708           Social Welfare         306,841         19,279           Community Development         217,870         19,279           Public Works Department         378,201         12,139           Feeder Roads         239,725         12,139           Parks and Gardens         397,598         12,139           Environmental Health         393,498         17,138					
Community Development         755,913         19,279           Public Works Department         1,796,828         12,139           Feeder Roads         1,743,759         12,139           Parks and Gardens         1,615,028         12,139           Environmental Health         704,227         17,138           Rural Housing         246,411         12,139           11 BONO EAST RCC         5,599,366         446,361         -           Office of Regional Coordinating Council         2,974,529         285,631           Budget         217,418         34,772           Agriculture Department (RADU)         379,139         21,708           Social Welfare         306,841         19,279           Community Development         217,870         19,279           Public Works Department         378,201         12,139           Feeder Roads         239,725         12,139           Parks and Gardens         397,598         12,139           Environmental Health         393,498         17,138					
Public Works Department         1,796,828         12,139           Feeder Roads         1,743,759         12,139           Parks and Gardens         1,615,028         12,139           Environmental Health         704,227         17,138           Rural Housing         246,411         12,139           11 BONO EAST RCC         5,599,366         446,361         -           Office of Regional Coordinating Council         2,974,529         285,631           Budget         217,418         34,772           Agriculture Department (RADU)         379,139         21,708           Social Welfare         306,841         19,279           Community Development         217,870         19,279           Public Works Department         378,201         12,139           Feeder Roads         239,725         12,139           Parks and Gardens         397,598         12,139           Environmental Health         393,498         17,138					
Feeder Roads       1,743,759       12,139         Parks and Gardens       1,615,028       12,139         Environmental Health       704,227       17,138         Rural Housing       246,411       12,139         11 BONO EAST RCC       5,599,366       446,361       -         Office of Regional Coordinating Council       2,974,529       285,631         Budget       217,418       34,772         Agriculture Department (RADU)       379,139       21,708         Social Welfare       306,841       19,279         Community Development       217,870       19,279         Public Works Department       378,201       12,139         Feeder Roads       239,725       12,139         Parks and Gardens       397,598       12,139         Environmental Health       393,498       17,138			-		
Parks and Gardens       1,615,028       12,139         Environmental Health       704,227       17,138         Rural Housing       246,411       12,139         11 BONO EAST RCC       5,599,366       446,361       -         Office of Regional Coordinating Council       2,974,529       285,631         Budget       217,418       34,772         Agriculture Department (RADU)       379,139       21,708         Social Welfare       306,841       19,279         Community Development       217,870       19,279         Public Works Department       378,201       12,139         Feeder Roads       239,725       12,139         Parks and Gardens       397,598       12,139         Environmental Health       393,498       17,138		-			
Environmental Health   704,227   17,138   Rural Housing   246,411   12,139     11   BONO EAST RCC   5,599,366   446,361   - Office of Regional Coordinating Council   2,974,529   285,631   Budget   217,418   34,772   Agriculture Department (RADU)   379,139   21,708   Social Welfare   306,841   19,279   Community Development   217,870   19,279   Public Works Department   378,201   12,139   Feeder Roads   239,725   12,139   Parks and Gardens   397,598   12,139   Environmental Health   393,498   17,138					
Rural Housing       246,411       12,139         11       BONO EAST RCC       5,599,366       446,361       -         Office of Regional Coordinating Council       2,974,529       285,631       -         Budget       217,418       34,772       -         Agriculture Department (RADU)       379,139       21,708         Social Welfare       306,841       19,279         Community Development       217,870       19,279         Public Works Department       378,201       12,139         Feeder Roads       239,725       12,139         Parks and Gardens       397,598       12,139         Environmental Health       393,498       17,138					
11         BONO EAST RCC         5,599,366         446,361         -           Office of Regional Coordinating Council         2,974,529         285,631           Budget         217,418         34,772           Agriculture Department (RADU)         379,139         21,708           Social Welfare         306,841         19,279           Community Development         217,870         19,279           Public Works Department         378,201         12,139           Feeder Roads         239,725         12,139           Parks and Gardens         397,598         12,139           Environmental Health         393,498         17,138					
Office of Regional Coordinating Council         2,974,529         285,631           Budget         217,418         34,772           Agriculture Department (RADU)         379,139         21,708           Social Welfare         306,841         19,279           Community Development         217,870         19,279           Public Works Department         378,201         12,139           Feeder Roads         239,725         12,139           Parks and Gardens         397,598         12,139           Environmental Health         393,498         17,138	11				
Budget       217,418       34,772         Agriculture Department (RADU)       379,139       21,708         Social Welfare       306,841       19,279         Community Development       217,870       19,279         Public Works Department       378,201       12,139         Feeder Roads       239,725       12,139         Parks and Gardens       397,598       12,139         Environmental Health       393,498       17,138				The state of the s	
Agriculture Department (RADU)       379,139       21,708         Social Welfare       306,841       19,279         Community Development       217,870       19,279         Public Works Department       378,201       12,139         Feeder Roads       239,725       12,139         Parks and Gardens       397,598       12,139         Environmental Health       393,498       17,138		<u> </u>			
Social Welfare     306,841     19,279       Community Development     217,870     19,279       Public Works Department     378,201     12,139       Feeder Roads     239,725     12,139       Parks and Gardens     397,598     12,139       Environmental Health     393,498     17,138					
Community Development       217,870       19,279         Public Works Department       378,201       12,139         Feeder Roads       239,725       12,139         Parks and Gardens       397,598       12,139         Environmental Health       393,498       17,138					
Public Works Department       378,201       12,139         Feeder Roads       239,725       12,139         Parks and Gardens       397,598       12,139         Environmental Health       393,498       17,138					
Feeder Roads       239,725       12,139         Parks and Gardens       397,598       12,139         Environmental Health       393,498       17,138					
Parks and Gardens         397,598         12,139           Environmental Health         393,498         17,138		<del></del>			
Rural Housing   94,547   12,139		Environmental Health	393,498	17,138	
		Rural Housing	94,547	12,139	

Appendix 5A: 2025 Indicative Ceilings (GH¢) – OLGS and RCCs

S/N	INSTITUTION	COMPENSATION	GOODS & SERVICES	CAPEX
12	AHAFO RCC	4.360.438	446,362	
	Office of Regional Coordinating Council	1,735,594	285,632	
	Budget	217,418	34,772	
	Agriculture Department (RADU)	379,139	21,707	
	Social Welfare	306,848	19,279	
	Community Development	217,870	19,279	
	Public Works Department	378,201	12,139	
	Feeder Roads	239,725	12,139	
	Parks and Gardens	397,598	12,139	
	Environmental Health	393,498	17,138	
	Rural Housing	94,547	12,139	
13	NORTHERN RCC	14,887,386	465,929	-
	Office of Regional Coordinating Council	6,177,493	285,630	
	Budget	339,895	35,773	
	Agriculture Department (RADU)	2,862,106	24,135	
	Social Welfare	410,351	21,707	
	Community Development	803,212	21,707	
	Public Works Department	1,876,154	14,424	
	Feeder Roads	1,256,265	14,424	
	Parks and Gardens	427,435	14,424	
	Environmental Health	456,570	19,279	
	Rural Housing	277,905	14,424	
14	NORTH EAST RCC	4,360,438	494,277	-
	Office of Regional Coordinating Council	1,735,595	314,192	
	Budget	217,418	35,559	
	Agriculture Department (RADU)	379,139	24,135	
	Social Welfare	306,847	21,707	
	Community Development	217,870	21,707	
	Public Works Department	378,201	14,424	
	Feeder Roads	239,725	14,424	
	Parks and Gardens	397,598	14,424	
	Environmental Health	393,498	19,279	
		04-4-	4 4 4 4 4 4 4 4 4 4 4 4 4 4 4 4 4 4 4 4	
4.5	Rural Housing	94,547	14,424	
15	SAVANNAH RCC	4,566,926	493,635	
15	SAVANNAH RCC Office of Regional Coordinating Council	4,566,926 1,942,083	493,635 314,192	-
15	SAVANNAH RCC Office of Regional Coordinating Council Budget	4,566,926 1,942,083 217,418	493,635 314,192 34,917	-
15	SAVANNAH RCC Office of Regional Coordinating Council Budget Agriculture Department (RADU)	4,566,926 1,942,083 217,418 379,139	493,635 314,192 34,917 24,135	-
15	SAVANNAH RCC Office of Regional Coordinating Council Budget Agriculture Department (RADU) Social Welfare	4,566,926 1,942,083 217,418 379,139 306,847	493,635 314,192 34,917 24,135 21,707	-
15	SAVANNAH RCC Office of Regional Coordinating Council Budget Agriculture Department (RADU) Social Welfare Community Development	4,566,926 1,942,083 217,418 379,139 306,847 217,870	493,635 314,192 34,917 24,135 21,707 21,707	-
15	SAVANNAH RCC Office of Regional Coordinating Council Budget Agriculture Department (RADU) Social Welfare Community Development Public Works Department	4,566,926 1,942,083 217,418 379,139 306,847 217,870 378,201	493,635 314,192 34,917 24,135 21,707 21,707 14,424	-
15	SAVANNAH RCC Office of Regional Coordinating Council Budget Agriculture Department (RADU) Social Welfare Community Development Public Works Department Feeder Roads	4,566,926 1,942,083 217,418 379,139 306,847 217,870 378,201 239,725	493,635 314,192 34,917 24,135 21,707 21,707 14,424 14,424	-
15	SAVANNAH RCC Office of Regional Coordinating Council Budget Agriculture Department (RADU) Social Welfare Community Development Public Works Department Feeder Roads Parks and Gardens	4,566,926 1,942,083 217,418 379,139 306,847 217,870 378,201 239,725 397,598	493,635 314,192 34,917 24,135 21,707 21,707 14,424 14,424 14,424	-
15	SAVANNAH RCC Office of Regional Coordinating Council Budget Agriculture Department (RADU) Social Welfare Community Development Public Works Department Feeder Roads Parks and Gardens Environmental Health	4,566,926 1,942,083 217,418 379,139 306,847 217,870 378,201 239,725 397,598 393,498	493,635 314,192 34,917 24,135 21,707 21,707 14,424 14,424 14,424 19,279	-
	SAVANNAH RCC  Office of Regional Coordinating Council Budget Agriculture Department (RADU) Social Welfare Community Development Public Works Department Feeder Roads Parks and Gardens Environmental Health Rural Housing	4,566,926 1,942,083 217,418 379,139 306,847 217,870 378,201 239,725 397,598 393,498 94,547	493,635 314,192 34,917 24,135 21,707 21,707 14,424 14,424 14,424 19,279 14,424	
15	SAVANNAH RCC Office of Regional Coordinating Council Budget Agriculture Department (RADU) Social Welfare Community Development Public Works Department Feeder Roads Parks and Gardens Environmental Health Rural Housing	4,566,926 1,942,083 217,418 379,139 306,847 217,870 378,201 239,725 397,598 393,498 94,547 13,194,811	493,635 314,192 34,917 24,135 21,707 21,707 14,424 14,424 14,424 19,279 14,424 449,367	
	SAVANNAH RCC  Office of Regional Coordinating Council Budget Agriculture Department (RADU) Social Welfare Community Development Public Works Department Feeder Roads Parks and Gardens Environmental Health Rural Housing UPPER EAST RCC Office of Regional Coordinating Council	4,566,926 1,942,083 217,418 379,139 306,847 217,870 378,201 239,725 397,598 393,498 94,547 13,194,811 4,938,567	493,635 314,192 34,917 24,135 21,707 21,707 14,424 14,424 14,424 19,279 14,424 449,367 269,064	-
	SAVANNAH RCC Office of Regional Coordinating Council Budget Agriculture Department (RADU) Social Welfare Community Development Public Works Department Feeder Roads Parks and Gardens Environmental Health Rural Housing UPPER EAST RCC Office of Regional Coordinating Council Budget	4,566,926 1,942,083 217,418 379,139 306,847 217,870 378,201 239,725 397,598 393,498 94,547 13,194,811 4,938,567 386,366	493,635 314,192 34,917 24,135 21,707 21,707 14,424 14,424 19,279 14,424 449,367 269,064 35,777	-
	SAVANNAH RCC Office of Regional Coordinating Council Budget Agriculture Department (RADU) Social Welfare Community Development Public Works Department Feeder Roads Parks and Gardens Environmental Health Rural Housing UPPER EAST RCC Office of Regional Coordinating Council Budget Agriculture Department (RADU)	4,566,926 1,942,083 217,418 379,139 306,847 217,870 378,201 239,725 397,598 393,498 94,547 13,194,811 4,938,567 386,366 2,065,311	493,635 314,192 34,917 24,135 21,707 21,707 14,424 14,424 19,279 14,424 449,367 269,064 35,777 24,135	-
	SAVANNAH RCC  Office of Regional Coordinating Council Budget Agriculture Department (RADU) Social Welfare Community Development Public Works Department Feeder Roads Parks and Gardens Environmental Health Rural Housing UPPER EAST RCC Office of Regional Coordinating Council Budget Agriculture Department (RADU) Social Welfare	4,566,926 1,942,083 217,418 379,139 306,847 217,870 378,201 239,725 397,598 393,498 94,547 13,194,811 4,938,567 386,366 2,065,311 2,497,290	493,635 314,192 34,917 24,135 21,707 21,707 14,424 14,424 19,279 14,424 449,367 269,064 35,777 24,135 21,707	-
	SAVANNAH RCC  Office of Regional Coordinating Council Budget Agriculture Department (RADU) Social Welfare Community Development Public Works Department Feeder Roads Parks and Gardens Environmental Health Rural Housing UPPER EAST RCC Office of Regional Coordinating Council Budget Agriculture Department (RADU) Social Welfare Community Development	4,566,926 1,942,083 217,418 379,139 306,847 217,870 378,201 239,725 397,598 393,498 94,547 13,194,811 4,938,567 386,366 2,065,311 2,497,290 627,302	493,635 314,192 34,917 24,135 21,707 21,707 14,424 14,424 19,279 14,424 449,367 269,064 35,777 24,135 21,707 21,707	
	SAVANNAH RCC  Office of Regional Coordinating Council Budget Agriculture Department (RADU) Social Welfare Community Development Public Works Department Feeder Roads Parks and Gardens Environmental Health Rural Housing UPPER EAST RCC Office of Regional Coordinating Council Budget Agriculture Department (RADU) Social Welfare Community Development Public Works Department	4,566,926 1,942,083 217,418 379,139 306,847 217,870 378,201 239,725 397,598 393,498 94,547 13,194,811 4,938,567 386,366 2,065,311 2,497,290 627,302 1,288,696	493,635 314,192 34,917 24,135 21,707 21,707 14,424 14,424 19,279 14,424 449,367 269,064 35,777 24,135 21,707 21,707 14,424	-
	SAVANNAH RCC  Office of Regional Coordinating Council Budget Agriculture Department (RADU) Social Welfare Community Development Public Works Department Feeder Roads Parks and Gardens Environmental Health Rural Housing UPPER EAST RCC Office of Regional Coordinating Council Budget Agriculture Department (RADU) Social Welfare Community Development	4,566,926 1,942,083 217,418 379,139 306,847 217,870 378,201 239,725 397,598 393,498 94,547 13,194,811 4,938,567 386,366 2,065,311 2,497,290 627,302	493,635 314,192 34,917 24,135 21,707 21,707 14,424 14,424 19,279 14,424 449,367 269,064 35,777 24,135 21,707 21,707	-
	SAVANNAH RCC  Office of Regional Coordinating Council Budget Agriculture Department (RADU) Social Welfare Community Development Public Works Department Feeder Roads Parks and Gardens Environmental Health Rural Housing UPPER EAST RCC Office of Regional Coordinating Council Budget Agriculture Department (RADU) Social Welfare Community Development Public Works Department Feeder Roads Parks and Gardens	4,566,926 1,942,083 217,418 379,139 306,847 217,870 378,201 239,725 397,598 393,498 94,547 13,194,811 4,938,567 386,366 2,065,311 2,497,290 627,302 1,288,696 731,003 273,645	493,635 314,192 34,917 24,135 21,707 21,707 14,424 14,424 19,279 14,424 449,367 269,064 35,777 24,135 21,707 21,707 14,424 14,424 14,424 14,424	-
	SAVANNAH RCC  Office of Regional Coordinating Council Budget Agriculture Department (RADU) Social Welfare Community Development Public Works Department Feeder Roads Parks and Gardens Environmental Health Rural Housing UPPER EAST RCC Office of Regional Coordinating Council Budget Agriculture Department (RADU) Social Welfare Community Development Public Works Department Feeder Roads Parks and Gardens Environmental Health	4,566,926 1,942,083 217,418 379,139 306,847 217,870 378,201 239,725 397,598 393,498 94,547 13,194,811 4,938,567 386,366 2,065,311 2,497,290 627,302 1,288,696 731,003 273,645 200,991	493,635 314,192 34,917 24,135 21,707 21,707 14,424 14,424 19,279 14,424 449,367 269,064 35,777 24,135 21,707 21,707 14,424 14,424 14,424 14,424 19,279	-
	SAVANNAH RCC  Office of Regional Coordinating Council Budget Agriculture Department (RADU) Social Welfare Community Development Public Works Department Feeder Roads Parks and Gardens Environmental Health Rural Housing UPPER EAST RCC Office of Regional Coordinating Council Budget Agriculture Department (RADU) Social Welfare Community Development Public Works Department Feeder Roads Parks and Gardens	4,566,926 1,942,083 217,418 379,139 306,847 217,870 378,201 239,725 397,598 393,498 94,547 13,194,811 4,938,567 386,366 2,065,311 2,497,290 627,302 1,288,696 731,003 273,645	493,635 314,192 34,917 24,135 21,707 21,707 14,424 14,424 19,279 14,424 449,367 269,064 35,777 24,135 21,707 21,707 14,424 14,424 14,424 14,424	-
16	SAVANNAH RCC  Office of Regional Coordinating Council Budget Agriculture Department (RADU) Social Welfare Community Development Public Works Department Feeder Roads Parks and Gardens Environmental Health Rural Housing UPPER EAST RCC Office of Regional Coordinating Council Budget Agriculture Department (RADU) Social Welfare Community Development Public Works Department Feeder Roads Parks and Gardens Environmental Health Rural Housing	4,566,926 1,942,083 217,418 379,139 306,847 217,870 378,201 239,725 397,598 393,498 94,547 13,194,811 4,938,567 386,366 2,065,311 2,497,290 627,302 1,288,696 731,003 273,645 200,991 185,640 8,593,702 4,175,816	493,635 314,192 34,917 24,135 21,707 21,707 14,424 14,424 19,279 14,424 449,367 269,064 35,777 24,135 21,707 21,707 14,424 14,424 14,424 14,424 14,424 14,424 14,424 14,424 14,424 14,424 14,424 14,424 14,424 14,424 14,424	-
16	SAVANNAH RCC  Office of Regional Coordinating Council Budget Agriculture Department (RADU) Social Welfare Community Development Public Works Department Feeder Roads Parks and Gardens Environmental Health Rural Housing UPPER EAST RCC Office of Regional Coordinating Council Budget Agriculture Department (RADU) Social Welfare Community Development Public Works Department Feeder Roads Parks and Gardens Environmental Health Rural Housing UPPER WEST RCC Office of Regional Coordinating Council	4,566,926 1,942,083 217,418 379,139 306,847 217,870 378,201 239,725 397,598 393,498 94,547 13,194,811 4,938,567 386,366 2,065,311 2,497,290 627,302 1,288,696 731,003 273,645 200,991 185,640 8,593,702	493,635 314,192 34,917 24,135 21,707 21,707 14,424 14,424 19,279 14,424 449,367 269,064 35,777 24,135 21,707 21,707 14,424	-
16	SAVANNAH RCC  Office of Regional Coordinating Council Budget Agriculture Department (RADU) Social Welfare Community Development Public Works Department Feeder Roads Parks and Gardens Environmental Health Rural Housing UPPER EAST RCC Office of Regional Coordinating Council Budget Agriculture Department (RADU) Social Welfare Community Development Public Works Department Feeder Roads Parks and Gardens Environmental Health Rural Housing UPPER WEST RCC	4,566,926 1,942,083 217,418 379,139 306,847 217,870 378,201 239,725 397,598 393,498 94,547 13,194,811 4,938,567 386,366 2,065,311 2,497,290 627,302 1,288,696 731,003 273,645 200,991 185,640 8,593,702 4,175,816	493,635 314,192 34,917 24,135 21,707 21,707 14,424 14,424 19,279 14,424 449,367 269,064 35,777 24,135 21,707 21,707 14,424 14,424 14,424 14,424 14,424 14,424 14,424 14,424 14,424 14,424 14,424 14,424 14,424 14,424 14,424	-
16	SAVANNAH RCC  Office of Regional Coordinating Council Budget Agriculture Department (RADU) Social Welfare Community Development Public Works Department Feeder Roads Parks and Gardens Environmental Health Rural Housing UPPER EAST RCC Office of Regional Coordinating Council Budget Agriculture Department (RADU) Social Welfare Community Development Public Works Department Feeder Roads Parks and Gardens Environmental Health Rural Housing UPPER WEST RCC Office of Regional Coordinating Council	4,566,926 1,942,083 217,418 379,139 306,847 217,870 378,201 239,725 397,598 393,498 94,547 13,194,811 4,938,567 386,366 2,065,311 2,497,290 627,302 1,288,696 731,003 273,645 200,991 185,640 8,593,702 4,175,816 292,891	493,635 314,192 34,917 24,135 21,707 21,707 14,424 14,424 19,279 14,424 449,367 269,064 35,777 24,135 21,707 21,707 14,424 14,424 14,424 19,279 14,424 14,424 19,279 14,424 14,424 19,279 14,424 14,424 19,279	-
16	SAVANNAH RCC  Office of Regional Coordinating Council Budget Agriculture Department (RADU) Social Welfare Community Development Public Works Department Feeder Roads Parks and Gardens Environmental Health Rural Housing UPPER EAST RCC Office of Regional Coordinating Council Budget Agriculture Department (RADU) Social Welfare Community Development Public Works Department Feeder Roads Parks and Gardens Environmental Health Rural Housing UPPER EAST RCC Office Offic	4,566,926 1,942,083 217,418 379,139 306,847 217,870 378,201 239,725 397,598 393,498 94,547 13,194,811 4,938,567 386,366 2,065,311 2,497,290 627,302 1,288,696 731,003 273,645 200,991 185,640 8,593,702 4,175,816 292,891 1,421,328	493,635 314,192 34,917 24,135 21,707 21,707 14,424 14,424 19,279 14,424 449,367 269,064 35,777 24,135 21,707 21,707 14,424 14,424 14,424 14,424 14,424 14,424 14,424 14,424 14,424 14,424 14,424 14,424 17,279 18,279 18,279 18,279 18,279 18,279 18,279 18,210 18,279 18,210 26,641 37,702 24,135 21,707 21,707	-
16	SAVANNAH RCC  Office of Regional Coordinating Council Budget Agriculture Department (RADU) Social Welfare Community Development Public Works Department Feeder Roads Parks and Gardens Environmental Health Rural Housing UPPER EAST RCC Office of Regional Coordinating Council Budget Agriculture Department (RADU) Social Welfare Community Development Public Works Department Feeder Roads Parks and Gardens Environmental Health Rural Housing UPPER EAST RCC Office of Regional Coordinating Council Budget Agriculture Department Feeder Roads Parks and Gardens Environmental Health Rural Housing UPPER WEST RCC Office of Regional Coordinating Council Budget Agriculture Department (RADU) Social Welfare	4,566,926 1,942,083 217,418 379,139 306,847 217,870 378,201 239,725 397,598 393,498 94,547 13,194,811 4,938,567 386,366 2,065,311 2,497,290 627,302 1,288,696 731,003 273,645 200,991 185,640 8,593,702 4,175,816 292,891 1,421,328 429,952	493,635 314,192 34,917 24,135 21,707 21,707 14,424 14,424 19,279 14,424 449,367 269,064 35,777 24,135 21,707 21,707 14,424 14,424 14,424 19,279 14,424 14,424 19,279 21,707 21,707 21,707	-
16	SAVANNAH RCC  Office of Regional Coordinating Council Budget Agriculture Department (RADU) Social Welfare Community Development Public Works Department Feeder Roads Parks and Gardens Environmental Health Rural Housing UPPER EAST RCC Office of Regional Coordinating Council Budget Agriculture Department (RADU) Social Welfare Community Development Public Works Department Feeder Roads Parks and Gardens Environmental Health Rural Housing UPPER EAST RCC Office Offic	4,566,926 1,942,083 217,418 379,139 306,847 217,870 378,201 239,725 397,598 393,498 94,547 13,194,811 4,938,567 386,366 2,065,311 2,497,290 627,302 1,288,696 731,003 273,645 200,991 185,640 8,593,702 4,175,816 292,891 1,421,328 429,952 490,393	493,635 314,192 34,917 24,135 21,707 21,707 14,424 14,424 19,279 14,424 449,367 269,064 35,777 24,135 21,707 21,707 14,424 14,424 14,424 14,424 14,424 14,424 14,424 14,424 14,424 14,424 14,424 14,424 17,279 18,279 18,279 18,279 18,279 18,279 18,279 18,210 18,279 18,210 26,641 37,702 24,135 21,707 21,707	-
16	SAVANNAH RCC  Office of Regional Coordinating Council Budget Agriculture Department (RADU) Social Welfare Community Development Public Works Department Feeder Roads Parks and Gardens Environmental Health Rural Housing UPPER EAST RCC Office of Regional Coordinating Council Budget Agriculture Department (RADU) Social Welfare Community Development Public Works Department Feeder Roads Parks and Gardens Environmental Health Rural Housing UPPER EAST RCC Office Offic	4,566,926 1,942,083 217,418 379,139 306,847 217,870 378,201 239,725 397,598 393,498 94,547 13,194,811 4,938,567 386,366 2,065,311 2,497,290 627,302 1,288,696 731,003 273,645 200,991 185,640 8,593,702 4,175,816 292,891 1,421,328 429,952 490,393 147,645	493,635 314,192 34,917 24,135 21,707 21,707 14,424 14,424 14,424 19,279 14,424 449,367 269,064 35,777 24,135 21,707 21,707 14,424 14,424 19,279 14,424 14,424 19,279 14,424 14,424 19,279 14,424 14,424 14,424 14,424 14,424 14,424 14,424 14,424 14,424 14,424 14,424	
16	SAVANNAH RCC  Office of Regional Coordinating Council Budget Agriculture Department (RADU) Social Welfare Community Development Public Works Department Feeder Roads Parks and Gardens Environmental Health Rural Housing UPPER EAST RCC Office of Regional Coordinating Council Budget Agriculture Department (RADU) Social Welfare Community Development Public Works Department Feeder Roads Parks and Gardens Environmental Health Rural Housing UPPER EAST RCC Office Offic	4,566,926 1,942,083 217,418 379,139 306,847 217,870 378,201 239,725 397,598 393,498 94,547 13,194,811 4,938,567 386,366 2,065,311 2,497,290 627,302 1,288,696 731,003 273,645 200,991 185,640 8,593,702 4,175,816 292,891 1,421,328 429,952 490,393 147,645 729,720	493,635 314,192 34,917 24,135 21,707 21,707 14,424 14,424 19,279 14,424 449,367 269,064 35,777 24,135 21,707 21,707 14,424 14,424 19,279 14,424 14,424 19,279 14,424 14,424 19,279 14,424 14,424 19,279 14,424 14,424 19,279 14,424 14,424 19,279 14,424 14,424 19,279 14,424 14,424 14,424 19,279 14,424 14,424 14,424 14,424 14,424	-
16	SAVANNAH RCC  Office of Regional Coordinating Council Budget Agriculture Department (RADU) Social Welfare Community Development Public Works Department Feeder Roads Parks and Gardens Environmental Health Rural Housing UPPER EAST RCC Office of Regional Coordinating Council Budget Agriculture Department (RADU) Social Welfare Community Development Public Works Department Feeder Roads Parks and Gardens Environmental Health Rural Housing UPPER EAST RCC Office of Regional Coordinating Council Budget Agriculture Department Feeder Roads Parks and Gardens Environmental Health Rural Housing UPPER WEST RCC Office of Regional Coordinating Council Budget Agriculture Department (RADU) Social Welfare Community Development Public Works Department Feeder Roads Parks and Gardens	4,566,926 1,942,083 217,418 379,139 306,847 217,870 378,201 239,725 397,598 393,498 94,547 13,194,811 4,938,567 386,366 2,065,311 2,497,290 627,302 1,288,696 731,003 273,645 200,991 185,640 8,593,702 4,175,816 292,891 1,421,328 429,952 490,393 147,645 729,720 378,950	493,635 314,192 34,917 24,135 21,707 21,707 14,424 14,424 14,424 19,279 14,424 449,367 269,064 35,777 24,135 21,707 21,707 14,424 14,424 19,279 14,424 14,424 19,279 14,424 14,424 19,279 14,424 14,424 14,424 14,424 14,424 14,424 14,424 14,424 14,424 14,424 14,424	- 30,000,000

Appendix 6: 2025 MMDAs Indicative Ceilings (GH¢) – Greater Accra Region

REGIO		<b>Appena</b> i MDA	X 0.		COMPENSATION	indic	acive	Cilli			S AND SERV			i di i c	291011		CAPEX			Other S	Sources			
CODE	No.	MMDAs		Capital	Amount	Wrks. Dept.	Roads	Agric.	Physical Planning	Budget & Rating Dept.	Waste Mgt. Dept.	Legal Dept.	Dept. of HR	Dept. of Statistics	Social Welfare & Comm. Dev.	Total Goods & Services	Capital Expenditure	DACF-RFG Capacity Grant	DACF-RFG Investment Grant	Secondary Cities	SOCO Project	UNICEF-ISS	SIGRA	Grand Total
		CCRA REGION		Oapitai	Allivuiit	Wika. Dept.	Nodus	Agric.	I lailling	Dept.	Бері.	<b>рер</b> і.	Dept. Of The	Otatistics	COMMIN. DEV.	a del vides	Lapenditure	Orant	Orant	Oluca	TOOOD 1 TOJECT	OHAOD	Oloka	
101		Accra Metro	3	Accra	29,417,137	13,368	16,041	13,368	10,694	8,021	8,021	5,347	5,347	5,347	24,596	110,149	_	41,571	1,355,306					1,561,306
102		Ada East	1	Ada Foah	5,579,689	10,000	10,041	13,368	8,021	0,021	0,021	- 0,011	4,278	4,010	14,972	44,648	_	41,571	1,344,642			_		1,446,142
103		Shai-Osudoku	1	Dodowa	5,320,272	-	-	13,368	8,021		-	_	4,278	4,010	14,972	44,648	-	41,571	1,365,971			_		1,467,471
104	-	Ga West	2	Amasaman	5,694,511	10,694	16,041	16,041	9,625		-		5,347	5,347	17,110	80,205	-	41,571	1,355,306			_		1,505,306
105		Tema Metro	3	Tema	21.292.110	13.368	16,041	13.368	10,694	8.021	8.021	5,347	5,347	5.347	24.596	110.149	-	41,571	1,365,971			_		1,571,971
106	_	Ga East	2	Abokobi	13,713,164	10,694	16,041	16,041	9,625	-	-	-	5,347	5,347	17,110	80,205	-	41,571	1,365,971			-		1,515,971
107		Ga South	2	Amanfrom	10,053,309	10,694	16,041	16,041	9,625		-		5,347	5,347	17,110	80,205	-	41,571	1,344,642					1,494,642
108		Ashiaman Mun	2	Ashaiman	10,800,179	10,694	16,041	16,041	9,625	-	-	-	5,347	5,347	17,110	80,205	-	41,571	1,355,306			-		1,505,306
109	9	Adenta	2	Adenta	7,727,251	10,694	16,041	16,041	9,625	-	-	-	5,347	5,347	17,110	80,205	-	41,571	1,365,971			-		1,515,971
110	10	Ledzokuku	2	Teshie	11,806,359	10,694	16,041	16,041	9,625	-	-	-	5,347	5,347	17,110	80,205	-	41,571	1,355,306			-		1,505,306
111	11	Ada West	1	Sege	6,268,225	9,625		13,368	8,021		-		4,278	4,010	14,972	54,272	-	41,571	1,291,320			-		1,392,820
112	12	Ningo-Prampram	1	Prampram	10,053,309	9,625	-	13,368	8,021	-	-	-	4,278	4,010	14,972	54,272	-	41,571	1,355,306			-		1,456,806
113	13	Ga Central	2	Sowutuom	12,828,150	10,694	16,041	16,041	9,625	-	-	-	5,347	5,347	17,110	80,205	-	41,571	1,312,649			-		1,462,649
114	14	La-Nkwantanang	2	Madina	9,505,143	10,694	16,041	16,041	9,625	-	-	-	5,347	5,347	17,110	80,205	-	41,571	1,355,306			-		1,505,306
115	15	Kpone Katamanso	2	Kpone	6,980,743	10,694	16,041	16,041	9,625		-	-	5,347	5,347	17,110	80,205	-	41,571	1,365,971			-		1,515,971
116	16	La Dade-Kotopon	2	La	10,999,877	10,694	16,041	16,041	9,625	-	-	-	5,347	5,347	17,110	80,205	-	41,571	1,355,306			-		1,505,306
117	17	Okaikwei North	2	Abeka	5,918,528	10,694	16,041	16,041	9,625	-	-	-	5,347	5,347	17,110	80,205	-	41,571	981,132			-		1,131,132
118	18	Ablekuma North	2	Ablekuma North	5,918,528	10,694	16,041	16,041	9,625	-	-	-	5,347	5,347	17,110	80,205	-	41,571	1,333,978			-		1,483,978
119	19	Ablekuma West	2	Dansoman	5,918,528	10,694	16,041	16,041	9,625	-	-	-	5,347	5,347	17,110	80,205	-	41,571	1,344,642			-		1,494,642
401	20	Ayawaso East	2	Nima	5,918,528	10,694	16,041	16,041	9,625	-	-	-	5,347	5,347	17,110	80,205	-	41,571	1,344,642			-		1,494,642
402	21	Ayawaso North	2	NewTown	5,918,528	10,694	16,041	16,041	9,625		-	-	5,347	5,347	17,110	80,205	-	41,571	991,796			-		1,141,796
403	22	Ayawaso West	2	Dzorw ulu	5,918,528	10,694	16,041	16,041	9,625	-	-	-	5,347	5,347	17,110	80,205	-	41,571	1,365,971			-		1,515,971
404	23	Ga North	2	Ofankor	5,918,528	10,694	16,041	16,041	9,625	-	-	-	5,347	5,347	17,110	80,205	-	41,571	1,333,978			-		1,483,978
405	24	Weija-Gbawe	2	Weija	12,701,655	10,694	16,041	16,041	9,625	-	-	-	5,347	5,347	17,110	80,205	-	41,571	1,355,306			-		1,505,306
406	_	Tema West	2	Tema	5,918,528	10,694	16,041	16,041	9,625	-	-	-	5,347	5,347	17,110	80,205	-	41,571	1,365,971			-		1,515,971
407	26	Krowor	2	Nungua	5,918,528	10,694	16,041	16,041	9,625	-	-	-	5,347	5,347	17,110	80,205	-	41,571	1,002,461					1,152,461
408	27	Ablekuma Central	2	Latebiokorshie	5,918,528	10,694	16,041	16,041	9,625	-	-	-	5,347	5,347	17,110	80,205	-	41,571	1,344,642					1,494,642
		Ayawaso Central	2	Kokomlemle	5,918,528	10,694	16,041	16,041	9,625		-	-	5,347	5,347	17,110	80,205	-	41,571	1,333,978					1,483,978
410	29	Korle Klottey	2	Osu	5,918,528	10,694	16,041	16,041	9,625	-	-	-	5,347	5,347	17,110	80,205	-	41,571	1,365,971					1,515,971
TOTAL					261,763,413	291,947	401,026	449,150	274,837	16,041	16,041	10,694	150,786	149,717	502,620	2,262,859		1,205,559	38,074,718					42,342,718

## Appendix 6: 2025 MMDAs Indicative Ceilings (GH¢) - Volta and Oti Regions

REGION		naix 6: A			COMPENSATION						S AND SER\						CAPEX			Other S	Sources			
ODE N	lo. N	IMDAs		Capital	Amount	Wrks. Dept.	Roads	Agric.	Physical Planning	Budget & Rating Dept.	Waste Mgt. Dept.	Legal Dept.	Dept. of HR	Dept. of Statistics	Social Welfare & Comm. Dev.	Total Goods & Services	Capital Expenditure	DACF-RFG Capacity Grant	DACF-RFG Investment Grant	Secondary Cities	SOCO Project	UNICEF-ISS SW&CD	SIGRA	Grand Total
OLTA F	REGIC	ON							0	0	0	0	0	0	0									
ODE N	lo. N	MMDAs	Status	Capital	-	-	-		-		-	-	-	-	-									
120	1 C	Central Tongu	1	Adidome	5,630,642	9,625	-	13,368	8,021	-	-	-	4,278	4,010	14,972	54,272	-	41,571	1,013,125			-		1,114,62
121	2 A	katsi South	1	Akatsi	7,362,455	9,625	-	13,368	8,021	-	-	-	4,278	4,010	14,972	54,272	-	41,571	1,376,635			-		1,478,13
122	3 H	lo Mun	2	Но	11,112,899	10,694	16,041	16,041	9,625	-	-	-	5,347	5,347	17,110	80,205	-	41,571	1,365,971	28,519,521		-		30,035,49
123	4 H	łohoe Mun	2	Hohoe	9,719,162	10,694	16,041	16,041	9,625	-	-	-	5,347	5,347	17,110	80,205	-	41,571	1,355,306	19,039,817		-		20,545,12
126	5 K	Ceta Mun	2	Keta	7,320,060	10,694	16,041	16,041	9,625	-	-	-	5,347	5,347	17,110	80,205	-	41,571	1,365,971			-		1,515,97
127	6 K	Cetu South	2	Denu	6,859,682	10,694	16,041	16,041	9,625	-	-	-	5,347	5,347	17,110	80,205	-	41,571	1,376,635			-		1,526,63
131	7 S	South Tongu	1	Sogakope	6,964,068	9,625	-	13,368	8,021	-	-	-	4,278	4,010	14,972	54,272	-	41,571	1,355,306			-		1,456,80
132	8 A	gortime Ziope	1	Kpetoe	5,803,611	9,625	-	13,368	8,021	-	-	-	4,278	4,010	14,972	54,272	-	41,571	1,333,978			-		1,435,47
134	9 S	South Dayi	1	Kpeve	5,544,778	9,625	-	13,368	8,021		-	-	4,278	4,010	14,972	54,272	-	41,571	1,365,971			-		1,467,47
137 1	10 K	Cetu North	2	Dzodze	5,863,177	10,694	16,041	16,041	9,625		-	-	5,347	5,347	17,110	80,205	-	41,571	1,365,971			-		1,515,97
138 1	11 A	katsi North	1	Ave Dakpa	5,368,512	9,625	-	13,368	8,021	-	-	-	4,278	4,010	14,972	54,272	-	41,571	1,355,306			-	460,450	1,456,80
139 1	12 A	fadzato South	1	Ve Golokwati	4,777,206	9,625	-	13,368	8,021	-	-	-	4,278	4,010	14,972	54,272	-	41,571	1,355,306			-		1,456,80
140 1	13 A	daklu	1	Adaklu Waya	3,984,513	9,625	-	13,368	8,021		-	-	4,278	4,010	14,972	54,272	-	41,571	1,365,971			-		1,467,47
141 1	14 N	lorth Tongu	1	Battor Dugame	5,230,136	9,625	-	13,368	8,021	-	-	-	4,278	4,010	14,972	54,272	-	41,571	1,376,635			-		1,478,13
128 1	15 K	(pando Mun	2	Kpando	6,385,379	10,694	16,041	16,041	9,625	-	-	-	5,347	5,347	17,110	80,205	-	41,571	1,355,306			-		1,505,30
144 1	16 N	lorth Dayi	1	Anfoega	4,608,217	9,625	-	13,368	8,021	-	-	-	4,278	4,010	14,972	54,272	-	41,571	1,376,635			-		1,478,13
143 1	17 H	lo West	1	Dzolokpuita	5,677,601	9,625	-	13,368	8,021	-	-	-	4,278	4,010	14,972	54,272	-	41,571	1,365,971			-		1,467,47
145 1	18 A	ınloga	1	Anloga	3,984,513	9,625	-	13,368	8,021	-	-	-	4,278	4,010	14,972	54,272	-	41,571	1,365,971			-	460,450	1,467,47
OTAL					112,196,608	179,660	96,246	256,657	153,994				83,414	80,205	282,323	1,132,499		748,278	24,191,970	47,559,338		-	920,900	73,869,308
TI									0	0	0	0	0	0	0									
ODE N	lo. N	MMDAs	Status	Capital	-	-	-	-	-	-	-	-	-	-	-									
124	1 J	asikan	1	Jasikan	5,836,205	9,625	-	13,368	8,021	-	-	-	4,278	4,010	14,972	54,272	-	41,571	1,333,978			-		1,435,47
125	2 K	(adjebi	1	Kadjebi	6,164,031	9,625	-	13,368	8,021		-	-	4,278	4,010	14,972	54,272	-	41,571	1,333,978			-		1,435,47
129	3 K	rachi West	1	Kete Krachi	5,226,889	9,625	-	13,368	8,021	-	-	-	4,278	4,010	14,972	54,272	-	41,571	1,002,461		13,854,119	-		14,958,08
130	4 N	Ikwanta South	2	Nkwanta	6,196,033	10,694	16,041	16,041	9,625	-	-	-	5,347	5,347	17,110	80,205	-	41,571	1,355,306		13,543,944	-		15,049,25
133	5 K	(rachi East	2	Dambai	6,266,603	10,694	16,041	16,041	9,625	-	-	-	5,347	5,347	17,110	80,205	-	41,571	1,365,971	6,260,460	14,164,293	-		21,940,72
135	6 B	Biakoye	1	Nkonya	4,655,949	9,625	-	13,368	8,021	-	-	-	4,278	4,010	14,972	54,272	-	41,571	1,323,313			-		1,424,81
136	7 N	Ikwanta North	1	Kpasa	4,480,380	9,625	-	13,368	8,021	-	-	-	4,278	4,010	14,972	54,272	-	41,571	1,365,971		13,621,488	-		15,088,95
142	8 K	(rachi Nchumuru	1	Chinderi	3,538,949	9,625	-	13,368	8,021	-	-	-	4,278	4,010	14,972	54,272	-	41,571	1,002,461			-		1,103,96
	9 G	Guan	1	Likpe Mate	1,931,080	9,625	-	13,368	8,021	-	-	-	4,278	4,010	14,972	54,272		41,571	1,323,313					1,424,81
OTAL					44,296,118	166,000	60,000	235,000	75,393				40,637	38,766	139,023	540,316		374,139	11,406,752	6,260,460	55,183,844			73,861,556

Appendix 6: 2025 MMDAs Indicative Ceilings (GH¢) – Eastern Region

REGION /	MMDA			COMPENSATION							/ICE TRANS	REGIO SFER				CAPEX			Other	Sources			
CODE No	. MMDAs		Capital	Amount	Wrks. Dept.	Roads	Agric	Physical Planning	Budget & Rating	Waste Mgt.	Legal Dept.	Dept. of HR	Dept. of Statistics	Social Welfare & Comm. Dev.	Total Goods & Services	Capital Expenditure	DACF-RFG Capacity	DACF-RFG Investment	Secondary Cities	SOCO Project	UNICEF-ISS	SIGRA	Grand Total
EASTERN		H - '	Japitai .	Amount	wrks. Dept.	Rodus	Agric.	Plailing	Dept.	Dept.	рерг.	Debr. of uk	Statistics	Collilli. Dev.	a Services	Expenditure	Grant	Grant	Cities	3000 Project	SWACD	SIGRA	
CODE No		Status Capit	tal		-	-		-	-		_	_	-	-									-
	Kwahu Afram Plains																						
150 1	North	1 Donk	orkrom	7,025,564	9,625	-	13,368	8,021	-	-	-	4,278	4,010	14,972	54,272	-	41,571	1,365,971			-		1,467,471
151 2	Akwapim North	2 Akwa	apim	8,718,841	10,694	16,041	16,041	9,625	-	-	-	5,347	5,347	17,110	80,205	-	41,571	1,376,635			-		1,526,635
152 3	Nsawam Adoagyiri Mun	2 Nsaw	vam	11,143,897	10,694	16,041	16,041	9,625	-	-	-	5,347	5,347	17,110	80,205	-	41,571	1,365,971					1,515,971
153 4	Asuogyaman	1 Atimp	poku	8,739,034	9,625	-	13,368	8,021	-	-	-	4,278	4,010	14,972	54,272	-	41,571	1,023,790					1,125,290
154 5	Birim North	1 New	Abirem	9,029,781	9,625	-	13,368	8,021	-	-	-	4,278	4,010	14,972	54,272	-	41,571	1,376,635			-		1,478,135
155 6	Birim South	1 Akim	Swedru	6,337,865	9,625	-	13,368	8,021	-	-	-	4,278	4,010	14,972	54,272	-	41,571	1,355,306			-		1,456,806
156 7	Abuakwa South	2 Kibi		7,206,902	10,694	16,041	16,041	9,625	-	-	-	5,347	5,347	17,110	80,205	-	41,571	1,387,300	9,418,550		-		10,955,850
157 8	Fanteakwa North	1 Bego	oro	7,793,869	9,625	-	13,368	8,021	-	-	-	4,278	4,010	14,972	54,272	-	41,571	991,796			-		1,093,296
158 9	Kwaebibirem	2 Kade	)	7,912,326	10,694	16,041	16,041	9,625	-	-	-	5,347	5,347	17,110	80,205	-	41,571	1,002,461			-		1,152,461
159 10	Kwahu South	1 Mpra	ieso	8,414,214	9,625	-	13,368	8,021	-	-	-	4,278	4,010	14,972	54,272	-	41,571	1,333,978			-		1,435,478
160 1	Lower Manya Krobo	2 Odun	nase	9,048,569	10,694	16,041	16,041	9,625	-	-	-	5,347	5,347	17,110	80,205	-	41,571	1,376,635	20,725,430		-		22,252,065
161 12	New Juaben South	2 Kofor	ridua	13,513,472	10,694	16,041	16,041	9,625	-	-	-	5,347	5,347	17,110	80,205	-	41,571	1,387,300	28,313,406		-		29,850,706
162 13	Suhum	2 Suhu	ım	11,682,273	10,694	16,041	16,041	9,625	-	-	-	5,347	5,347	17,110	80,205	-	41,571	1,355,306			-		1,505,306
163 14	West Akim	2 Asam	nakese	10,887,648	10,694	16,041	16,041	9,625	-	-	-	5,347	5,347	17,110	80,205	-	41,571	1,365,971	12,058,498		-		13,574,469
164 15	Yilo Krobo	2 Soma	anya	10,360,430	10,694	16,041	16,041	9,625	-	-	-	5,347	5,347	17,110	80,205	-	41,571	1,376,635			-		1,526,635
165 16	Atiwa West	1 Kwat	beng	6,458,468	9,625	-	13,368	8,021	-	-	-	4,278	4,010	14,972	54,272	-	41,571	1,365,971			-		1,467,471
166 17	Kwahu West	2 Nkaw	vkaw	11,152,621	10,694	16,041	16,041	9,625	-	-	-	5,347	5,347	17,110	80,205	-	41,571	1,376,635			-		1,526,635
167 18	-11	1 Ases		5,975,647	9,625	-	13,368	8,021	-	-	-	4,278	4,010	14,972	54,272	-	41,571	1,355,306			-		1,456,806
168 19		1 Abetit		6,820,427	9,625	-	13,368	8,021	-	-	-	4,278	4,010	14,972	54,272	-	41,571	981,132			-		1,082,632
169 20		2 Akim		11,252,328	10,694	16,041	16,041	9,625	-	-	-	5,347	5,347	17,110	80,205	-	41,571	1,355,306	16,746,504		-	<del></del>	18,251,810
170 2	,	1 Ofoas		6,706,670	9,625	-	13,368	8,021	-	-	-	4,278	4,010	14,972	54,272	-	41,571	1,376,635			-		1,478,135
171 22	P. Denkyembuor	1 Akwa	atia	6,030,347	9,625	-	13,368	8,021	-	-	-	4,278	4,010	14,972	54,272	-	41,571	1,365,971			-		1,467,471
470	Kwahu Afram Plains	_		£ 707 /05	0.00=		40.000	0.001				4.0=0	4010	44.0=0	F4.0=0		44.5-4	4 040 10-					4 444 222
-	South	1 Tease		5,787,465	9,625	-	13,368	8,021	-	-	-	4,278	4,010	14,972	54,272	-	41,571	1,013,125			-		1,114,625
173 24	,	1 Coalt		4,000,929	9,625	-	13,368	8,021	-	-	-	4,278	4,010	14,972	54,272	-	41,571	1,333,978			-		1,435,478
-	Akuapem South	1 Aburi		8,836,138	9,625	-	13,368	8,021	-	-	-	4,278 4,278	4,010	14,972	54,272 54,272	-	41,571	1,365,971			-		1,467,471
175 26	- ''	1 Adeis		8,667,195 8,040,123	9,625 10,694	- 16,041	13,368 16,041	8,021 9,625	-	-	-	4,278 5,347	4,010 5,347	14,972	54,272 80,205	-	41,571 41,571	970,467 1,365,971			-		1,071,967 1,515,971
176 27 177 28		2 Effidu	ırantumi	5,413,850	10,694	16,041	16,041	9,625	-	-	-	5,347 5,347	5,347 5,347	17,110 17,110	80,205	-	41,571	1,365,971			-		1,515,971
177 20		1 Aduk		3,843,860	9,625	10,041	13.368	9,025 8,021			-	5,34 <i>1</i> 4,278	5,347 4,010	14,972	54,272	-	41,571	1,344,642			-		1,494,042
179 30		1 Aduk 1 Anyir	-	4,407,941	9,625	-	13,368	8,021	-		-	4,278	4,010	14,972	54,272	-	41,571	1,365,971					1,467,471
180 3		1 Anyli		4,407,941	9,625	-	13,368	8,021	-		-	4,278	4,010	14,972	54,272	-	41,571	1,305,971			-		1,467,471
181 32		1 Mans		3,505,567	9,625	-	13,368	8,021	-			4,278	4,010	14,972	54,272	-	41,571	1,344,042					1,440,142
	Achiase	1 Achia		4,000,929	9,625	-	13,368	8,021			-	4,278	4,010	14,972	54,272	-	41,571	1,376,635				<del></del>	1,478,135
TOTAL	/ / CONTROL	, ACINC		252,781,956	620,000	390.000	890.000	,				155,064	149,717	521,869	2,128,114		1,371,843	42.842.654	87.262.387				134.085.041

Appendix 6: 2025 MMDAs Indicative Ceilings (GH¢) – Central Region

REGION	1 / M	MDA			COMPENSATION				G	OG GOOD	S AND SERV	ICE TRAN	SFER				CAPEX			Other S	ources			
CODE	No.	MMDAs		Capital	Amount	Wrks. Dept.	Roads	Agric.	Physical Planning	Budget & Rating Dept.	Waste Mgt. Dept.	Legal Dept.	Dept. of HR	Dept. of Statistics	Social Welfare & Comm. Dev.	Total Goods & Services	Capital Expenditure	DACF-RFG Capacity Grant	DACF-RFG Investment Grant	Secondary Cities	SOCO Project	UNICEF-ISS SW&CD	SIGRA	Grand Total
CENTR	AL R	REGION							0	0	0	0	0	0	0									
CODE	No.	MMDAs	Status	Capital	-	-	-	-	-	-	-	-	-	-	-									-
190	1	Abura/ Asebu/ Kwamankese	1	Abura Dunkwa	7,830,884	9,625	-	13,368	8,021	-	-	-	4,278	4,010	14,972	54,272	-	41,571	970,467			-		1,071,967
191	2	Agona West	2	Swedru	9,683,058	10,694	16,041	16,041	9,625	-	-	-	5,347	5,347	17,110	80,205	-	41,571	1,365,971	23,753,961		-		25,269,932
192	3	Ajumako/Enyan/Esiam	1	Ajumako	8,310,716	9,625	-	13,368	8,021	-	-	-	4,278	4,010	14,972	54,272	-	41,571	1,344,642			-		1,446,142
193	4	Asikuma-Odoben- Brakwa-Breman	1	Breman Asikuma	7,661,351	9,625	_	13,368	8,021	-	-	-	4,278	4,010	14,972	54,272	-	41,571	981,132			-		1,082,632
194	5	Assin Fosu	2	Assin Fosu	9,493,839	10,694	16,041	16,041	9,625	-	-	-	5,347	5,347	17,110	80,205	-	41,571	1,365,971	8,887,135		-		10,403,106
195	6	Effutu	2	Winneba	9,860,255	10,694	16,041	16,041	9,625	-	-	-	5,347	5,347	17,110	80,205	-	41,571	1,344,642			-		1,494,642
196	7	Cape Coast	3	Cape Coast	20,635,109	13,368	16,041	13,368	10,694	8,021	8,021	5,347	5,347	5,347	24,596	110,149	-	41,571	1,355,306			-		1,561,306
197	8	Gomoa West	1	Apam	6,684,132	9,625	-	13,368	8,021	-	-	-	4,278	4,010	14,972	54,272	-	41,571	1,344,642			-		1,446,142
198	9	Komenda-Edina-Eguafo- Abrim	2	Elmina	8,740,403	10,694	16,041	16,041	9,625	-	-	-	5,347	5,347	17,110	80,205	-	41,571	1,365,971			-		1,515,971
199	10	Mfantsiman Mun	2	Saltpond	8,960,112	10,694	16,041	16,041	9,625	-	-	-	5,347	5,347	17,110	80,205	-	41,571	1,355,306	26,278,304		-		27,783,610
200	11	Twifu Ati Morkwa	1	Twifu Praso	7,376,808	9,625	-	13,368	8,021	-	-	-	4,278	4,010	14,972	54,272	-	41,571	1,355,306			-		1,456,806
201	12	Upper Denkyira East	2	Dunkwa-un-	8,708,925	10,694	16,041	16,041	9,625	-	-	-	5,347	5,347	17,110	80,205	-	41,571	1,344,642			-		1,494,642
202	13	Assin South	1	Kyekewere /	6,419,129	9,625	-	13,368	8,021		-		4,278	4,010	14,972	54,272	_	41,571	1.344.642			-		1,446,142
203	14	Gomoa Central	1	Afransi	6,170,207	9,625	-	13,368	8,021	-	-	-	4,278	4,010	14,972	54,272	-	41,571	1,333,978			-		1,435,478
204	15	Awutu Senya	1	Awutu Beraku	8,254,039	9,625	-	13,368	8,021	-	-	-	4,278	4,010	14,972	54,272	-	41,571	1,344,642			-		1,446,142
205	16	Upper Denkyira West	1	Diaso	4,942,224	9,625	-	13,368	8,021	-	-	-	4,278	4,010	14,972	54,272	-	41,571	981,132			-		1,082,632
206	17	Agona East	1	Nsaba	6,360,676	9,625	-	13,368	8,021	-	-	-	4,278	4,010	14,972	54,272	-	41,571	1,344,642			-		1,446,142
207	18	Awutu Senya East	2	Kasoa	10,024,003	10,694	16,041	16,041	9,625	-	-	-	5,347	5,347	17,110	80,205	-	41,571	1,355,306	52,027,277		-		53,532,583
208	19	Ekumfi	1	Essarkyir	4,609,481	9,625	-	13,368	8,021	-	-	-	4,278	4,010	14,972	54,272	-	41,571	1,333,978			-		1,435,478
209	20	Hemang Lower Denkyira	1	Hemang	5,825,910	9,625		13,368	8,021	-	-	-	4,278	4,010	14,972	54,272	-	41,571	1,333,978			-		1,435,478
210	21	Assin North	1	Assin Bereku	1,366,576	9,625	-	13,368	8,021	-	-	-	4,278	4,010	14,972	54,272	-	41,571	1,344,642			-		1,446,142
211	22	Gomoa East	1	Potsin	1,490,510	9,625	-	13,368	8,021	-	-	-	4,278	4,010	14,972	54,272	-	41,571	1,291,320			-		1,392,820
TOTAL					169,408,348	417,000	240,000	585,000	190,354	8,021	8,021	5,347	102,663	98,920	353,973	1,431,397		914,562	28,502,258	110,946,676				142,125,934

Appendix 6: 2025 MMDAs Indicative Ceilings (GH¢) – Western and Western North Regions

REGION		MDA			COMPENSATION					<u> </u>	S AND SERV						CAPEX			Other S	ources			
CODE I	No.	MMDAs		Capital	Amount	Wrks. Dept.	Roads	Agric.	Physical Planning	Budget & Rating Dept.	Waste Mgt. Dept.	Legal Dept.	Dept. of HR	Dept. of Statistics	Social Welfare & Comm. Dev.	Total Goods & Services	Capital Expenditure	DACF-RFG Capacity Grant	DACF-RFG Investment Grant	Secondary Cities	SOCO Project	UNICEF-ISS SW&CD	SIGRA	Grand Total
NESTE	RN R	EGION							0	0	0	0	0	0	0									
CODE	No.	MMDAs	Status	Capital	-	-	-	-	-	-	-	-	-	-	-									-
220	1	Ahanta West	2	Agona Nkwanta	8,359,363	10,694	16,041	16,041	9,625	-	-		5,347	5,347	17,110	80,205	-	41,571	1,365,971	12,840,194		-		14,356,165
223	2	Jomoro	2	Half-Assini	5,933,640	10,694	16,041	16,041	9,625	-	-	-	5,347	5,347	17,110	80,205	-	41,571	1,013,125			-		1,163,125
225	3	Wassa East	1	Daboase	7,007,568	9,625	-	16,041	8,021	-	-	-	4,278	4,010	14,972	56,946	-	41,571	1,365,971			-		1,472,471
226	4	Nzema East Municipal	2	Axim	5,843,275	10,694	16,041	16,041	9,625	-	-	-	5,347	5,347	17,110	80,205	-	41,571	1,333,978			-		1,483,978
228	5	Sekondi Takoradi Metro	3	Sekondi	25,356,725	13,368	16,041	16,041	10,694	8,021	8,021	5,347	5,347	5,347	25,131	113,357	-	41,571	1,365,971			-		1,577,971
229	6	Wassa Amenfi West	2	Asankragua	6,317,382	10,694	16,041	16,041	9,625	-	-	-	5,347	5,347	17,110	80,205	-	41,571	1,013,125			-		1,163,125
		Tarkwa Nsuaem																						
230	7	Municipal	2	Tarkwa	10,244,594	10,694	16,041	16,041	9,625	-	-	-	5,347	5,347	17,110	80,205	-	41,571	1,002,461			-		1,152,461
232	8	Wassa Amenfi East	2	Akropong	6,518,923	10,694	16,041	16,041	9,625	-	-	-	5,347	5,347	17,110	80,205	-	41,571	1,365,971			-		1,515,971
233	9	Shama	1	Shama	8,041,656	9,625	-	13,368	8,021	-	-	-	4,278	4,010	14,972	54,272	-	41,571	991,796			-		1,093,296
234	10	Prestea-Huni-Valley	2	Bogoso	7,185,800	10,694	16,041	16,041	9,625	-	-	-	5,347	5,347	17,110	80,205	-	41,571	1,355,306			-		1,505,306
236	11	Ellembele	1	Nkroful	6,309,859	9,625	-	13,368	8,021	-	-	-	4,278	4,010	14,972	54,272	-	41,571	981,132			-		1,082,632
238	12	Amenfi Central	1	Manso Amenfi	3,700,436	9,625	-	13,368	8,021	-	-	-	4,278	4,010	14,972	54,272	-	41,571	991,796			-		1,093,296
239	13	Mpohor	1	Mpohor	5,064,640	9,625	-	13,368	8,021	-	-	-	4,278	4,010	14,972	54,272	-	41,571	1,365,971			-		1,467,471
	14	Effia Kwesimintsim	2	Kwesimintim	3,700,436	10,694	16,041	16,041	9,625	-	-	-	5,347	5,347	17,110	80,205	-	41,571	1,376,635	39,405,338		-		40,931,973
OTAL					109,584,299	275,000	270,000	400,000	127,794	8,021	8,021	5,347	69,511	68,175	236,873	1,029,034		581,994	16,889,209	52,245,532				71,059,241
NESTER	RN N	IORTH REGION							0	0	0	0	0	0	0									
CODE	No.	MMDAs	Status	Capital		-	-		-	-			-	-	-									-
221	1	Aowin	2	Enchi	5,698,963	10,694	16,041	16,041	9,625	-	-	-	5,347	5,347	17,110	80,205	-	41,571	1,013,125			-		1,163,125
222	2	Bibiani Anhwiaso Bekwai	i 2	Bibiani	11,609,430	10,694	16,041	16,041	9,625				5,347	5,347	17,110	80,205	-	41,571	1,034,454			-		1,184,454
224	3	Juaboso	1	Juaboso	5,482,423	9,625	-	13,368	8,021	-	-	-	4,278	4,010	14,972	54,272	-	41,571	1,376,635			-		1,478,135
227	4	Sefwi Wiawso Municipal	2	Sefwi Wiawso	6,665,949	10,694	16,041	16,041	9,625	-	-	-	5,347	5,347	17,110	80,205	-	41,571	1,365,971	14,391,584		-		15,907,555
231	5	Bia West	1	Essam-Dabiso	5,627,357	9,625	-	13,368	8,021	-	-	-	4,278	4,010	14,972	54,272	-	41,571	1,333,978			-		1,435,478
235	6	Sefwi Akontombra	1	Akontombra	3,934,720	9,625	-	13,368	8,021	-	-	-	4,278	4,010	14,972	54,272	-	41,571	991,796			-		1,093,296
237	7	Bia East	1	Adabokrom	3,177,649	9,625	-	16,041	8,021	-	-	-	4,278	4,010	14,972	56,946	-	41,571	1,365,971			-		1,472,471
240	8	Suaman	1	Dadieso	8,353,710	9,625	-	13,368	8,021	-	-	-	4,278	4,010	14,972	54,272	-	41,571	1,013,125			-		1,114,625
241	9	Bodi	1	Bodi	3,772,421	9,625	-	16,041	8,021	-	-	-	4,278	4,010	14,972	56,946	-	41,571	1,365,971			-		1,472,471
TOTAL					54,322,621	168,000	90,000	250,000	76,997				41,707	40,103	141,161	571,596		374,139	10,861,026	14,391,584				26,321,610

Appendix 6: 2025 MMDAs Indicative Ceilings (GH¢) – Ashanti Region

REGION	/ MMDA			COMPENSATION				G	OG GOOD	S AND SERV	ICE TRAN	SFER				CAPEX			Other S	Sources			
									Budget &					Social			DACF-RFG	DACF-RFG					المسالة
								Physical	Rating	Waste Mgt.	Legal		Dept. of	Welfare &	Total Goods	Capital	Capacity	Investment	Secondary		UNICEF-ISS		Grand Total
CODE	No. MMDAs		Capital	Amount	Wrks. Dept.	Roads	Agric.	Planning	Dept.	Dept.	Dept.	Dept. of HR	Statistics	Comm. Dev.	& Services	Expenditure	Grant	Grant	Cities	SOCO Project		SIGRA	
	TI REGION		Cupital	7	TTTTO DOP!	110440	7.9	0	0	0	0	0	0	0	u 00.11000	Диропанато	o. a.i.	0.0	0100			0.0.0.	
CODE	No. MMDAs	Status	s Capital	-	-		-	-	-	-	-	-		-									-
250	1 Adansi South	1	New Edubiase	6,859,783	9,625	-	13,368	8,021	-	-	-	4,278	4,010	14,972	54,272	-	41,571	1,355,306	i		-		1,456,806
251	2 Obuasi	2	Obuasi	10,901,005	10,694	16,041	16,041	9,625	-	-	-	5,347	5,347	17,110	80,205	-	41,571	1,365,971	20,734,263		-		22,250,234
252	3 Sekyere South	1	Agona	11,748,316	9,625	-	13,368	8,021	-	-	-	4,278	4,010	14,972	54,272	-	41,571	1,344,642	!		-		1,446,142
253	4 Ahafo Ano North	2	Тера	9,337,094	10,694	16,041	16,041	9,625	-	-	-	5,347	5,347	17,110	80,205	-	41,571	1,355,306	4,861,958		-		6,367,264
254	5 Ahafo Ano South East	1	Mankranso	4,863,935	9,625	-	13,368	8,021	-	-	-	4,278	4,010	14,972	54,272	-	41,571	1,323,313	1		-		1,424,813
255	6 Bekwai Municipal	2	Bekwai	11,493,385	10,694	16,041	16,041	9,625	-	-	-	5,347	5,347	17,110	80,205	-	41,571	1,365,971			-		1,515,97
256	7 Amansie West	1	Nkwanta	6,495,679	9,625	-	13,368	8,021	-	-	-	4,278	4,010	14,972	54,272	-	41,571	1,376,635	i		-		1,478,135
	Asante Akim /		Konongo-																				
257	8 Central Mun	2	Odumase	15,333,661	10,694	16,041	16,041	9,625	-	-	-	5,347	5,347	17,110	80,205	-	41,571	1,365,971			-		1,515,971
258	9 Asante Akim South	2	Juaso	8,933,092	10,694	16,041	16,041	9,625	-	-	-	5,347	5,347	17,110	80,205	-	41,571	1,355,306	i		-		1,505,306
259	10 Atwima Nwabiagya	2	Nkawie	10,128,163	10,694	16,041	16,041	9,625	-	-	-	5,347	5,347	17,110	80,205	-	41,571	1,365,971			-		1,515,971
260	11 Bosomtwe	1	Kuntenase	12,368,096	9,625	-	13,368	8,021	-	-	-	4,278	4,010	14,972	54,272	-	41,571	1,013,125	i		-		1,114,625
261	12 Ejisu	2	Ejisu	12,510,568	10,694	16,041	16,041	9,625	-	-	-	5,347	5,347	17,110	80,205	-	41,571	1,365,971			-		1,515,971
262	13 Ejura Seky redumasi	2	Ejura	12,410,635	10,694	16,041	16,041	9,625	-	-	-	5,347	5,347	17,110	80,205	-	41,571	1,365,971			-		1,515,971
263		3	Kumasi	36,850,315	13,368	16,041	13,368	10,694	8,021	8,021	5,347	5,347	5,347	24,596	110,149	-	41,571	1,355,306			-		1,561,306
_	_	2	Mamponteng	10,607,707	10,694	16,041	16,041	9,625	-	-	-	5,347	5,347	17,110	80,205	-	41,571	1,387,300	45,125,323		-		46,662,623
_	16 Offinso Municipal	2	Offinso	11,546,888	10,694	16,041	16,041	9,625	-	-	-	5,347	5,347	17,110	80,205	-	41,571	981,132			-		1,131,132
	17 Sekyere East	1	Effiduase	9,655,329	9,625	-	13,368	8,021	-	-	-	4,278	4,010	14,972	54,272	-	41,571	1,002,461			-		1,103,961
	18 Mampong	2	Mampong	13,162,184	10,694	16,041	16,041	9,625	-	-	-	5,347	5,347	17,110	80,205	-	41,571	1,355,306	i		-		1,505,306
_	19 Adansi North	1	Fomena	7,425,067	9,625	-	13,368	8,021	-	-	-	4,278	4,010	14,972	54,272	-	41,571	1,365,971			-		1,467,471
	20 Amansie Central	1	Jacobu	8,219,143	9,625	-	13,368	8,021	-	-	-	4,278	4,010	14,972	54,272	-	41,571	1,376,635			-		1,478,135
	21 Atwima Mponua	1	Nyinahin	7,451,978	9,625	-	13,368	8,021	-	-	-	4,278	4,010	14,972	54,272		41,571	1,355,306	i		-		1,456,806
	22 Offinso North	1	Akomadan	8,010,183	9,625	-	13,368	8,021	-	-	-	4,278	4,010	14,972	54,272	-	41,571	991,796			-		1,093,296
_	23 Afigya Kwabre South	1	Kodie	12,419,569	9,625	-	13,368	8,021	-	-	-	4,278	4,010	14,972	54,272	-	41,571	991,796			-		1,093,296
-	24 Bosome Freho	1	Asiwa	6,177,326	9,625	-	13,368	8,021	-	-	-	4,278	4,010	14,972	54,272	-	41,571	1,365,971			-		1,467,471
	25 Atwima Kwanwoma	1	Foase	6,495,679	9,625 9,625	-	13,368	8,021	-	-	-	4,278 4,278	4,010 4,010	14,972 14,972	54,272 54,272	-	41,571 41,571	1,355,306	1		-		1,456,806 1,467,471
	26 Sekyere Kumawu 27 Sekyere Central	1	Kumawu Nsuta	5,487,012 8,699,304	9,625	-	13,368 13,368	8,021 8,021	-	-	-	4,278	4,010	14,972	54,272	-	41,571	1,365,971 1,333,978			-		1,435,478
	28 Asokore Mampong	2		10,949,812	10,694	16,041	16,041	9,625		-		5,347	5,347	17,110	80,205	-	41,571	1,344,642			-		1,494,642
			Asokore				-		-												-		
	29 Asante Akim North	1	Agogo	11,318,855	9,625	-	13,368	8,021	-	-	-	4,278	4,010	14,972	54,272	-	41,571	1,355,306			-		1,456,806
	30 Sekyere Afram Plains	7	Drobonso	3,786,716	9,625	16 041	14,734	8,021	-	-	-	4,278	4,010	14,972	55,638	-	41,571	1,355,306			-	+	1,459,361
	31 Oforikrom 32 Kwadaso	2	Oforikrom	8,501,175 8,613,983	10,694 10,694	16,041 16,041	16,041	9,625 9,625	-	-	-	5,347 5,347	5,347 5,347	17,110 17,110	80,205 80,205	-	41,571 41,571	1,376,635 1,365,971	1		-	+	1,526,635 1,515,971
	32 Kwadaso 33 Old Tafo	2	Kwadaso Old Tafo	7,809,630	10,694	16,041	16,041 16,041	9,625	-	-		5,347	5,347	17,110	80,205	-	41,571	1,365,971	25,904,352		-	+	27,420,323
_	33 Old Tato 34 Asokwa	2	Asokwa	7,809,630 8,851,833	10,694	16,041	16,041	9,625	-	-		5,347	5,347	17,110	80,205	-	41,571	1,365,971	-		-	+	29,995,213
	35 Suame	2	Suame	10.569.294	10,694	16,041	16,041	9,625	-	-		5,347	5,347	17,110	80,205	-	41,571	1,355,306			-		32,374,991
	36 Juaben	2	Juaben	6,392,723	10,694	16,041	16,041	9,625	-	-		5,347	5,347	17,110	80,205	-	41,571	1,365,971	30,003,003		-	+	1,515,97
	37 Ahafo Ano South West	1	Dwinyama	8,588,322	9,625	10,041	13,368	8.021	-			4,278	4.010	14,972	54,272	-	41,571	991,796	+		· ·	+	1,093,296
	38 Amansie South	1	Edubia Edubia	8,588,322 4,905,663	9,625	-	13,368	8,021	-	-		4,278	4,010	14,972	54,272	-	41,571	1,365,971			-	+	1,093,296
	39 North	1		6,446,046	-	-		8.021	-	-				-		-					-	+	1,456,806
_	40 Akrofuom	1	Barekese Akrofuom	6,446,046 4,509,847	9,625 9,625	-	13,368 13,368	8,021	-	-		4,278 4,278	4,010 4,010	14,972 14,972	54,272 54,272	-	41,571 41,571	1,355,306 1,365,971	1		-	-	1,456,80
	41 Adansi Asokwa	1	Asokwa	4,509,647 5,555,191	9,625	-	13,368	8,021	-	-		4,278	4,010	14,972	54,272	-	41,571	1,365,971			-	-	1,467,47
	42 Obuasi East	1	Tutuka	7,154,993	9,625	-	13,368	8.021	-	-		4,278	4,010	14,972	54,272	-	41,571	1,365,306			-	-	1,467,47
-	43 Afigya Kwabre North	1	Boaman	4,369,612	9,625	-	13,368	8.021	-	-		4,278	4,010	14,972	54,272	-	41,571	1,023,790			-	+	1,430,60
TOTAL	+o   Aligya Kwabie NOITI	11	DUAITIAN	4,309,612	9,625 817,000	570.000	.,	376,430	8.021	8.021	5.347		197.840	691.904	2.857.744	-	1.787.553	56.000.213			_		217,298,26

Appendix 6: 2025 MMDAs Indicative Ceilings (GH¢) — Ahafo, Bono East and Bono Regions

REGIO	N / MMDA			COMPENSATION				G	OG GOOD	S AND SERV	ICE TRANS	SFER				CAPEX			Other S	ources			
								Physical	Budget & Rating	Waste Mgt.	Legal		Dept. of	Social Welfare &	Total Goods	Capital	DACF-RFG Capacity	DACF-RFG Investment	Secondary		UNICEF-ISS		Grand Total
CODE	No. MMDAs D REGION		Capital	Amount	Wrks. Dept.	Roads	Agric.	Planning	Dept.	Dept.	Dept.	Dept. of HR	Statistics	Comm. Dev.	& Services	Expenditure	Grant	Grant	Cities	SOCO Project	SW&CD	SIGRA	
	No. MMDAs	Statue	Capital	-			_	-	,		-	U	U	-	1								
290	Asunafo North Municipal	_	Goaso	10,603,445	10,694	16,041	16,041	9,625	-	-		5,347	5,347	17,110	80,205	-	41,571	1,365,971	14,384,018		-		15,899,989
291	2 Asutifi North	1	Kenyasi	7,259,769	9,625	-	13.368	8.021		-		4,278	4.010	14,972		_	41,571	1,365,971	14,004,010				1,467,471
230	3 Tano South	2	Bechem	11,381,391	10,694	16,041	16,041	9,625	-	-	_	5,347	5,347	17,110		-	41,571	1,376,635			_		1,526,635
312	4 Asutifi South	1	Hwidiem	5,313,704	9,625	-	13,368	8,021	-	-	-	4,278	4,010	14.972		-	41,571	1,387,300			-		1,488,800
307	5 Asunafo South	1	Kukuom	7,157,332	9,625	-	16,041	8,021	-	-	-	4,278	4,010	14,972		-	41,571	1,333,978			-		1,440,478
308	6 Tano North	2	Nkwanta	5,313,704	10,694	16,041	16,041	9,625	-	-	-	5,347	5,347	17,110	80,205	-	41,571	1,365,971			-		1,515,971
TOTA				47,029,344	114,000	90,000	170,000	52,935	-			28,874	28,072	96,246	406,106		249,426	8,195,826	14,384,018				23,339,344
	FACT DEGION							-	-	-	-	-	-	-									
	No. MMDAs	Status	Capital	-	-	-	-	-	-	-	- 0	-	_ U	-	' -								
292	1 Atebubu Amantin	2	Atebubu	8.444.342	10.694	16,041	16,041	9,625	-	-		5,347	5,347	17,110	80.205	_	41,571	1,323,313			_		1,473,313
296	Kintampo North Municipa	1 2	Kintampo	12,339,132	10,694	16,041	16,041	9,625	-	_	-	5,347	5,347	17,110		_	41,571	981,132			_		1,131,132
290	Nkoranza South	31 Z	Kiritarripu	12,339,132	10,054	10,041	10,041	9,023	-	-	-	3,341	3,347	17,110	00,200	-	41,371	301,132			-		1, 131, 132
297	3 Municipal	2	Nkoranza	8,218,355	10,694	16,041	16,041	9,625	_	_	_	5,347	5,347	17,110	80,205	_	41,571	1,355,306	11,510,368		_		13,015,674
298	4 Sene West	1	Kwame Danso	7,665,384	9.625	-	13,368	8,021		_	-	4,278	4,010	14,972	-	_	41,571	1,333,978	11,010,000		_		1,435,478
301	5 Techiman Municipal	2	Techiman	10,716,161	10,694	16,041	16,041	9,625	-	-		5,347	5,347	17,110		-	41,571	1,387,300	42,880,074		-		44,417,374
303	6 Pru East	1	Yeji	6,107,468	9,625	-	13,368	8,021		-	-	4,278	4,010	14,972		-	41,571	1,344,642	42,000,014		-		1,446,142
306	10 Kintampo South	1	Jema	8,833,821	9,625	-	13,368	8,021	-	-	_	4,278	4,010	14,972		-	41,571	1,013,125			-		1,114,625
311	7 Nkoranza North	1	Busunya	6,928,411	9,625	-	13,368	8,021	-	-	-	4,278	4,010	14,972		-	41,571	1,333,978			-		1,435,478
313	8 Techiman North	1	Tuobodom	8,929,597	9,625	-	13,368	8,021	-	-	-	4,278	4,010	14,972	54,272	-	41,571	1,365,971			-		1,467,471
314	9 Sene East	1	Kajaji	4,981,016	9,625	-	13,368	8,021	-	-	-	4,278	4,010	14,972	54,272	-	41,571	1,323,313			-		1,424,813
317	11 Pru West	1	Prang	2,650,015	9,625	-	13,368	8,021	-	-	-	4,278	4,010	14,972	54,272	-	41,571	1,013,125			-		1,114,625
TOTA				85,813,702	206,000	120,000	295,000	94,642	-			51,331	49,460	173,243	700,727		457,281	13,775,183	54,390,442			-	69,476,125
	REGION							0	- (		- 0	- 0	- 0	-									
	No. MMDAs	Status	Capital	-	-	-	-	-	-	-	-	_	-	-	1								
293	Berekum East	2	Berekum	7,650,651	10.694	16,041	16,041	9,625	-	-	-	5,347	5,347	17,110	80,205	-	41,571	1,387,300	20.664.275		-		22,201,575
	Domaa Central																						
294	2 Municipal	2	Dormaa Ahinkro	8,055,709	10,694	16,041	16,041	9,625	-	-	-	5,347	5,347	17,110	80,205	-	41,571	1,376,635	10,177,325		-		11,703,960
295	3 Jaman South	2	Drobo	8,707,348	10,694	16,041	16,041	9,625	-	-	-	5,347	5,347	17,110	80,205	-	41,571	970,467			-		1,120,467
299	4 Sunyani Municipal	2	Sunyani	10,167,144	10,694	16,041	16,041	9,625	-	-	-	5,347	5,347	17,110	80,205	-	41,571	1,365,971	35,411,690		-		36,927,661
302	11 Wechi Municipal	2	Wenchi	12,615,236	10,694	16,041	16,041	9,625	-	-	-	5,347	5,347	17,110		-	41,571	1,355,306			-		1,505,306
304	12 Tain	1	Nsawkaw	9,034,802	9,625	-	13,368	8,021	-	-	-	4,278	4,010	14,972		-	41,571	1,355,306			-		1,456,806
305	5 Jaman North	1	Sampa	7,272,342	9,625	-	13,368	8,021	-	-	-	4,278	4,010	14,972		-	41,571	1,365,971			-		1,467,471
309	6 Sunyani West	1	Odumasi	12,609,704	9,625	-	13,368	8,021	-	-	-	4,278	4,010	14,972		-	41,571	1,344,642			-		1,446,142
310	7 Dormaa East	1	Wamfie	6,707,856	9,625	-	16,041	8,021	-	-	-	4,278	4,010	14,972		-	41,571	1,355,306			-		1,461,806
315	8 Banda	1	Banda Ahenkro	4,172,167	9,625	-	13,368	8,021	-	-	-	4,278	4,010	14,972	54,272	-	41,571	1,312,649			-		1,414,149
240	0		NU NU 1	E E70 000	0.005		40.000	0.004				4.070	4.040	44.070	E4 070		44 574	4 205 074					4 407 474
316 318	9 Dormaa West 10 Berekum West	1	Nkran Nkwanta Jinijini	5,573,239 3,576,275	9,625 9.625	-	13,368 13.368	8,021 8,021	-	-	-	4,278 4,278	4,010 4.010	14,972 14,972		-	41,571 41,571	1,365,971 1,344,642			-		1,467,471 1,446,142
TOTA			Juliliu	3,5/6,2/5 96,142,472	9,625	150.000	330,000	104,267				4,278 56,678	4,010 54,807	14,972	783,606		41,5/1	1,344,642	66.253.289				1,446,142 83,618,955
TOTA				96.142.4/2	226.000	130.000	330.000	104,26/				30,078	34,807	190,354	/83,606		498.852	15,900,166	00.233.289				05.018.95

Appendix 6: 2025 MMDAs Indicative Ceilings (GH¢) — Northern, Savannah and North East Regions

REGIO	N / MMDA			COMPENSATION				G	OG GOOD	S AND SERV	ICE TRANS	FER		_		CAPEX	_		Other S	Sources			
									Budget &					Social			DACF-RFG	DACF-RFG					Grand Total
								Physical	Rating	Waste Mgt.	Legal		Dept. of	Welfare &	Total Goods	Capital	Capacity	Investment	Secondary		UNICEF-ISS		orana rotan
CODE	No. MMDAs		Capital	Amount	Wrks. Dept.	Roads	Agric.	Planning	Dept.	Dept.	Dept.	Dept. of HR	Statistics	Comm. Dev.	& Services	Expenditure	Grant	Grant	Cities	SOCO Project	SW&CD	SIGRA	l
	IERN REGION							0	0	0	0	0	0	0									
	No. MMDAs	Status	2.1p. 11	-	-	-	-	-	-	-	-	-	-	-									
331	1 Yendi Municipal	2	Yendi	6,892,051	10,694	16,041	16,041	9,625	-	-	-	5,347	5,347	17,110	80,205	-	41,571	1,365,971	14,473,531	14,086,750	-		30,076,252
334	2 Gushiegu	2	Gusheigu	2,951,507	10,694	16,041	16,041	9,625	-	-	-	5,347	5,347	17,110	80,205	-	41,571	1,376,635		14,396,924	-		15,923,559
335	3 Nanumba North	2	Bimbilla	6,689,729	10,694	16,041	16,041	9,625	-	-	-	5,347	5,347	17,110	80,205	-	41,571	1,023,790		13,931,662	-		15,105,452
336	4 Saboba	2	Saboba	4,921,831	9,625	-	13,368	8,021 9.625	-	-	-	4,278 5.347	4,010	14,972	54,272	-	41,571	970,467		14,707,099	-		15,779,066 1.515.97
337	5 Savelugu	2	Sav elugu	6,688,279	10,694	16,041	16,041		-	-	-	-7-	5,347	17,110	80,205	-	41,571	1,365,971			-		7 7 -
338	6 Tolon	1	Tolon	10,510,408	9,625	-	13,368	8,021	-	-	-	4,278	4,010	14,972	54,272	-	41,571	1,344,642			-		1,446,142
339	7 Tamale Metropolis	3	Tamale	25,758,946	13,368	16,041	16,041	10,694	8,021	8,021	5,347	5,347	5,347	24,596	112,822	-	41,571	1,376,635		16,568,146	-		18,155,78
342	8 Zabzugu	1	Zabzugu	4,455,064	9,625	-	13,368	8,021	-	-	-	4,278	4,010	14,972	54,272	-	41,571	1,013,125			-		1,114,62
346	9 Karaga	1	Karaga	5,836,825	9,625	-	13,368	8,021	-	-	-	4,278	4,010	14,972	54,272	-	41,571	1,002,461		14,862,186	-		15,966,147
347	10 Nanumba South	1	Wulensi	4,848,485	9,625	-	13,368	8,021	-	-	-	4,278	4,010	14,972	54,272	-	41,571	1,023,790			-	460,450	1,125,29
349	11 Kpandai	1	Kpandai	5,376,210	9,625	-	13,368	8,021	-	-	-	4,278	4,010	14,972	54,272	-	41,571	1,344,642			-		1,446,142
351	12 Mion	1	Sang	5,323,844	9,625	-	13,368	8,021	-	-	-	4,278	4,010	14,972	54,272	-	41,571	1,365,971			-	460,450	
352	13 Sagnerigu	2	Sagnerigu	4,631,692	10,694	16,041	16,041	9,625	-	-	-	5,347	5,347	17,110	80,205	-	41,571	1,376,635	63,162,923	16,645,690	-		81,335,247
353	14 Tatale Sanguli	1	Tatale	4,974,764	9,625	-	13,368	8,021	-	-	-	4,278	4,010	14,972	54,272	-	41,571	991,796		15,017,273	-		16,110,569
355	15 Kumbungu	1	Kumbungu	3,827,777	9,625	-	13,368	8,021	-	-	-	4,278	4,010	14,972	54,272	-	41,571	1,013,125			-	460,450	1,114,625
356	16 Nanton	1	Nanton	3,754,220	9,625	-	13,368	8,021	-	-	-	4,278	4,010	14,972	54,272	-	41,571	1,376,635			-		1,478,135
TOTAL			1	107,441,633	305,000	180,000	430,000	139,023	8,021	8,021	5,347	74,858	72,185	259,865	1,056,571	•	665,136	19,332,291	77,636,454	120,215,730	-	1,381,350	219,160,475
SAVA	INAH REGION							0	0	0	0	0	0	0									
CODE	MMDAs	Status	Capital	-	-	-	-	-	-	-	-	-	-	-									-
330	1 Bole	1	Bole	6,250,313	9,625	-	13,368	8,021	-	-	-	4,278	4,010	14,972	54,272	-	41,571	1,323,313		13,776,575	-		15,201,388
332	2 East Gonja	2	Salaga	5,322,212	10,694	16,041	16,041	9,625	-	-	-	5,347	5,347	17,110	80,205	-	41,571	1,365,971	7,370,084		-		8,886,05
340	3 West Gonja	1	Damango	4,963,508	9,625	-	13,368	8,021	-	-	-	4,278	4,010	14,972	54,272	-	41,571	1,355,306	7,093,980		-		8,550,78
343	4 Sawla Tuna Kalba	1	Sawla	5,199,535	9,625	-	13,368	8,021	-	-	-	4,278	4,010	14,972	54,272	-	41,571	991,796		14,939,730	-		16,033,026
345	5 Central Gonja	1	Buipe	4,759,447	9,625	-	13,368	8,021	-	-	-	4,278	4,010	14,972	54,272	-	41,571	1,344,642			-		1,446,142
350	6 North Gonja	1	Daboy a	4,170,067	9,625	-	13,368	8,021	-	-	-	4,278	4,010	14,972	54,272	-	41,571	991,796		14,009,206	-		15,102,502
358	7 North East Gonja	1	Kpalbe	3,001,630	9,625	-	13,368	8,021	-	-	-	4,278	4,010	14,972	54,272	-	41,571	1,013,125		13,699,031	-		14,813,656
TOTAL				33,666,711	128,000	30,000	180,000	57,748	-	-	-	31,013	29,409	106,940	405,839		290,997	8,385,949	14,464,064	56,424,542	-		80,033,555
NORTI	EAST REGION							0	0	0	0	0	0	0									
CODE	MMDAs	Status	Capital	-	-	-	-	-	-	-	-	-	-	-									-
333	1 East Mamprusi	2	Gambaga	3,131,793	10,694	16,041	16,041	9,625	-	-	-	5,347	5,347	17,110	80,205	-	41,571	1,344,642	18,298,482	15,715,166	-		35,508,290
341	2 West Mamprusi	2	Walewale	3,116,443	10,694	16,041	16,041	9,625	-	-	-	5,347	5,347	17,110	80,205	-	41,571	1,344,642		15,249,904	-		16,744,546
344	3 Bunkpurugu Nakpanduri	1	Bunkpurugu	3,670,050	9,625	-	13,368	8,021	-	-	-	4,278	4,010	14,972	54,272	-	41,571	1,013,125		16,025,341	-		17,139,966
348	4 Chereponi	1	Chereponi	4,831,662	9,625	-	13,368	8,021	-	-	-	4,278	4,010	14,972	54,272	-	41,571	1,376,635		14,319,381	-		15,797,516
354	5 Mamprugu Moagduri	1	Yagaba	4,363,531	9,625	-	13,368	8,021	-		-	4,278	4,010	14,972	54,272	-	41,571	1,002,461		15,094,817	-		16,198,778
357	6 Yunyoo Nasuan	1	Yunyoo	1,756,448	9,625	-	13,368	8,021	-	-	-	4,278	4,010	14,972	54,272	-	41,571	1,365,971		15,947,797	-		17,415,268
TOTAL				20,869,927	112,000	60,000	160,000	51,331				27,805	26,735	94,108	377,500		249,426	7,447,476	18,298,482	92,352,406			118,804,364

Appendix 6: 2025 MMDAs Indicative Ceilings (GH¢) — Upper East and Upper West Regions

REGION	N / MMDA			COMPENSATION				G	OG GOOD	S AND SER\	ICE TRANS	SFER				CAPEX			Other S	Sources			
CODE	No. MMDAs		Capital	Amount	Wrks. Dept.	Roads	Agric.	Physical Planning	Budget & Rating Dept.	Waste Mgt. Dept.	Legal Dept.	Dept. of HR	Dept. of Statistics	Social Welfare & Comm. Dev.	Total Goods & Services	Capital Expenditure	DACF-RFG Capacity Grant	DACF-RFG Investment Grant	Secondary Cities	SOCO Project	UNICEF-ISS SW&CD	SIGRA	Grand Total
UPPER	EAST REGION							0	0	0	0	0	0	0									
CODE	MMDAs	Status	Capital	-	-	-	-	-	-	-	-	-	-	-									-
360	1 Bawku	2	Bawku	5,331,788	10,694	16,041	16,041	9,625	-	-	-	5,347	5,347	17,110	80,205	-	41,571	1,355,306	18,262,695	17,188,495	-		36,956,496
361	2 Bawku West	1	Zebilla	3,586,176	9,625		13,368	8,021	-	-	-	4,278	4,010	14,972	54,272	-	41,571	1,344,642		16,335,515	-		17,781,657
362	3 Bolgatanga	2	Bolgatanga	7,550,012	10,694	16,041	16,041	9,625	-	-	-	5,347	5,347	17,110	80,205	-	41,571	1,376,635	20,216,258	16,955,864	-		38,698,757
363	4 Bongo	1	Bongo	2,873,949	9,625		13,368	8,021	-	-	-	4,278	4,010	14,972	54,272	-	41,571	970,467		16,878,321	-		17,950,288
364	5 Builsa North	1	Sandema	3,100,273	9,625		13,368	8,021	-	-	-	4,278	4,010	14,972	54,272	-	41,571	1,002,461		15,792,710	-		16,896,671
365	6 Kassena Nankana East	2	Navrongo	6,048,439	10,694	16,041	16,041	9,625	-	-	-	5,347	5,347	17,110	80,205	-	41,571	1,365,971		16,490,602	-		18,006,573
366	7 Talensi	1	Tongo	7,359,376	9,625	-	13,368	8,021	-	-	-	4,278	4,010	14,972	54,272	-	41,571	1,323,313		16,413,059	-		17,837,872
367	8 Garu	1	Garu	6,637,832	9,625	-	13,368	8,021	-	-	-	4,278	4,010	14,972	54,272	-	41,571	1,023,790		16,723,233	-		17,848,523
368	9 Kassena Nankana West	1	Paga	5,779,081	9,625	-	13,368	8,021	-	-	-	4,278	4,010	14,972	54,272	-	41,571	1,323,313		16,257,972	-		17,682,785
369	10 Binduri	1	Binduri	3,602,595	9,625	-	13,368	8,021	-	-	-	4,278	4,010	14,972	54,272	-	41,571	1,365,971		17,033,408	-		18,500,879
370	11 Pusiga	1	Pusiga	4,886,043	9,625	-	13,368	8,021	-	-	-	4,278	4,010	14,972	54,272	-	41,571	1,333,978		17,110,952	-		18,546,430
371	12 Nabdam	1	Nangodi	3,922,254	9,625	-	13,368	8,021	-	-	-	4,278	4,010	14,972	54,272	-	41,571	1,344,642		16,102,884	-		17,549,026
372	13 Builsa South	1	Fumbisi	4,476,366	9,625	-	13,368	8,021	-	-	-	4,278	4,010	14,972	54,272	-	41,571	1,365,971		15,870,253	-		17,337,724
373	14 Bolgatanga East	1	Zuarungu	4,437,724	9,625	-	13,368	8,021	-	-	-	4,278	4,010	14,972	54,272	-	41,571	1,344,642		16,180,428	-		17,626,570
374	15 Tempane	1	Tempane	4,905,098	9,625	-	13,368	8,021	-	-	-	4,278	4,010	14,972	54,272	-	41,571	1,355,306		16,800,777	-		18,257,583
TOTAL				74,497,005	276,000	90,000	390,000	125,120	-			67,372	64,164	230,991	891,883		623,565	19,196,408	38,478,953	248,134,473			307,477,834
-	WEST REGION							-	-	-	-	-	-	-									1
CODE	MMDAs	Status	Capital					U	U	U	U	U	U	U									
380	1 Jirapa	2		7.039.102	10.694	16.041	16.041	9.625	-	-	-	5.347	5.347	17.110	80.205	-	41,571	1.323.313		14.784.642	_		16,257,955
381	2 Lawra	2	Jirapa Lawra	6,246,812	10,694	16,041	16,041	9,625	-	-		5,347	5,347	17,110	80,205	-	41,571	1,323,313		15,637,622	-		17,121,600
382	3 Nadowli Kaleo	1	Nadowli	7,289,789	9,625	10,041	13.368	8.021		-		4,278	4,010	14,972	54.272	-	41,571	1,323,313		14,241,837	-		15,666,650
383	4 Sissala East	2	Tumu	6,626,536	10,694	16,041	16,041	9,625	-	-	-	5,347	5,347	17,110	80,205	-	41,571	1,023,790		15,482,535	-		16,656,325
384	5 Wa	2	Wa	7,644,726	10,694	16,041	16.041	9,625	-	-		5,347	5,347	17,110	80,205	-	41,571	1,365,971	32.470.587	14,552,012	-		48,538,570
385	6 Wa West	1	Wechiaw	5,359,067	9,625	10,041	13,368	8,021	-	-		4,278	4,010	14,972	54,272	_	41,571	1,344,642	J∠, <del>1</del> 1U,J01	15,404,992	-		16,851,134
386	7 Wa East	1	Funsi	4,415,997	9,625	-	13,368	8,021		-		4,278	4,010	14,972	54,272	-	41,571	1,301,984		15,327,448	-		16,730,932
387	8 Sissala West	1	Gwollu	4,415,997	9,625	-	13,368	8.021	-	-	-	4,278	4,010	14,972	54,272	-	41,571	991.796		14.474.468	_		15,567,764
388	9 Lambusie Karni	1	Lambussie	3,781,483	9,625	-	13,368	8,021	-	-	-	4,278	4,010	14,972	54,272	-	41,571	970,467		15,172,361			16,244,328
389	10 Nandom	1	Nandom	4,107,970	9,625	-	13,368	8,021	-	-		4,278	4,010	14,972	54,272	-	41,571	1,034,454		15,172,301	-		16,696,033
390	11 Dafiama Bussie Issa	1	Issa	4,107,970	9,625	-	6,985	8,021	-	-	-	4,278	4,010	14,972	47,890	-	41,571	981,132		14,629,555	-		15,700,251
TOTAL	TI Dallattia Dussie 1884	1'	1000	61,291,119	110.149	120,000	283.064	177.000				51,331	49,460	173,243			457.281	12.994.840	32.470.587	165.267.550			212,031,541
	ID TOTAL			1.935.020.069	4.954.000	3,390,000	7.085.619	4.266.000	90.000	48,123	32.082	1,237,300	1,197,732	4,194,737	17,270,136		10.850.031	333,996,939	790.995.758	737,578,546		2.302.250	1.894.905.861
GITOUIT	DIOTAL			1,333,020,003	4,304,000	0,000,000	1,000,010	₹,200,000	30,000	40,123	32,002	1,201,000	1,131,132	7, 137, 131	11,210,130	•	10,000,001	000,000,000	130,333,130	131,310,340	•	2,302,230	1,004,000,001

Appendix 7A: Non-Tax Revenue / Internally Generated Funds (NTR/IGF) 2024 Proj Vs Actuals and (2025-2028) Medium

**Term Projections** 

		2024		2025	2026	2027	2028
<u>GHS</u>	Projections	Actual (Jan-Dec)	Dev.	Projections	Projections	Projections	Projections
Total Collections (a+b)	14,837,843,947.07	18,071,480,861.68	22%	16,234,571,518.89	20,946,818,718.78	23,364,530,956.85	25,109,736,973.43
a. Lodgement:	2,498,414,076.31	2,729,451,131.01	9%	2,661,800,019.71	2,766,101,105.93	2,959,700,453.92	3,172,370,213.80
Sale of Goods and Services / Fees and Charges	1,243,823,416.20	954,581,802.85	-23%	1,455,090,993.98	1,558,050,275.05	1,510,039,456.86	1,432,777,017.34
Dividend	344,059,508.00	1,156,292,765.78	236%	932,071,412.00	878,485,694.40	1,054,182,833.28	1,265,019,399.94
Yield from Capping	228,864,678.11	271,938,143.65	19%	274,637,613.73	329,565,136.48	395,478,163.77	474,573,796.53
Other Revenue measures	681,666,474.00	346,638,418.73	-49%				
b. Retention:	12,339,429,870.76	15,342,029,730.67	24%	13,572,771,499.19	18,180,717,612.85	20,404,830,502.94	21,937,366,759.63
Sale of Goods and Services / Fees and Charges	12,339,429,870.76	15,342,029,730.67	24%	13,572,771,499.19	18,180,717,612.85	20,404,830,502.94	21,937,366,759.63

Appendix /A: Non-Tax Kevel			024 Projections			al Collection (J			025 Projections	
Sector/ Ministry/ Department/ Agency	Capped Retention (%)	Collection	Retention	Lodgement	Collection	Retention	Lodgement	Collection	Retention	Lodgement
ADMINISTRATION SECTOR		817,844.08	691,363.21	126,480.87	1,148,884.11	1,054,503.99	94,380.11	1,573,120.42	1,427,031.31	146,089.11
Office of Government Machinery		225,854.29	194,596.87	31,257.42	193,130.90	169,611.51	23,519.39	344,836.99	312,178.34	32,658.65
Ghana Investment Promotion Centre	66	80,454.38	53,099.89	27,354.49	64,820.81	47,042.63	17,778.18	74,434.27	49,126.62	25,307.65
National Identification Authority	66	8,804.76	5,811.14	2,993.62	14,275.60	9,421.90	4,853.70	19,316.20	12,748.69	6,567.5
Ghana Card Project	100	90,947.98	90,947.98	-	76,943.64	76,943.64	-	205,334.28	205,334.28	-
Office of the Chief of Staff	33	372.11	122.80	249.32	320.00	105.60	214.40	360.00	118.80	241.20
State Interest and Governance Authority	100	333.00	333.00	-	324.42	324.42	-	351.00	351.00	-
Internal Audit Agency	100	3,403.40	3,403.40	-	3,050.32	3,050.32	-	3,403.40	3,403.40	-
Government Communications		41,538.66	40,878.66	660.00	33,396.11	32,723.00	673.11	41,637.84	41,095.55	542.29
Ghana Broadcasting Corporation	100	40,218.66	40,218.66	-	32,049.89	32,049.89	-	40,217.89	40,217.89	-
Ghana News Agency	50	400.00	200.00	200.00	1,070.74	535.37	535.37	1,166.49	750.93	415.56
Information Service Department	50	920.00	460.00	460.00	275.48	137.74	137.74	253.46	126.73	126.73
Office of the Head of Civil Service		9,559.99	9,203.48	356.52	6,723.26	6,433.50	289.76	9,315.10	8,807.49	507.61
Office of the Head of Civil Service (HQ)	-	30.00	-	30.00	20.03	-	20.03	30.00	· -	30.00
Civil Service Training Centre	100	4,414.38	4,414.38	-	2,486.26	2,486.26	-	2,972.92	2,972.92	-
Government Secretarial School	100	1,622.57	1,622.57	-	1,322.82	1,322.82	-	1,560.85	1,560.85	-
Institute of Technical Supervision	100	400.00	400.00	-	218.11	218.11	-	241.24	241.24	-
Public Records & Archives Admin. Dept.	90	2,893.04	2,606.52	286.52	2,654.78	2,389.30	265.48	4,244.03	3,819.63	424.40
Management Services Department	80	200.00	160.00	40.00	21.26	17.01	4.25	266.06	212.85	53.21
Public Services Commission		77.00	25.41	51.59	181.27	59.82	121.45	190.33	62.81	127.52
Public Services Commission	33	77.00	25.41	51.59	181.27	59.82	121.45	190.33	62.81	127.52
Electoral Commission		6,631.43	4,376.74	2,254.69	1,986.85	1,311.32	675.53	405.79	267.82	137.97
Electoral Commission	66	6,631.43	4,376.74	2,254.69	1,986.85	1,311.32	675.53	405.79	267.82	137.97
Ministry of Foreign Affairs		190,424.65	164,616.32	25,808.33	256,727.31	249,932.79	6,794.52	334,329.78	301,344.81	32,984.97
Accra International Conference Center	100	5,271.15	5,271.15	-	7,197.25	7,197.25	-	9,396.16	9,396.16	-
Foreign Affairs Hq.(Finance Bureau)	16	2,210.58	353.69	1,856.89	8,088.72	1,294.20	6,794.52	7,902.84	1,264.45	6,638.39
Missions	66	70,445.40	46,493.97	23,951.44	67,858.94	67,858.94	-	77,489.94	51,143.36	26,346.58
Passport Office	100	112,497.51	112,497.51		173,582.40	173,582.40	_	239,540.84	239,540.84	

(GH¢'000)

(СПС 000)		2	024 Projections		2024 Actu	al Collection (J	an-Dec)	2	025 Projections	
Sector/ Ministry/ Department/ Agency	Capped Retention (%)	Collection	Retention	Lodgement	Collection	Retention	Lodgement	Collection	Retention	Lodgement
ADMINISTRATION SECTOR		817,844.08	691,363.21	126,480.87	1,148,884.11	1,054,503.99	94,380.11	1,573,120.42	1,427,031.31	146,089.11
Ministry of Finance		244,886.84	188,108.94	56,777.90	235,129.53	185,345.80	49,783.73	315,845.00	251,141.40	64,703.60
Controller and Accountant-General's Department	40	93,509.83	37,403.93	56,105.90	86,246.97	36,875.46	49,371.51	106,301.18	42,520.47	63,780.71
General Administration and Finance	100	146,509.62	146,509.62	-	144,486.53	144,486.53	-	203,036.74	203,036.74	-
Ghana Statistical Service	100	28.70	28.70	-	47.16	47.16	-	95.82	95.82	-
Institute of Accountancy Training	100	358.69	358.69		114.24	114.24	-	258.66	258.66	-
Public Procurement Authority	85	4,480.00	3,808.00	672.00	4,234.63	3,822.41	412.22	6,152.60	5,229.71	922.89
Ghana Revenue Authority	100	38,956.93	38,956.93	-	336,607.38	336,607.38	_	457,213.20	457,213.20	-
Ghana Revenue Authority	100	38,956.93	38,956.93	-	336,607.38	336,607.38	-	457,213.20	457,213.20	-
Independent Tax Appeals Board		202.50	202.50	-	-	-	-	202.50	202.50	-
Independent Tax Appeals Board	100	202.50	202.50	-	-	-	-	202.50	202.50	-
Securities and Exchange Commission		73,407.38	73,407.38	-	72,688.44	72,688.44	-	73,882.24	73,882.24	-
Securities and Exchange Commission	100	73,407.38	73,407.38	-	72,688.44	72,688.44	-	73,882.24	73,882.24	-
Ministry of Local Government, Chieftaincy, and Religious Affairs		27,843.07	17,868.64	9,974.43	45,709.17	32,513.44	13,195.73	36,899.49	21,930.70	14,968.79
Births and Deaths Registry	33	13,268.82	4,378.71	8,890.11	18,672.65	6,161.97	12,510.68	20,936.88	6,909.17	14,027.71
Dept. of Parks and Gardens	33	1,618.38	534.07	1,084.32	1,022.46	337.41	685.05	1,404.60	463.52	941.08
Institute of Local Government Studies	100	8,000.00	8,000.00	-	24,509.98	24,509.98	-	9,600.00	9,600.00	-
Land Use and Spatial Planning	100	4,955.87	4,955.87	-	1,504.08	1,504.08	-	4,958.01	4,958.01	-

Appendix 7B: Non-Tax Reven	ue / Interr	ially Genera	ated Funds	(NIK/IGF	) 2024  Proj	<b>VS Actuals</b>	and 2025	<b>Projections</b>	s (GH¢'000	)
		2	024 Projections		2024 Actu	ıal Collection (J	an-Dec)	20	025 Projections	
Sector/ Ministry/ Department/ Agency	Capped Retention (%)	Collection	Retention	Lodgement	Collection	Retention	Lodgement	Collection	Retention	Lodgement
ECONOMIC SECTOR		2,739,416.84	2,287,259.80	452,157.04	2,817,339.63	2,525,030.12	292,309.51	2,824,594.77	2,333,099.21	491,495.56
Ministry of Food and Agriculture		45,749.66	24,404.00	21,345.66	51,165.63	17,545.28	33,620.35	75,179.58	29,657.40	45,522.18
Animal Production Department	33	1,120.34	369.71	750.63	1,456.75	480.73	976.02	1,369.02	526.16	842.86
Grains and Legumes Development Board	66	851.00	561.66	289.34	632.22	417.27	214.95	867.33	572.44	294.89
Human Resource Dev. and Mgt Directorate:		18,302.60	18,302.60	-	7,866.78	7,866.78	-	10,680.02	10,680.02	-
HRDMD (HQ)	100	337.50	337.50		254.42	254.42	-	267.75	267.75	-
Adidome Farm Institute	100	271.01	271.01		1,054.00	1,054.00		1,580.00	1,580.00	-
Animal Health and Production Institute	100	11,280.69	11,280.69		2,229.09	2,229.09	-	3,026.60	3,026.60	-
Asuansi Farm Institute	100	7.00	7.00		62.00	62.00	-	75.60	75.60	-
Damongo Agric College	100	142.50	142.50		67.50	67.50	-	88.80	88.80	-
Ejura Agric College	100	1,382.30	1,382.30		1,158.24	1,158.24	-	1,460.42	1,460.42	-
Kwadaso Agric College	100	2,522.01	2,522.01		2,393.84	2,393.84	-	3,447.99	3,447.99	-
Ohawu Agric College	100	710.50	710.50		485.27	485.27		532.80	532.80	-
Wenchi Farm Institute	100	1,649.10	1,649.10		162.42	162.42	-	200.06	200.06	-
Plant Protection and Regulatory Service Directorate	13	14,418.37	1,874.39	12,543.98	14,736.57	1,900.54	12,836.03	15,388.10	2,023.20	13,364.90
Tree Crops Development Authority	66	3,052.93	2,014.93	1,038.00	3,149.74	3,066.54	83.20	14,088.17	9,298.19	4,789.98
Veterinary Services Department	20	8,004.42	1,280.71	6,723.71	23,323.57	3,813.42	19,510.15	32,786.94	6,557.39	26,229.55
Ministry of Fisheries and Aquaculture Dev	-	204,374.71	150,103.03	54,271.68	161,433.13	111,790.11	49,643.02	173,176.32	124,121.95	49,054.37
Fisheries Commission	66	124,291.98	82,032.71	42,259.27	133,831.85	88,329.02	45,502.83	132,729.80	89,742.41	42,987.39
National Premix Fuel Secretariat	85	80,082.73	68,070.32	12,012.41	27,601.28	23,461.09	4,140.19	40,446.52	34,379.54	6,066.98
Ministry of Lands and Natural Resources		1,196,567.17	950,718.67	245,848.49	1,176,534.96	1,020,963.50	155,571.46	1,149,954.58	886,418.03	263,536.55
Forestry Commission:	85	218,695.48	185,891.16	32,804.32	215,404.93	215,404.93	-	288,944.97	245,603.23	43,341.74
Corporate Head Office	85	60,201.75	51,171.48	9,030.26	59,278.13	59,278.13	-	70,411.49	59,849.77	10,561.72
Forestry Services Division	85	81,043.00	68,886.55	12,156.45	80,975.28	80,975.28	-	128,478.93	109,207.09	19,271.84
Timber Industry Development Division	85	65,060.16	55,301.14	9,759.02	64,000.00	64,000.00	-	75,000.00	63,750.00	11,250.00
Wildlife Division	85	12,390.58	10,531.99	1,858.59	11,151.52	11,151.52	-	15,054.55	12,796.37	2,258.18
Ghana Geological Survey Authority	66	8,099.82	5,345.88	2,753.94	3,170.81	2,092.73	1,078.08	8,316.41	5,488.83	2,827.58
Ghana Integrated Alliumium Dev. Cooperation	66	6,911.30	4,561.46	2,349.84	4,722.63	3,116.94	1,605.69	9,681.39	6,389.72	3,291.67
Ghana Integrated Iron and Steel Development Corporation	66	2,530.00	1,669.80	860.20	300.00	198.00	102.00	2,530.00	1,669.80	860.20
Ghana School of Survey and Mapping	100	1,909.27	1,909.27		1,731.06	1,731.06	-	2,029.98	2,029.98	-
Lands Commission	33	311,274.13	104,193.94	207,080.19	228,038.35	75,252.66	152,785.69	318,231.88	105,016.52	213,215.36
Minerals Commission	100	630,134.66	630,134.66	-	704,831.38	704,831.38	-	493,226.52	493,226.52	-
Office of the Administrator of Stool Lands	100	17,012.51	17,012.51	-	18,335.80	18,335.80	-	26,993.42	26,993.42	-
Ministry of Trade, Agribusiness and Indus	try	388,599.85	282,179.44	106,420.41	319,140.42	270,827.39	48,313.03	439,591.74	326,945.63	112,646.11
Ghana Export Promotion Authority	66	640.20	422.53	217.67	761.00	502.26	258.74	850.00	561.00	289.00
		1,480.16	976.90	503.25	1,091.26	720.23	371.03	2,017.45	1,331.52	685.93
Ghana Enterprises Agency	66									
Ghana Free Zones Authority	94	152,987.71	143,808.44	9,179.26	128,827.20	121,097.57	7,729.63	190,220.80	178,807.55	11,413.25
Ghana Free Zones Authority Ghana Standards Authority					128,827.20 159,578.58	121,097.57 131,415.93	7,729.63 28,162.65	190,220.80 204,681.42	178,807.55 120,762.04	11,413.25 83,919.38
Ghana Free Zones Authority	94	152,987.71	143,808.44	9,179.26						
Ghana Free Zones Authority Ghana Standards Authority Ghana Regional Appropriate Technology and	94 59	152,987.71 197,073.54	143,808.44 116,273.39	9,179.26 80,800.15	159,578.58	131,415.93	28,162.65	204,681.42	120,762.04	83,919.38

Appendix 7B: Non-Tax Reven	ue / Intern	ally Genera	ited Funds	(NTR/IGF	) 2024  Proj	vs Actuals	and 2025	<b>Projections</b>	(GH¢'000	)
		2	024 Projections		2024 Actu	ıal Collection (J	an-Dec)	2	025 Projections	
Sector/ Ministry/ Department/ Agency	Capped Retention (%)	Collection	Retention	Lodgement	Collection	Retention	Lodgement	Collection	Retention	Lodgement
ECONOMIC SECTOR		2,739,416.84	2,287,259.80	452,157.04	2,817,339.63	2,525,030.12	292,309.51	2,824,594.77	2,333,099.21	491,495.56
Min. of Tourism, Culture and Creative Arts		44,191.23	28,732.50	15,458.73	42,975.42	38,593.14	4,382.28	57,823.08	37,703.93	20,119.15
Abibigroma Theatre Company	66	127.51	84.16	43.35	61.12	61.12	-	87.00	57.42	29.58
Bureau of Ghana Languages	33	219.92	72.57	147.34	382.58	126.25	256.33	410.47	171.42	239.05
Folklore Board	66	140.00	92.40	47.60	123.35	81.41	41.94	144.00	95.04	48.96
Ghana Dance Ensemble	66	331.20	218.59	112.61	328.35	328.35	-	385.38	254.35	131.03
Ghana Museums and Monuments Board	66	4,184.66	2,761.88	1,422.79	4,086.27	3,216.53	869.74	4,893.99	3,230.03	1,663.96
Ghana Tourism Authorithy	66	25,312.40	16,706.18	8,606.22	25,228.67	24,917.81	310.86	36,921.38	24,368.11	12,553.27
Hotel, Catering & Tourism Training Institute(HOTCATT)	100	48.00	48.00	-	64.33	64.33	-	198.00	198.00	-
Kwame Nkrumah Memorial Park	66	7,097.00	4,684.02	2,412.98	8,046.52	5,341.88	2,704.64	8,109.71	5,576.08	2,533.63
National Commission on Culture	33	1,143.82	377.46	766.36	1,425.17	1,425.17	-	1,972.12	650.80	1,321.32
National Film Authority	66	697.30	460.22	237.08	155.92	102.91	53.01	298.00	196.68	101.32
National Symphony Orchestra	66	209.15	138.04	71.11	152.53	152.53	-	305.06	201.34	103.72
National Theatre (Main)	66	3,716.65	2,452.99	1,263.66	2,491.90	2,491.90	-	3,617.41	2,387.49	1,229.92
W.E.B. Du Bois Memorial Centre	66	963.62	635.99	327.63	428.71	282.95	145.76	480.56	317.17	163.39
Ministry of Environment, Science and Tec	hnology	339,883.05	337,634.23	2,248.82	353,165.42	353,165.42	-	360,430.44	360,430.44	-
Biotech. and Nuclear Agric. Res. Institute	100	1,353.00	1,353.00	-	960.79	960.79	-	1,665.24	1,665.24	-
Council for Scientific and Industrial Research	100	41,048.86	41,048.86	-	42,913.75	42,913.75	-	53,723.43	53,723.43	-
Environmental Protection Agency	100	241,498.29	239,249.47	2,248.82	245,873.09	245,873.09	-	259,561.47	259,561.47	-
E-Waste Fund - Secretariat	100	17,050.00	17,050.00		25,543.82	25,543.82	-	2,126.37	2,126.37	-
Ghana Atomic Energy Commission- Secretariat	100	20,961.29	20,961.29	-	20,040.08	20,040.08	-	20,971.51	20,971.51	-
Ghana Space Science and Technology Institute (GSSTI)	100	766.85	766.85	-	784.33	784.33	-	943.71	943.71	-
National Biosafety Authority	100	500.00	500.00	-	549.36	549.36	-	881.47	881.47	-
National Nuclear Research Institute	100	1,861.99	1,861.99	-	1,292.58	1,292.58	-	2,380.20	2,380.20	-
Nuclear Power Institute	100	18.00	18.00	-	0.70	0.70	-	21.00	21.00	-
Nuclear Regulatory Authority	100	7,517.50	7,517.50	-	6,325.16	6,325.16	-	8,017.57	8,017.57	-
Radiation Protection Institute	100	5,195.34	5,195.34	-	5,490.25	5,490.25	-	5,583.15	5,583.15	-
Radiological and Medical Sciences Research Institute (R.A.M.S.R.I.) School of Nuclear and Allied Sciences	100	310.00	310.00	-	225.44	225.44	-	505.53	505.53	-
School of Nuclear and Allied Sciences	100	1,801.92	1,801.92	-	3,166.07	3,166.07	-	4,049.80	4,049.80	-
Ministry of Energy and Green Transition		520,051.18	513,487.94	6,563.24	712,924.66	712,145.28	779.38	568,439.04	567,821.84	617.20
Ministry of Energy (HQ)	-	249.15	-	249.15	779.38	-	779.38	617.20	-	617.20
Energy Commission	100	67,048.62	67,048.62	-	104,223.30	104,223.30	-	83,069.66	83,069.66	-
National Petroleum Authority	100	318,356.69	312,042.60	6,314.09	432,042.60	432,042.60	-	318,124.33	318,124.33	-
Petroleum Commission	100	134,396.72	134,396.72	-	175,879.38	175,879.38	-	166,627.84	166,627.84	-

Appendix 7B: Non-Tax Reven	ue / Intern	ially Genera	ated Funds	(NTR/IGF	) 2024 Pro	j Vs Actuals	s and 2025	Projection	ıs (GH¢'000	<b>)</b> )
		2	024 Projections		2024 Actu	ıal Collection (J	an-Dec)	2	025 Projections	
Sector/ Ministry/ Department/ Agency	Capped Retention (%)	Collection	Retention	Lodgement	Collection	Retention	Lodgement	Collection	Retention	Lodgement
INFRASTRUCTURE		1,062,352.79	981,585.68	80,767.11	1,595,814.04	1,526,582.37	69,231.68	1,435,424.58	1,311,956.58	123,468.00
Ministry of Works, Housing and Water Res	sources	118,361.77	91,981.80	26,379.98	103,949.95	95,460.45	8,489.50	90,125.39	63,030.13	27,095.26
Architect Registration Council	66	666.50	439.89	226.61	770.00	508.20	261.80	888.30	586.28	302.02
Department of Rural Housing	66	228.54	150.83	77.70	49.16	32.45	16.71	57.27	37.80	19.47
Engineering Council	66	15,206.00	10,035.96	5,170.04	1,429.35	943.37	485.98	312.00	205.92	106.08
Ghana Hydrological Authority	66	127.77	84.33	43.44	175.36	115.74	59.62	117.00	87.90	29.10
Ministry of Works & Housing (Hq'ters)	33	3,721.73	1,228.17	2,493.56	2,979.08	983.10	1,995.98	4,224.91	1,394.22	2,830.69
Public Servants Housing Loans Scheme Board	85	1,360.00	1,156.00	204.00	791.89	673.11	118.78	850.00	722.50	127.50
Public Works Department	33	1,261,94	416.44	845.50	479.54	158.25	321.29	624.03	205.93	418.10
Rent Control Department	33	400.00	132.00	268.00	447.48	147.67	299.81	450.00	148.50	301.50
Real Estate Agency Council	66	2,279.75	1,504.64	775.12	-			51.30	33.86	17.44
Community Water and Sanitation Agency	85	80,953.87	68,810.79	12,143.08	82,329.47	82,329.47	-	58,107.69	42,949.16	15,158.53
Water Resources Commission	66	12,155.69	8,022.75	4,132.93	14,498.62	9,569.09	4,929.53	24,442.90	16,658.07	7,784.83
Ministry of Roads and Highway		51,299.50	42,007.52	9,291.99	80,454.28	66,845.60	13,608.68	66,730.21	54,762.51	11,967.70
Axle Load	100	27,352.66	27,352.66	-	52,410.46	52.410.46	-	38,755.46	38,755,46	- 11,507.70
Department of Feeder Roads	33	1,500.00	495.00	1,005.00	1,880.20	620.47	1,259.73	219.13	152.13	67.00
Department of Urban Roads	33	185.04	61.06	123.97	1,377.33	563.53	813.80	611.00	201.63	409.37
Ghana Highway Authority	66	20,461.81	13,504.79	6,957.02	18,825.41	12,424.77	6,400.64	20,289.61	13,391.14	6.898.47
Ministry of Roads and Highways(HQ)	33	1,800.00	594.00	1,206.00	5,960.88	826.37	5,134.51	6,855.01	2,262.15	4,592.86
Ministry of Communication, Digital Technology, and Innovations		86,245.89	59,987.87	26,258.02	120,835.42	83,374.43	37,460.99	145,359.45	84,763.88	60,595.57
Cyber Security Authority	66	11,394.00	7,520.04	3,873.96	2,393.00	1,579.38	813.62	6,910.00	4,560.60	2,349.40
Ministry of Communication, Digital Technology, and Innovations (HQ)	-	18.00		18.00	-	-	-	21.40	-,500.00	21.40
Data Protection Commission	100	6,134.04	6,134.04	_	5,720.07	5,720.07	_	6.646.79	6.646.79	
Ghana Meteorological Agency	66	44,621.21	29,450.00	15,171.21	94,050.56	62,073.37	31,977.19	110,353.30	58,444.12	51,909.18
Ghana-India Kofi Annan Centre of Excellence	81	1,702.89	1,379.34	323.55	1,822.63	1,649.15	173.48	1.887.06	1.528.52	358.54
National Information Technology Agency (NITA		18,623.04	12,291.21	6,331.83	12,862.58	8,876.52	3,986.06	,	,	5,277.05
Postal and Courier Services Reg. Comm.	66	18,623.04	12,291.21		1,501.89	991.25		15,520.73	10,243.68	
Ghana Investment Fund for Electronic	00	1,586.67	1,047.20	539.47	1,501.89	991.25	510.64	2,000.00	1,320.00	680.00
Communications (GIFEC)	100	2,166.04	2,166.04	-	2,484.69	2,484.69	-	2,020.16	2,020.16	-
National Communications Authority		380,873.95	380,873.95	-	330,753.63	330,753.63	_	307,918.71	307,918.71	-
National Communications Authority	100	380,873.95	380,873.95	-	330,753.63	330,753.63	-	307,918.71	307,918.71	-
Ministry of Transport		417,442.39	398,605.27	18,837.12	292,801.68	283,129.18	9,672.50	399,165.79	375,356.31	23,809.48
Ministry of Transport (HQ)	100	91,863.16	91,863.16		-		,	2,463.84	2,463.84	-
Driver and Vehicle Licensing Authority	100	270,175.92	270,175.92	-	264,353.16	264,353.16	-	341,379.96	336,379.96	5,000.00
National Road Safety Authority	66	46,372.64	30,605.94	15,766.70	23,565.00	15,552.90	8,012.10	47,468.43	31,329.16	16,139.27
Ghana Railway Development Authority	66	9,030.66	5,960.24	3,070.42	4,883.52	3,223.12	1,660.40	7,853.56	5,183.35	2,670.21
Ghana Maritime Authority		8,129.28	8,129.28	-	667,019.08	667,019.08	-	426,125.04	426,125.04	-
Ghana Maritime Authority	100	8,129.28	8,129.28	-	667,019.08	667,019.08	-	426,125.04	426,125.04	_

Sector   Ministry Department (Agency   Calpeding (%)   Calpe	Appendix 7B: Non-Tax Reven	ac / Interi		024 Projections			ial Collection (J			025 Projections	
SOCIAL SECTOR   7,985,345,66   7,821,300,31   164,036,15   377,325,72   9,625,345,66   3,014,927,77   7,805,345,42   144,477   7,805,436,77	Sector/ Ministry/ Department/ Agency									-	Lodgement
Ministry of Education   3.415,855.80   3.415,855.80   - 3.876,305.86   - 2.984,002.77   2.084,	SOCIAL SECTOR	(70)	7.985.345.66	7.821.309.51	164.036.15	9.773.235.72	9.626.349.66	146.886.06	8.014.992.76	7.865.439.42	144,475.59
GES and Others: 100 183,610.33 183,610.33 1.27,937.18 1.47,422.37 1.47,422.37 2.50 2.50 0.0 2											-
Centre for Nat. Dist. Learning and Open Schip Commission for Technical and Vocational Concentration for Christic and Vocational Concentration and Training Concentration of Concentration of Concentration of Concentration Concentra		100									-
Commission for Technical and Vocational   100   58.064.75   58.064.75   13.964.84   13.904.84   26.821.11   26.821.11   Education and Training   100   55.00   55.00   5.90   6.40   55.21					_			_			
Education and Training 100 S6,064,75 S8,064,75 - 13,964,88 - 26,821,11 25,821,11 1											
Empoclapedia Africana   100   55.00   55.00   - 1.640   6.40   - 55.21   55.21   55.21   56.		100	58,064.75	58,064.75	-	13,964.84	13,964.84	-	26,821.11	26,821.11	-
Ghana Academy of Arts and Science   100   1,010.00   1,107.00		100	55.00	55.00	_	6 40	6 40	_	55 21	55 21	_
Ghane Education Service 9 100 970.76 970.76 - 224.21 24.24 - 1,121.05 - Ghane Education Service 100 21,258.21 - 34,265.00 34,265.00 - 16,742.92 - 16,7											_
Ghana Education Service			,								_
Ghare Library Authority   100   850.00   850.00   825.33   825.33   862.33   682.3					_						-
Ghana Science Association   100   600.00   600.00   - 425.00   - 425.00   - 650.00   -											
National Schools Inspectorate Authority   100   16,083.50   16,083.50   - 8,664.98   8,654.98   - 16,083.50   16,083.50   - 7,084.50   - 5,066.28   5,066.28   - 7,064.50											
West African Examination Council (National)   100   7,250.45   7,250.45   - 6,300.28   5,068.28   - 7,664.50   7,664.50											
National Teaching Council   100   77,217.86   73,467.56   33,099.18   63,009.18   73,467.56   73,467.56   33,685.59   33,585.59   33,299.00   23,229.00   23,229.03   23,229											
Chana TVET Service:	` ,					,			,		
Ghana TVET Service - Headquarters   100   5,960.88   5,960.88   11,219.00   11,219.00   - 5,158.14   - 5,15		100									
Chana TVET Service - Training Institutes   100   27,624.71   27,624.71   27,624.71   21,080.00   2,991,080.03   - 27,071.19   27,071.19   27,071.19   2,554,036.76   2,554,036.76   2,991,304.03   - 2,991,304.03   - 2,707.461.95   2,170,461.95   2,170,461.95   - 2,170,461.95		400			-						
Universities: 100 2,554,036.76 2,554,036.76 2,554,036.76 - 2,991,304.03 2,991,304.03 - 2,170,461.95 2,170,461.95 - 48,776.22 - 48,776.22 - 48,776.22 - 48,776.22 - 48,776.22 - 48,776.22 - 48,776.22 - 48,776.22 - 48,776.22 - 48,776.22 - 48,776.22 - 48,776.22 - 48,776.22 - 48,776.22 - 48,776.22 - 48,776.22 - 48,776.22 - 41,236.80 - 48,776.22 - 48,776.23 - 48,776.22 -											
Akenten Applah-Merka University of Skills Training and Entrepreneural Development C. K. Tedam University of Tech. and Applied 100 12,151.24 12,151.24 16,859.57 16,859.57 - 10,005.93 10,005.93 - 10,005.93 10,005.93 - 10,005.93											
Training and Entrepreneurial Development UN 116,998.18 116,998.18 176,998.18		100	2,554,036.76	2,554,036.76	-	2,991,304.03	2,991,304.03	-	2,170,461.95	2,170,461.95	-
Sciences 100 12,151.24 12,151.24 16,559.57 16,599.57 10,009.93 10,	Training and Entrepreneurial Development	100	116,998.18	116,998.18		78,534.75	78,534.75	-	48,776.22	48,776.22	-
Kwama Nkrumah Univ. of Sci. and Tech.   100   686,163.11   686,163.11   767,485.98   767,485.98   - 633,731.36   633,731.36   S. D. Dombo University of Business and   100   29,247.13   29,247.13   29,076.00   29,076.00   - 24,167.85   24,167.85   - 14,		100	12,151.24	12,151.24		16,859.57	16,859.57	-	10,005.93	10,005.93	-
Kwame Nkrumah Univ. of Sci. and Tech   100   686,163.11   686,163.11   767,485.98   767,485.98   - 633,731.36   633,731.36   - 5.	Ghana Communication Technology University	100	58,594.88	58,594.88		65,575.02	65,575.02	-	41,236.80	41,236.80	-
S. D. Dombo University of Business and Integrated Development Studies 100 29,247.13 29,247.13 29,076.00 29,076.00 - 24,167.85 24,167.85 - 24,167.85 University for Development Studies 100 97,955.74 97,955.74 149,646.82 149,646.82 - 116,346.77 116,346.77 - 116,346.77 University of Cape Coast 100 509,966.06 509,966.06 498,496.00 - 267,715.67	Kwame Nkrumah Univ. of Sci. and Tech.	100	686.163.11	686.163.11		767.485.98	767.485.98	-	633,731,36	633.731.36	-
Intergrated Development Studies 100 2/9,247.13 29,247.13 29,076.00 - 24,167.85 - 24,167.85 - 24,167.85 - 10 1 29,247.13 29,247.13 29,076.00 - 24,167.85 - 24,167.85 - 24,167.85 - 24,167.85 - 116,346.77 116,346.77 -	S. D. Dombo University of Business and		·			·					
University for Development Studies 100 97,955.74 97,955.74 149,646.82 149,646.82 - 116,346.77 116,346.77 1. 1. 1. 1. 1. 1. 1. 1. 1. 1. 1. 1. 1.	Intergrated Development Studies	100	29,247.13	29,247.13		29,076.00	29,076.00	-	24,167.85	24,167.85	-
University of Cape Coast University of Education, Winneba 100 1234,971,94 1234,971,94 162,083.00 162,083.00 162,083.00 162,083.00 162,083.00 162,083.00 162,083.00 162,083.00 171,482.46 17		100	97.955.74	97.955.74		149.646.82	149.646.82	-	116.346.77	116.346.77	-
University of Education, Winneba 100 234,971.94 234,971.94 162,083.00 - 171,482.46 171,482.46 - University of Energy and Natural Resources 100 39,088.63 39,088.63 52,466.34 52,466.34 - 25,738.55 25,738.55 - University of Environment and Sustainable Dev 100 15,662.37 15,662.37 8,203.00 8,203.00 - 4,707.46 4,707.46 - University of Ghana 100 388,338.18 388,338.18 875,770.00 875,770.00 - 595,496.12 595,496.12 - University of Health and Allied Sciences 100 39,062.59 39,062.59 39,062.59 20,457.99 20,457.99 - 38,650.44 38,650.44 - University of Mines and Technology 100 39,062.59 39,062.59 20,457.99 20,457.99 - 38,650.44 38,650.44 - University of Media, Arts and Communications (University of Media, Arts and Communications (University of Media, Arts and Communications (Universities 100 414,247.95 414,247.95 - 435,358.04 455,358.04 - 408,915.75 408,915.75 - Accra Technical University 100 20,453.73 20,453.73 - 10,563.78 10,563.78 - 9,907.00 19,907.00 - Cape Coast Technical University 100 29,944.59 29,944.59 29,944.59 37,098.77 - 31,234.29 31,234.29 31,234.29 - Koforidua Technical University 100 29,944.59 29,944.59 37,098.77 37,098.77 - 31,234.29 31,		100	509,966,06	509,966.06		498,496,00	498,496,00	-			-
University of Energy and Natural Resources 100 39,088.63 39,088.63 52,466.34 52,466.34 - 25,738.55 25,738.55 - University of Environment and Sustainable Dev 100 15,662.37 15,662.37 8,203.00 8,203.00 - 4,707.46 4,707.46 - 707.46 100 15,662.37 15,662.37 100 875,770.00 - 595,496.12 595,496.12 - 100 100 100 100 100 100 100 100 100 1		100	234,971.94	234,971.94		162,083.00	162,083.00	-	171,482.46	171,482.46	-
University of Ghana 100 388,338.18 388,338.18 875,770.00 875,770.00 - 595,496.12 595,496.12 University of Health and Allied Sciences 100 58,580.42 58,580.42 59,186.56 59,186.56 - 32,709.21 32,709.21 32,709.21 University of Mines and Technical University of Media, Arts and Communications (UniWAC)  Technical Universities 100 210,207.62 210,207.62 175,615.00 175,615.00 - 136,196.78 136,196.78 University of Media, Arts and Communications (UniWAC)  Technical Universities 100 414,247.95 414,247.95 - 435,358.04 435,358.04 - 408,915.75 408,915.75 - 408,915.75 408,915.75 - 408,915.75 408,9		100	39,088.63			52,466.34	52,466.34	-			-
University of Ghana University of Health and Allied Sciences 100 58,580.42 58,580.42 58,580.42 59,186.56 5	University of Environment and Sustainable Dev	100	15,662.37	15,662.37		8,203.00	8,203.00	-	4,707.46	4,707.46	-
University of Health and Allied Sciences 100 58,580.42 58,580.42 59,186.56 59,186.56 - 32,709.21 32,709.21 - University of Mines and Technology 100 39,062.59 39,062.59 20,457.99 20,457.99 - 38,650.44 38,650.44 - University of Professional Studies 100 210,207.62 210,207.62 175,615.00 175,615.00 - 136,196.78 136,196.78 136,196.78 1 136,196.78			388.338.18	388.338.18		875,770.00	875,770.00	-	595,496,12	595,496,12	-
University of Mines and Technology 100 39,062.59 39,062.59 100 20,457.99 20,457.99 - 38,650.44 38,650.44 100 210,207.62 210,207.62 175,615.00 175,615.00 - 136,196.78								-			-
University of Professional Studies								-			-
University of Media, Arts and Communications (UniMAC)  57,048.66  57,048.66  57,048.66  - 31,848.00  - 23,500.33  23,500.33  - 23,500.3		100	210,207,62					-		136,196,78	-
Technical Universities         100         414,247.95         414,247.95         -         435,358.04         -         408,915.75         408,915.75         -           Accra Technical University         100         81,046.98         81,046.98         106,624.85         106,624.85         -         105,789.58         105,789.58         -           Bolgatanga Technical University         100         20,453.73         20,453.73         -         10,563.78         10,563.78         -         9,907.00         -           Cape Coast Technical University         100         20,867.00         20,867.00         22,569.53         -         28,754.81         28,754.81         -           Ho Technical University         100         29,944.59         29,944.59         37,098.77         37,098.77         -         31,234.29         31,234.29         -           Koforidua Technical University         100         45,858.25         45,858.25         35,318.00         35,318.00         -         36,471.58         36,471.58         -           Kumasi Technical University         100         50,876.31         50,876.31         69,866.00         69,866.00         -         45,581.14         -           Sunyani Technical University         100         50,558.82	University of Media, Arts and Communications		·		-	, i		-	·	·	-
Accra Technical University 100 81,046.98 81,046.98 106,624.85 106,624.85 - 105,789.58 105,789.58 - 105,789.58 105,799.58 105,799.58 105,789.58 105,789.58 105,789.58 105,789.58 105,799.78 105,799.78		100	414.247.95	414.247.95	_	435,358.04	435,358,04	_	408.915.75	408.915.75	_
Bolgatanga Technical University         100         20,453.73         20,453.73         - 10,563.78         10,563.78         - 9,907.00         9,907.00         - 2,754.81         - 2,754.81         - 2,754.81         - 2,754.81         - 2,754.81         - 2,754.81         - 2,754.81         - 3,754.81         <											
Cape Coast Technical University         100         20,867.00         20,867.00         22,569.53         22,569.53         -         28,754.81         28,754.81         -         -         -         28,754.81         28,754.81         -         -         -         -         28,754.81         -					_						
Ho Technical University   100   29,944.59   29,944.59   37,098.77   37,098.77   - 31,234.29   31,234.29   - 4,834.68   - 4,984.68   - 4,984.68   - 6,619.20   - 4,984.68   - 4,984.68   - 6,619.20   - 4,984.68   - 4,984.68   - 6,619.20   - 4,984.56   - 4,984.68   - 4,984.68   - 4,984.68   - 4,984.68   - 6,619.20   - 4,984.56   - 4,984.68   - 4,984.68   - 4,984.68   - 4,984.68   - 6,619.20   - 4,984.56   - 4,984.68   - 4,984.68   - 4,984.68   - 4,984.68   - 4,984.68   - 4,984.68   - 4,984.68   - 4,984.68   - 4,984.68   - 6,619.20   - 4,984.58   - 4,984.68   - 6,619.20   - 4,984.58   - 4,984.68   - 6,619.20   - 4,984.58   - 4,984.68   - 4,984.68   - 4,984.68   - 6,619.20   - 4,984.58   - 4,984.68   -											
Koforidua Technical University         100         45,858.25         45,858.25         35,318.00         35,318.00         -         36,471.58         36,471.58         -           Kumasi Technical University         100         50,876.31         50,876.31         69,866.00         69,866.00         -         45,581.14         45,581.14         -           Sunyani Technical University         100         50,558.82         50,558.82         40,186.80         -         40,621.52         40,621.52         -         40,621.52         -         40,621.52         -         40,621.52         -         66,815.44         -         -         75,473.00         75,473.00         -         56,815.44         66,815.44         -         -         37,121.18         -         -         -         37,121.18         -         -         -         -         37,121.18         -         -         -         -         37,121.18         -         -         -         -         37,121.18         -         -         -         -         -         -         -         37,121.18         -         -         -         -         -         -         -         -         -         -         -         -         -         -											
Kumasi Technical University         100         50,876.31         50,876.31         69,866.00         69,866.00         -         45,581.14         45,581.14         -           Sunyani Technical University         100         50,558.82         50,558.82         40,186.80         40,186.80         -         40,621.52         40,621.52         -           Takoradi Technical University         100         83,948.99         83,948.99         75,473.00         -         66,815.44         66,815.44         -           Tamale Technical University         100         24,883.56         24,883.56         32,672.64         32,672.64         -         37,121.18         -           Dr. Hilla Limann Technical University         100         5,809.72         5,809.72         4,984.68         4,984.68         -         6,619.20         -           Colleges of Education         100         205,037.01         205,037.01         252,579.62         -         184,758.36         184,758.36         -											
Sunyani Technical University         100         50,558.82         50,558.82         40,186.80         40,186.80         -         40,621.52         40,621.52         -           Takoradi Technical University         100         83,948.99         83,948.99         75,473.00         -         66,815.44         66,815.44         -           Tamale Technical University         100         24,883.56         24,883.56         32,672.64         32,672.64         -         37,121.18         -           Dr. Hilla Limann Technical University         100         5,809.72         5,809.72         4,984.68         -         6,619.20         6,619.20         -           Colleges of Education         100         205,037.01         205,037.01         252,579.62         252,579.62         -         184,758.36         184,758.36         -											
Takoradi Technical University         100         83,948.99         83,948.99         75,473.00         - 5,473.00         - 66,815.44         66,815.44         66,815.44         - 66,815.44         - 66,815.44         66,815.44         66,815.44         66,815.44         66,815.44         66,815.44         66,815.44         66,815.44         66,815.44         66,815.44         66,815.44         7,121.18         7,121.1											
Tamale Technical University         100         24,883.56         24,883.56         32,672.64         32,672.64         -         37,121.18         37,121.18         -           Dr. Hilla Limann Technical University         100         5,809.72         5,809.72         4,984.68         4,984.68         -         6,619.20         6,619.20         -           Colleges of Education         100         205,037.01         205,037.01         252,579.62         252,579.62         -         184,758.36         184,758.36         -											
Dr. Hilla Limann Technical University         100         5,809.72         5,809.72         4,984.68         4,984.68         -         6,619.20         6,619.20         -           Colleges of Education         100         205,037.01         205,037.01         252,579.62         252,579.62         -         184,758.36         -											
Colleges of Education 100 205,037.01 205,037.01 252,579.62 - 184,758.36 184,758.36 -											
	Ghana Tertiary Education Commission	100	25,137.97	25,137.97		36,827.98	36,827.98		41,014.60	41,014.60	

Appendix 7B: Non-Tax Rever	iue / Interi		024 Projections			al Collection (J				
Sector/ Ministry/ Department/ Agency	Cannad	2	.024 Projections		2024 ACIU	iai Collection (J	an-Dec)		025 Projections	
Sector, Militistry, Department Agency	Capped Retention (%)	Collection	Retention	Lodgement	Collection	Retention	Lodgement	Collection	Retention	Lodgement
SOCIAL SECTOR		7,985,345.66	7,821,309.51	164,036.15	9,773,235.72	9,626,349.66	146,886.06	8,014,992.76	7,865,439.42	144,475.59
Ministry of Labour, Jobs, and Employment		12,321.90	7,569.18	4,752.73	11,378.96	6,623.97	4,754.99	14,223.87	8,536.56	5,687.31
Department of Co-operatives	33	450.44	148.65	301.79	1,153.05	380.51	772.54	1,038.45	430.53	607.93
Department of Factories Inspectorate	33	3,586.18	1,183.44	2,402.74	4,006.85	1,322.23	2,684.62	4,606.16	1,591.16	3,015.00
Labour Department	33	3,057.00	1,008.81	2,048.19	1,937.06	639.23	1,297.83	3,361.16	1,296.78	2,064.38
Management Development and Productivity Institute	100	5,228.28	5,228.28		4,282.00	4,282.00	-	5,218.10	5,218.10	-
National Pension Regulatory Authority		185,359.99	135,204.49	50,155.50	178,720.92	124,652.06	54,068.86	264,622.21	239,779.57	24,842.65
National Pension Regulatory Authority	91	185,359.99	135,204.49	50,155.50	178,720.92	124,652.06	54,068.86	264,622.21	239,779.57	24,842.65
Ministry of Youth Development and		25,159.07	17,610.55	7,548.52	21,744.27	20,986.77	757.50	25,823.43	18,075.40	7,748.03
Empowerment	00	00.00	40.00	0.00	0.07	5.40	0.04	05.00	40.50	0.50
National Youth Authority	66	20.00	13.20	6.80	8.27	5.46	2.81	25.00	16.50	8.50
National Service Authority	70	25,139.07	17,597.35	7,541.72	21,736.00	20,981.31	754.69	25,798.43	18,058.90	7,739.53
Ministry of Sports and Recreation		5,983.13	3,948.87	2,034.26	2,103.13	1,388.07	715.06	6,257.41	4,129.89	2,127.52
National Sports Authority	66	5,983.13	3,948.87	2,034.26	2,103.13	1,388.07	715.06	6,257.41	4,129.89	2,127.52
Ministry of Health		4,143,320.62	4,045,975.85	97,344.77	5,514,013.71	5,429,831.17	84,182.54	4,559,284.02	4,452,307.14	101,899.13
Ministry of Health (HQ)	100	23,660.05	23,660.05	-	19,206.43	19,206.43	-	20,180.76	20,180.76	-
Ghana Health Service(Health Facilities)	100	1,268,729.56	1,268,729.56	-	2,053,312.52	2,053,312.52	-	1,246,226.20	1,246,226.20	-
Teaching Hospitals:		850,662.48	850,662.48	-	913,677.93	913,677.93	-	938,300.74	938,300.74	-
Cape Coast Teaching Hospital	100	55,107.07	55,107.07	-	55,527.09	55,527.09	-	63,675.83	63,675.83	-
Ho Teaching Hospital	100	56,603.15	56,603.15	-	50,194.86	50,194.86	-	51,887.52	51,887.52	-
Komfo Anokye Teaching Hospital	100	218,847.48	218,847.48		222,825.55	222,825.55	-	186,698.05	186,698.05	-
Korle-Bu Teaching Hospital		300,596.68	300,596.68	-	290,532.63	290,532.63	-	272,578.79	272,578.79	-
Korle-Bu Teaching Hospital (Main)	100	226,138.47	226,138.47	-	219,852.31	219,852.31	-	184,890.03	184,890.03	-
Ghana Radiotherapy	100	23,150.60	23,150.60	-	16,520.95	16,520.95	-	25,300.00	25,300.00	-
National Cardiothoracic Centre	100	40,000.00	40,000.00	-	45,506.83	45,506.83	-	51,013.66	51,013.66	-
Plastic and Burn Units	100	9,963.49	9,963.49	-	7,689.82	7,689.82	-	9,963.49	9,963.49	-
Ghana Institute of Clinical Genetics	100	1,344.12	1,344.12	-	962.72	962.72	-	1,411.60	1,411.60	-
National Blood Service	100	12,894.01	12,894.01	-	13,968.58	13,968.58	-	17,529.55	17,529.55	-
Tamale Teaching Hospital	100	63,996.47	63,996.47	-	56,818.44	56,818.44	-	60,933.42	60,933.42	-
Sunyani Teaching Hospital	100			-	-		-	49,963.23	49,963.23	-
University of Ghana Medical Centre	100	142,617.61	142,617.61		223,810.78	223,810.78	-	235,034.36	235,034.36	-

Appendix /B: Non-Tax Reven	ue / Intern		024 Projections			al Collection (J			25 Projections	
Sector/ Ministry/ Department/ Agency	Capped						,			
	Retention (%)	Collection	Retention	Lodgement	Collection	Retention	Lodgement	Collection	Retention	Lodgement
SOCIAL SECTOR		7,985,345.66	7,821,309.51	164,036.15	9,773,235.72	9,626,349.66	146,886.06	8,014,992.76	7,865,439.42	144,475.59
Regulatory Agencies:	100	400,180.99	302,836.22	97,344.77	396,724.87	312,542.33	84,182.54	554,750.57	452,851.44	101,899.13
Food and Drugs Authority	80	250,343.56	175,240.49	75,103.07	262,232.55	198,489.51	63,743.04	374,629.15	299,703.32	74,925.83
Ghana College of Pharmacists	100	3,571.00	3,571.00	-	1,445.83	1,445.83	-	3,643.84	3,643.84	-
Ghana Psychology Council	100	1,611.89	1,611.89	-	969.29	969.29	-	1,600.43	1,600.43	-
Health Facilities Regulatory Agency	80	9,471.00	7,576.80	1,894.20	7,699.87	6,159.90	1,539.97	12,249.50	9,799.60	2,449.90
Medical and Dental Council	80	25,991.57	20,793.25	5,198.31	24,983.05	19,986.44	4,996.61	30,682.71	24,546.17	6,136.54
Nursing and Midwifry Council for Ghana (NMwCG)	90	66,892.05	60,202.84	6,689.20	59,545.64	53,057.82	6,487.81	79,419.63	71,477.66	7,941.96
Pharmacy Council	80	26,597.44	21,277.95	5,319.49	24,678.34	19,742.67	4,935.67	28,806.22	23,044.98	5,761.24
Allied Health Professional Council	80	12,021.12	9,616.89	2,404.22	12,397.16	9,917.73	2,479.43	20,662.73	16,590.35	4,072.38
Traditional Medicine Practice Council	80	3,681.37	2,945.10	736.27	2,773.13	2,773.13	-	3,056.35	2,445.08	611.27
Subvented Agencies:		100,329.32	100,329.32	-	81,804.16	81,804.16	-	121,857.49	121,857.49	-
Centre for Scientific Res. into Plant Medicine	100	60,989.00	60,989.00	-	56,067.86	56,067.86	-	74,535.04	74,535.04	-
Ghana College of Nurses and Midwives	100	12,977.05	12,977.05	-	13,054.45	13,054.45	-	15,366.18	15,366.18	-
Ghana College of Physicians and Surgeons	100	25,530.72	25,530.72	-	12,079.23	12,079.23	-	30,462.77	30,462.77	-
Mortuaries And Funeral Facilities Agency	100	352.50	352.50	-	333.75	333.75	-	1,078.00	1,078.00	-
St John Ambulance	100	480.04	480.04	-	268.88	268.88	-	415.50	415.50	-
Psychiatric Hospitals:		29,920.94	29,920.94	-	23,201.35	23,201.35	-	27,799.02	27,799.02	-
Accra Psychiatric Hospital	100	5,786.49	5,786.49	-	6,175.00	6,175.00		6,638.39	6,638.39	-
Ankaful Hospital	100	5,627.85	5,627.85	-	4,271.32	4,271.32		6,222.24	6,222.24	-
Pantang Hospital	100	18,506.60	18,506.60	-	12,755.03	12,755.03		14,938.39	14,938.39	-
Other Health Institutions:		1,469,837.28	1,469,837.28	-	2,026,086.45	2,026,086.45	-	1,650,169.24	1,645,091.48	-
Ahmadiyya Muslim Health Service Ghana	100	28,240.79	28,240.79	-	26,769.19	26,769.19		29,521.82	24,444.07	-
Christian Health Assoc. of Ghana (CHAG)	100	1,117,684.14	1,117,684.14	-	1,160,727.19	1,160,727.19		907,543.26	907,543.26	-
Health Training Institutions	100	323,912.35	323,912.35	-	838,590.06	838,590.06		713,104.15	713,104.15	-
National Health Insurance Authority		194,151.94	194,151.94	-	165,229.37	165,229.37	-	156,622.80	156,622.80	-
National Health Insurance Authority	100	194,151.94	194,151.94		165,229.37	165,229.37	-	156,622.80	156,622.80	-
Min. of Gender, Children & Social Protection		3,393.20	1,192.84	2,200.36	3,739.49	1,332.38	2,407.11	3,356.65	1,185.70	2,170.96
Central Adoption Authority	46	562.17	258.60	303.57	756.55	348.01	408.54	600.00	276.00	324.00
Department of Social Welfare	33	2,501.03	825.34	1,675.69	2,841.34	937.64	1,903.70	2,506.65	827.19	1,679.46
Efua Sutherland Children's Park	33	330.00	108.90	221.10	141.60	46.73	94.87	250.00	82.50	167.50

Appendix 7B: Non-Tax Reven	iue / Interi									
0 1 1 1 1 1 1 1 1 1 1 1 1 1 1 1 1 1 1 1		2	2024 Projections		2024 Actu	ıal Collection (J	an-Dec)	2	025 Projections	
Sector/ Ministry/ Department/ Agency	Capped Retention (%)	Collection	Retention	Lodgement	Collection	Retention	Lodgement	Collection	Retention	Lodgement
PUBLIC SAFETY SECTOR		1,133,636.99	557,911.67	575,725.33	1,153,545.64	609,563.59	543,982.05	1,353,343.53	635,244.99	718,098.54
Min. of Justice and Attorney General's Dep	ot.	295,318.69	220,670.14	74,648.55	303,875.51	250,372.29	53,503.23	236,073.34	169,748.29	66,325.06
Council for Law Reporting	66	650.01	429.01	221.00	539.35	355.97	183.38	652.85	430.88	221.97
General Legal Council (Ghana School of Law)	75	60,875.00	45,656.25	15,218.75	59,803.17	51,726.53	8,076.65	63,726.18	50,037.14	13,689.05
Independent Examination Committee						-	-	7,401.50	7,401.50	
Office of the Copyright Administrator	66	1,202.34	793.54	408.80	208.34	137.50	70.84	303.07	200.03	103.04
Registrar General's Department	16	70,000.00	11,200.00	58,800.00	53,776.62	8,604.26	45,172.36	62,275.00	9,964.00	52,311.00
Office of the Registrar of Companies	100	162,591.34	162,591.34	-	189,548.03	189,548.03	-	101,714.74	101,714.74	-
Legal Aid Commission		70.28	70.28	_	111.29	111.29	_	158.70	158.70	_
Legal Aid Commission	100	70.28	70.28	-	111.29	111.29	-	158.70	158.70	-
Legal Ald Commission	100	70.20	70.20	_	111.23	111.23		130.70	130.70	
Ministry of Defence		30,754.90	30,754.90	-	46,295.55	46,295.55	-	40,550.56	40,550.56	-
37 Military Hospital	100	25,878.40	25,878.40	-	38,758.22	38,758.22	-	32,850.10	32,850.10	-
Army	100	840.00	840.00	-	583.38	583.38	-	1,020.00	1,020.00	-
Air Force	100	1,800.00	1,800.00	-	5,250.00	5,250.00	-	3,600.00	3,600.00	-
Navy	100	2,236.50	2,236.50	-	1,703.95	1,703.95	-	3,080.46	3,080.46	-
Judicial Service		170,373.19	51,111.96	119,261.23	125,009.60	39,052.82	85,956.78	190,801.53	57,240.46	133,561.07
Judicial Service	30	170,373.19	51,111.96	119,261.23	125,009.60	39,052.82	85,956.78	190,801.53	57,240.46	133,561.07
Ministry of Interior		637,119.94	255,304.39	381,815.54	678,253.69	273,731.65	404,522.04	885,759.40	367,546.98	518,212.42
Criminal Investigations Department	33	11,489.31	3,791,47	7.697.84	10,486.00	3,460.38	7,025.62	11.087.90	3.659.01	7.428.89
Gaming Commission	40	78,185.34	31,274.13	46,911.20	106,442.95	43,678.99	62,763.96	136,384.17	61,335.49	75,048.67
Ghana Immigration Service	40	501,774.67	200,709.87	301,064.80	509,098.75	203,639.50	305,459.25	676,327.27	271,856.18	404,471.09
Ghana National Fire Service	33	3,469.58	1,144.96	2,324.62	4,767.23	1,573.19	3,194.04	5,469.09	2,091.71	3,377.38
Ghana Prisons Service	60	860.00	516.00	344.00	466.26	279.76	186.50	628.08	376.85	251.23
Interior Headquarters	33	33,144.44	10,937.67	22,206.78	36,832.32	12,154.67	24,677.65	40,163.49	14,069.34	26,094.15
Narcotics Control Commission	33	1,890.02	623.70	1,266.31	1,813.46	598.44	1,215.02	2,300.00	759.00	1,541.00
Ghana Police Service (HQ/MTTD)	100	,		,	,		,	410.64	410.64	,
Police Hospital	100	6,306.59	6,306.59	-	8,346.72	8,346.72	-	12,988.76	12,988.76	
MULTISECTORIAL		1,099,247.58	_	1,099,247.58	1,582,661.72	_	1,582,661.72	1,038,173.22		1,038,173.22
Accra City Revenue/Refund etc	_	15.29	_	15.29	26.33		26.33	32.86		32.86
Auction Sales	_	11,364.66		11,364.66	24,197.19		24,197.19	31,821.04		31,821.04
Dividend Payment	_	344,059.51		344,059.51	1,156,292.77		1,156,292.77	932,071.41		932,071.41
Interest on Loans/CAGD Loans Repayment	_	7,739.89		7,739.89	2,526.08	-	2,526.08	8,900.88		8,900.88
Proceeds from International Incoming		, and the second			, i			,		, in the second
Telephone Traffic (IITT) - CF's Share	-	34,156.75		34,156.75	39,181.65	-	39,181.65	39,780.26		39,780.26
NLA net income	-	20,240.00		20,240.00	-	-	-	10,276.00		10,276.00
Value Books Sales	-	5.02		5.02	0.19	-	0.19	5.77		5.77
Yield from capping policy	-	-			-	-		-		
Revised Retention	-	-			-	-		-		
Rent Deductions		-			13,799.10	-	13,799.10	15,284.99		15,284.99
Other Revenue Measures	-	681,666.47		681,666.47	346,638.42		346,638.42	-		
GRAND TOTAL		14,837,843.95	12,339,429.87	2,498,414.07	18,071,480.86	15,342,029.73	2,729,451.13	16,239,649.28	13,572,771.50	2,661,800.02

Appendix 8A: No			nternally			NIK/IG			um-Tern			00)
Sector/Ministry/	2	025 Projections		2	026 Projections		2	027 Projections		2	028 Projections	
Department/Agency	Collection	Retention	Lodgement	Collection	Retention	Lodgement	Collection	Retention	Lodgement	Collection	Retention	Lodgement
ADMINISTRATION SECTOR	1,573,120.42	1,427,031.31	146,089.11	1,990,591.27	1,830,680.75	159,910.52	2,142,594.03	1,976,105.52	166,488.51	2,342,497.98	2,153,258.04	189,239.93
Office of Government Machinery	344,836.99	312,178.34	32,658.65	607,327.36	570,560.03	36,767.33	658,217.34	619,428.85	38,788.48	717,568.37	676,099.98	41,468.39
Ghana Investment Promotion Centre	74,434.27	49,126.62	25,307.65	80,191.24	52,926.22	27,265.02	83,342.12	55,005.80	28,336.32	85,342.12	56,325.80	29,016.32
National Identification Authority	19,316.20	12,748.69	6,567.51	25,372.79	16,746.04	8,626.75	27,910.07	18,420.65	9,489.42	33,492.08	22,104.77	11,387.31
Ghana Card Project	205,334.28	205,334.28	-	451,735.41	451,735.41	-	496,908.95	496,908.95	-	546,599.85	546,599.85	-
Office of the Chief of Staff	360.00	118.80	241.20	405.00	133.65	271.35	450.00	148.50	301.50	510.00	168.30	341.70
State Interest and Governance Authority	351.00	351.00	-	358.02	358.02	-	365.04	365.04	-	372.06	372.06	-
Internal Audit Agency	3,403.40	3,403.40	-	3,743.74	3,743.74	-	4,118.11	4,118.11	-	4,529.93	4,529.93	-
Government Communications	41,637.84	41,095.55	542.29	45,521.16	44,916.95	604.21	45,123.05	44,461.81	661.24	46,722.33	45,999.27	723.06
Ghana Broadcasting Corporation	40,217.89	40,217.89	-	44,312.74	44,312.74	-	43,800.57	43,800.57	-	45,276.21	45,276.21	-
Ghana News Agency	1,166.49	750.93	415.56	938.96	469.48	469.48	1,046.82	523.41	523.41	1,154.66	577.33	577.33
Information Service Department	253.46	126.73	126.73	269.46	134.73	134.73	275.66	137.83	137.83	291.46	145.73	145.73
Office of the Head of Civil Service	9,315.10	8,807.49	507.61	9,995.67	9,463.89	531.78	11,034.77	10,488.88	545.89	12,594.41	12,037.06	557.35
Office of the Head of Civil Service (HQ)	30.00	-	30.00	31.75	-	31.75	35.00	-	35.00	35.00	-	35.00
Civil Service Training Centre	2,972.92	2,972.92	-	3,025.93	3,025.93	-	3,191.78	3,191.78	-	3,358.79	3,358.79	-
Government Secretarial School	1,560.85	1,560.85	-	1,935.46	1,935.46	-	2,669.77	2,669.77	-	3,920.68	3,920.68	-
Institute of Technical Supervision	241.24	241.24	-	274.24	274.24	-	307.24	307.24	-	340.24	340.24	-
Public Records & Archives Admin. Dept.	4,244.03	3,819.63	424.40	4,456.31	4,010.68	445.63	4,553.09	4,097.78	455.31	4,655.90	4,190.31	465.59
Management Services Department	266.06	212.85	53.21	271.98	217.58	54.40	277.89	222.31	55.58	283.80	227.04	56.76
<b>Public Services Commission</b>	190.33	62.81	127.52	199.85	65.95	133.90	209.84	69.25	140.59	220.33	72.71	147.62
Public Services Commission	190.33	62.81	127.52	199.85	65.95	133.9	209.84	69.25	140.59	220.33	72.71	147.62
Electoral Commission	405.79	267.82	137.97	417.42	275.50	141.92	687.53	453.77	233.76	10,441.62	6,891.47	3,550.15
Electoral Commission	405.79	267.82	137.97	417.42	275.50	141.92	687.53	453.77	233.76	10,441.62	6,891.47	3,550.15
Ministry of Foreign Affairs	334,329.78	301,344.81	32,984.97	519,193.33	482,474.33	36,719.00	563,626.97	526,049.85	37,577.12	612,114.22	573,525.15	38,589.07
Accra International Conference Center	9,396.16	9,396.16	-	7,873.57	7,873.57	-	8,091.40	8,091.40	-	8,332.86	8,332.86	-
Foreign Affairs Hq.(Finance Bureau)	7,902.84	1,264.45	6,638.39	9,211.62	1,473.86	7,737.76	9,211.62	1,473.86	7,737.76	9,606.80	1,537.09	8,069.71
Missions	77,489.94	51,143.36	26,346.58	85,238.94	56,257.70	28,981.24	87,762.83	57,923.47	29,839.36	89,762.83	59,243.47	30,519.36
Passport Office	239,540.84	239,540.84	-	416,869.20	416,869.20	-	458,561.12	458,561.12	-	504,411.73	504,411.73	-
Ministry of Finance	315,845.00	251,141.40	64,703.60	329,228.85	260,379.03	68,849.82	335,344.16	265,412.33	69,931.83	360,491.01	278,026.74	82,464.27
Controller and Accountant-General's Department	106 201 10	42 520 47	63,780.71	112,655.85	45,062.34	67,593.51	113,655.85	45,462.34	68,193.51	133,625.85	53,450.34	80,175.51
	106,301.18	42,520.47	05,700.71	112,033.03	13,002.31	07,555.51		<u> </u>	<u> </u>		33, 130.3 .	
General Administration and Finance	203,036.74	203,036.74	-	207,876.25	207,876.25	-	209,752.81	209,752.81	<u>.</u>	211,240.45	211,240.45	<u> </u>
General Administration and Finance Ghana Statistical Service	·	·	-	·	·	-	·	·	- - -		,	- <u>-</u>
	203,036.74	203,036.74	-	207,876.25	207,876.25	-	209,752.81	209,752.81	- - -	211,240.45	211,240.45	- -

Appendix 8A: Non-Tax		025 Projections	ily Gener		026 Projections	3F) 2U23		027 Projections	II ESUIIIau		028 Projections	
Sector/Ministry/ Department/Agency	Collection	Retention	Lodgement	Collection	Retention	Lodgement	Collection	Retention	Lodgement	Collection	Retention	Lodgement
ADMINISTRATION SECTOR	1,573,120.42	1,427,031.31	146,089.11	1.990.591.27	1,830,680.75	159,910.52	2.142.594.03	1,976,105.52	166,488.51	2,342,497.98	2,153,258.04	189,239,93
Ghana Revenue Authority	457,213.20	457,213.20	146,089.11	407,294.92	407,294.92	159,910.52	448,024.41	448,024.41	100,488.51	492,826.86	492,826.86	189,239.93
Ghana Revenue Authority	457,213.20	457,213.20	-	407,294.92	407,294.92	-	448,024.41	448,024.41		492,826.86	492,826.86	-
Ghana Revenue Authority	437,213.20	437,213.20		407,294.92	.,		440,024.41	440,024.41		492,620.60	492,820.80	
Independent Tax Appeals Board	202.50	202.50	-	286.50	286.50	-	370.50	370.50	-	454.50	454.50	-
Independent Tax Appeals Board	202.50	202.50	-	286.50	286.50	-	370.50	370.50	-	454.50	454.50	-
Securities and Exchange Commission	73,882.24	73,882.24	-	74,153.25	74,153.25	-	76,349.03	76,349.03	-	78,101.72	78,101.72	-
Securities and Exchange Commission	73,882.24	73,882.24	-	74,153.25	74,153.25	-	76,349.03	76,349.03	-	78,101.72	78,101.72	-
Ministry of Local Government, Chieftaincy, and Religious Affairs	36,899.49	21,930.70	14,968.79	42,494.12	25,727.35	16,766.77	48,729.48	29,458.65	19,270.83	57,684.93	35,221.85	22,463.08
Births and Deaths Registry	20,936.88	6,909.17	14,027.71	23,409.36	7,725.09	15,684.27	27,264.85	8,997.40	18,267.45	31,060.57	10,249.99	20,810.58
Dept. of Parks and Gardens	1,404.60	463.52	941.08	1,615.67	533.17	1,082.50	1,497.58	494.20	1,003.38	2,466.42	813.92	1,652.50
Institute of Local Government Studies	9,600.00	9,600.00	-	11,520.00	11,520.00	-	13,824.00	13,824.00	-	16,588.80	16,588.80	-
Land Use and Spatial Planning	4,958.01	4,958.01	-	5,949.09	5,949.09	-	6,143.05	6,143.05	-	7,569.14	7,569.14	-
ECONOMIC SECTOR	2,824,594.77	2,333,099.21	491,495.56	3,555,368.14	3,023,046.43	532,321.70	3,819,185.79	3,233,204.48	585,981.32	4,063,728.57	3,385,103.47	678,625.10
Ministry of Food and Agriculture	75,179.58	29,657.40	45,522.18	82,172.33	32,330.69	49,841.64	89,405.07	35,384.84	54,020.23	98,453.43	38,668.40	59,785.03
Animal Production Department	1,369.02	526.16	842.86	1,509.61	498.17	1,011.44	1,660.57	547.99	1,112.58	1,826.63	602.79	1,223.84
Grains and Legumes Development Board	867.33	572.44	294.89	919.81	607.07	312.74	1,046.29	690.55	355.74	1,256.29	829.15	427.14
Human Resource Dev. and Mgt Directorate:	10,680.02	10,680.02	-	11,607.89	11,607.89	-	12,730.19	12,730.19	-	13,623.49	13,623.49	-
HRDMD (HQ)	267.75	267.75	-	268.50	268.50	-	288.05	288.05	-	302.00	302.00	-
Adidome Farm Institute	1,580.00	1,580.00	-	1,635.00	1,635.00	-	1,782.00	1,782.00	-	1,823.12	1,823.12	-
Animal Health and Production Institute	3,026.60	3,026.60	-	3,381.76	3,381.76	-	3,734.10	3,734.10	-	3,913.50	3,913.50	-
Asuansi Farm Institute	75.60	75.60	-	91.00	91.00	-	104.72	104.72	-	115.33	115.33	-
Damongo Agric College	88.80	88.80	-	101.20	101.20	-	114.60	114.60	-	129.20	129.20	-
Ejura Agric College	1,460.42	1,460.42	-	1,533.44	1,533.44	-	1,610.11	1,610.11	-	1,690.61	1,690.61	-
Kwadaso Agric College	3,447.99	3,447.99	-	3,792.79	3,792.79	-	4,172.07	4,172.07	-	4,589.27	4,589.27	-
Ohawu Agric College	532.80	532.80	-	557.00	557.00	-	618.00	618.00	-	679.00	679.00	-
Wenchi Farm Institute Plant Protection and Regulatory Service	200.06	200.06	-	247.20	247.20	-	306.54	306.54	-	381.46	381.46	-
Directorate	15,388.10	2,023.20	13,364.90	16,257.94	2,113.53	14,144.41	17,413.85	2,263.80	15,150.05	19,458.14	2,529.56	16,928.58
Tree Crops Development Authority	14,088.17	9,298.19	4,789.98	15,496.99	10,228.01	5,268.98	17,046.68	11,250.81	5,795.87	18,751.36	12,375.90	6,375.46
Veterinary Services Department	32,786.94	6,557.39	26,229.55	36,380.09	7,276.02	29,104.07	39,507.49	7,901.50	31,605.99	43,537.52	8,707.50	34,830.02
Ministry of Fisheries and Aquaculture Dev.	173,176.32	124,121.95	49,054.37	175,685.50	124,790.00	50,895.50	187,662.53	134,020.47	53,642.06	198,689.12	142,822.50	55,866.62
Fisheries Commission	132,729.80	89,742.41	42,987.39	129,172.01	85,253.53	43,918.48	134,172.01	88,553.53	45,618.48	137,175.01	90,535.51	46,639.50
National Premix Fuel Secretariat	40,446.52	34,379.54	6,066.98	46,513.49	39,536.47	6,977.02	53,490.52	45,466.94	8,023.58	61,514.11	52,286.99	9,227.12

Color:	Appendix 8A: Non-Tax			ily Genera			st) 2025-			ı Estimat			
Secretary Services (1.55 and 1.55 and 1	Sector/Ministry/	2	025 Projections		2	026 Projections		2	027 Projections		2	028 Projections	
	Department/Agency	Collection	Retention	Lodgement	Collection	Retention	Lodgement	Collection	Retention	Lodgement	Collection	Retention	Lodgement
Sementary Commission: 28,944,97   245,603.23   43,341,74   33,0976,72   281,330.21   49,645.51   390,881.74   331,994.77   38,857.27   407,447.09   305,888.40   10,581.   Supposed Feder Office   70,411.40   59,849.77   10,561.72   77,392.13   62,942.31   11,089.82   77,682.37   65,984.11   11,644.26   81,090.66   69,682.21   12,763.37   12,764.67   12,769.82   12,769.83   12,766.73   12,769.83   12,	ECONOMIC SECTOR	2,824,594.77	2,333,099.21	491,495.56	3,555,368.14	3,023,046.43	532,321.70	3,819,185.79	3,233,204.48	585,981.32	4,063,728.57	3,385,103.47	678,625.10
	Ministry of Lands and Natural Resources	1,149,954.58	886,418.03	263,536.55	1,492,987.48	1,202,768.18	290,219.30	1,644,678.23	1,316,183.06	328,495.17	1,756,391.94	1,353,364.12	403,027.82
prosepts provided from the Start (Market Provided From the Sta	Forestry Commission:	288,944.97	245,603.23	43,341.74	330,976.72	281,330.21	49,646.51	390,581.74	331,994.47	58,587.27	407,447.09	305,888.40	101,558.69
## Processor   1,125,00   1,125,0	Corporate Head Office	70,411.49	59,849.77	10,561.72	73,932.13	62,842.31	11,089.82	77,628.37	65,984.11	11,644.26	81,509.66	69,283.21	12,226.45
	Forestry Services Division	128,478.93	109,207.09	19,271.84	160,598.67	136,508.87	24,089.80	208,778.27	177,461.53	31,316.74	212,850.66	140,481.44	72,369.22
hand Geological Survey, Authority hand Geological Survey, Authority hand Geological Survey, Authority hand Registral Albuman Dev. 9,681.33	Timber Industry Development Division	75,000.00	63,750.00	11,250.00	76,875.00	65,343.75	11,531.25	78,732.91	66,922.97	11,809.94	80,011.92	68,010.13	12,001.79
Internal Engrated Allumian Dev. 9,681.39	Wildlife Division	15,054.55	12,796.37	2,258.18	19,570.92	16,635.28	2,935.64	25,442.19	21,625.86	3,816.33	33,074.85	28,113.62	4,961.23
Second   S	Ghana Geological Survey Authority	8,316.41	5,488.83	2,827.58	8,653.00	5,710.98	2,942.02	9,377.14	6,188.91	3,188.23	11,164.77	7,368.75	3,796.02
April   Apri	Ghana Integrated Alliumium Dev. Cooperation	9,681.39	6,389.72	3,291.67	5,194.89	3,428.63	1,766.26	6,876.29	4,538.35	2,337.94	8,896.29	5,871.55	3,024.74
ands Commission   318, 231.88   105,016.52   213,215.36   350,643.93   115,709.35   234,925.04   333,069.09   1129,712.80   263,356.22   433,007.36   144,542.43   293,464.   Inferial Commission   493,226.52   493,226.52   493,226.52   475,728.15   755,728.15   - 793,109.56   793,109.56   - 832,372.54   832,372.54   Inferial Commission   493,931.74   26,993.42   26,993.42   26,993.42   - 36,671.61   - 45,839.51   - 45,839.51   - 51,340.25   51,340.25   - 11,340.45   Inferial Commission   439,591.74   326,945.63   112,646.11   467,443.60   347,551.56   119,892.04   503,338.23   376,370.74   126,967.49   545,923.49   410,494.75   135,428.14   Inhare Enterprises Agency   20,17.45   1,331.52   685.93   2,092.16   1,380.83   711.33   2,118.45   1,388.18   720.27   2,143.03   1,414.40   728.8   Inhare Free Zones Authority   190,220.80   178,807.55   11,413.25   202,320.00   190,180.80   12,139.20   224,550.40   211,077.38   13,473.02   250,400.00   235,376.00   15,024.14   Inhare Standards Authority   204,681.42   120,762.04   83,919.38   217,835.61   128,523.01   89,312.60   228,109.47   134,584.59   95,524.88   241,271.46   142,350.16   98,921.14   Inhare Standards Authority   33,699.09   17,860.52   15,838.57   35,999.91   19,079.42   16,919.49   39,204.70   20,778.49   18,426.21   42,340.17   22,440.29   19,989.18   Inhare Tree Tomas Agriculture and Commission   45.00   29.70   15.30   50,000   33.00   17.00   55.00   36.30   18.70   60.00   39.00   20.00   Inhare Tree Tomas Agriculture and Commission   45.00   29.70   15.30   50,000   33.00   17.00   55.00   36.30   18.70   60.00   39.00   58.44   Inhare Tree Tomas Agriculture and Commission   45.00   29.70   15.30   50,000   33.00   17.00   55.00   36.30   18.70   60.00   39.00   58.44   Inhare Tree Tomas Agriculture and Commission   45.00   29.70   15.30   50,000   33.00   17.00   55.00   36.30   18.70   67.90.50   43,784.66   23,812.25   Inhare Tree Tomas Agriculture and Commission   45.00   29.70   15.30   50.00   36.00   17.00   55.00   36.30   18.70   67.90	Ghana Integrated Iron and Steel Development Corporation	2,530.00	1,669.80	860.20	2,763.15	1,823.68	939.47	3,016.00	1,990.56	1,025.44	3,480.70	2,297.26	1,183.44
Hillerals Commission   493,226.52   493,226.52   - 755,728.15   755,728.15   - 793,109.56   - 832,372.54   832,372.54   - 161,600.55   - 16	Ghana School of Survey and Mapping	2,029.98	2,029.98	-	2,365.57	2,365.57	-	2,808.90	2,808.90	-	3,682.94	3,682.94	-
## 150   Finistry of Trade, Agribusiness and multi-try of Trade and Carbon Science	Lands Commission	318,231.88	105,016.52	213,215.36	350,634.39		234,925.04	393,069.09	129,712.80	263,356.29	438,007.36	144,542.43	293,464.93
Hinistry of Trade, Agribusiness and diustry of Trade, Agribusiness and	Minerals Commission	493,226.52	493,226.52	-	755,728.15	755,728.15	-	793,109.56	793,109.56	-	832,372.54	832,372.54	-
Handa Export Promotion Authority 850.00 561.00 289.00 870.00 574.20 295.80 880.00 580.80 299.20 900.00 594.00 366. Hana Enterprises Agency 2,017.45 1,331.52 685.93 2,092.16 1,380.83 711.33 2,118.45 1,398.18 720.27 2,143.03 1,414.40 728. Hana Enterprises Agency 190,220.80 178,807.55 11,413.25 202,320.00 190,180.80 12,139.20 224,550.40 211,077.38 13,473.02 250,400.00 235,376.00 15,024. Hana Standards Authority 204,661.42 120,762.04 83,919.38 217,835.61 128,523.01 89,312.60 228,109.47 134,584.59 93,524.88 241,271.46 142,350.16 98,921. Hana Regional Appropriate Technology 8,077.98 7,593.30 484.68 8,276.92 7,780.30 496.62 8,420.21 7,915.00 505.21 8,808.83 8,280.30 528. Hinistry of Trade and Industry(HQ) 33,699.09 17,860.52 15,838.57 35,998.91 19,079.42 16,919.49 39,204.70 20,778.49 18,426.21 42,340.17 22,440.29 19,899. Hin. of Tourism, Culture and Creative to St. 10 1,114.20 15,	Office of the Administrator of Stool Lands	26,993.42	26,993.42	-	36,671.61	36,671.61	-	45,839.51	45,839.51	-	51,340.25	51,340.25	-
Hana Export Promotion Authority 850.00 561.00 289.00 870.00 574.20 295.80 880.00 580.80 299.20 900.00 594.00 306. hana Enterprises Agency 2,017.45 1,331.52 685.93 2,092.16 1,380.83 711.33 2,118.45 1,398.18 720.27 2,143.03 1,414.40 728. hana Free Zones Authority 190,220.80 178,807.55 11.413.25 202,320.00 190,180.80 12,139.20 224,550.40 211,077.38 13,473.02 250,400.00 235,376.00 15,024. hana Regional Appropriate Technology 40,661.42 120,762.04 83,919.38 217,835.61 128,523.01 89,312.60 228,109.47 134,584.59 93,524.88 241,271.46 142,350.16 98,921. hana Regional Appropriate Technology 8,077.98 7,593.30 484.68 8,276.92 7,780.30 496.62 8,420.21 7,915.00 505.21 8,808.83 8,280.30 528. linistry of Trade and Industry(HQ) 33,699.09 17,860.52 15,838.57 35,998.91 19,079.42 16,919.49 39,204.70 20,778.49 18,426.21 42,340.17 22,440.29 19,899. shana International Trade Commission 45.00 29.70 15.30 50.00 33.00 17.00 55.00 36.30 18.70 60.00 39.60 20. linis of Tourism, Culture and Creative to the Company 87.82 41.07 171.42 239.05 439.04 144.88 294.16 551.66 183.70 367.96 702.48 231.82 470. olklore Board 144.00 95.04 48.96 156.00 102.96 53.04 168.00 110.88 57.12 180.00 118.80 61. hana Dance Ensemble 385.38 24,368.11 12,553.27 37,321.35 24,632.09 12,660.30 15,786.40 178.68 595.59 393.09 202. linis of Contrast Training 198.00 198.00 - 231.00 231.00 - 246.00 246.00 - 227.00 29	Ministry of Trade, Agribusiness and	420 E01 74	226 045 62	112 646 11	467 442 60	247 551 56	110 902 04	E02 220 22	276 270 74	126 067 40	E4E 022 40	410 404 75	125 420 74
hana Enterprises Agency 2,017.45 1,331.52 685.93 2,092.16 1,380.83 711.33 2,118.45 1,398.18 720.27 2,143.03 1,414.40 728. hana Free Zones Authority 190,220.80 178,807.55 11,413.25 202,320.00 190,180.80 12,139.20 224,550.40 211,077.38 13,473.02 250,400.00 235,376.00 15,024. hana Regional Appropriate Technology and Industrial Service (GRATIS) 8,077.98 7,593.30 484.68 8,276.92 7,780.30 496.62 8,420.21 7,915.00 505.21 8,808.83 8,280.30 528. hinstry of Trade and Industry(HQ) 33,699.09 17,860.52 15,838.57 35,998.91 19,079.42 16,919.49 39,204.70 20,778.49 18,426.21 42,340.17 22,440.29 19,899. hana International Trade Commission 45.00 29.70 15.30 50.00 33.00 17.00 55.00 36.30 18.70 60.00 39.60 20. htm. of Tourism, Culture and Creative trade and Industry HQ 10.47 171.42 29.58 87.58 57.80 29.78 88.50 58.41 30.09 89.00 58.74 33,784.66 23,812.50 15,812.50 15,812.50 15,813.50 15,812.50 15,813.50	Industry					1							· ·
hana Free Zones Authority 190,220.80 178,807.55 11,413.25 202,320.00 190,180.80 12,139.20 224,550.40 211,077.38 13,473.02 250,400.00 235,376.00 15,024, hana Standards Authority 204,681.42 120,762.04 83,919.38 217,835.61 128,523.01 89,312.60 228,109.47 134,584.59 93,524.88 241,271.46 142,350.16 98,921. hana Regional Appropriate Technology and Industrial Service (GRATIS) 8,077.98 7,593.30 484.68 8,276.92 7,780.30 496.62 8,420.21 7,915.00 505.21 8,808.83 8,280.30 528.   Initiative of Trade and Industry(HQ) 33,699.09 17,860.52 15,838.57 35,998.91 19,079.42 16,919.49 39,204.70 20,778.49 18,426.21 42,340.17 22,440.29 19,899.   Shana International Trade Commission 45.00 29.70 15.30 50.00 33.00 17.00 55.00 33.00 18.70 60.00 39,60 20.   Initiative of Tourism, Culture and Creative rts bibliogrom Theatre Company 87.00 57.42 29.58 87.58 57.80 29.78 88.50 58.41 30.09 89.00 58.74 330.   Initiation of Grania Languages 410.47 171.42 239.05 439.04 144.88 294.16 551.66 183.70 367.96 702.48 231.82 470.   Initiation of Grania Languages 140.00 95.04 48.96 156.00 102.96 53.04 168.00 110.88 57.12 180.00 118.80 61.   hana Dance Ensemble 338.53 254.55 131.03 455.45 300.60 154.85 55.52 346.84 178.68 595.59 393.09 202.   hana Museums and Monuments Board 4,993.99 3,230.03 1,663.96 5,254.21 3,467.78 1,786.43 6,020.04 3,973.23 2,046.81 7,248.66 4,783.98 2,464.   hana Tourism Authorithy 36,921.38 24,368.11 12,553.27 37,321.35 24,632.09 12,689.26 39,121.55 5,820.03 13,301.23 41,191.25 27,186.23 14,005.   instructe(HOTCATT) 4080 198.00 198.00 198.00 198.00 198.00 198.00 198.00 198.00 198.00 198.00 198.00 198.00 198.00 198.00 198.00 138.30 23.00 23.00 23.00 23.00 23.00 23.00 23.00 24.50 13.00 24.50 141.44 562.00 370.92 191.00 24.50 141.44 562.00 370.92 191.00 24.50 141.44 562.00 370.92 191.00 24.50 141.44 562.00 370.92 191.00 24.50 141.44 562.00 370.92 191.00 24.50 141.44 562.00 370.92 191.00 24.50 141.44 562.00 370.92 191.00 24.50 141.44 562.00 370.92 191.00 24.50 141.44 562.00 370.92 191.00 24.50 141.44 562.00 370.92 191.00 24.50 141.44 562.0													306.00
Hana Standards Authority 204,681.42 120,762.04 83,919.38 217,835.61 128,523.01 89,312.60 228,109.47 134,584.59 93,524.88 241,271.46 142,350.16 98,921.  Hana Regional Appropriate Technology and Industrial Service (GRATIS) 8,077.98 7,593.30 484.68 8,276.92 7,780.30 496.62 8,420.21 7,915.00 505.21 8,808.83 8,280.30 528.  Hinistry of Trade and Industry(HQ) 33,699.09 17,860.52 15,838.57 35,998.91 19,079.42 16,919.49 39,204.70 20,778.49 18,426.21 42,340.17 22,440.29 19,899.53 and International Trade Commission 45.00 29,70 15.30 50.00 33.00 17.00 55.00 36.30 18.70 60.00 39.60 20.  Hin. of Tourism, Culture and Creative trs  trs  57,823.08 37,703.93 20,119.15 59,090.94 38,264.73 20,826.22 62,960.92 40,779.56 22,181.36 67,597.05 43,784.66 23,812.55 15.00 10.00 1								,	,		· ·		728.63
then Regional Appropriate Technology in the Regional Appr	·	·	· · · · · · · · · · · · · · · · · · ·				·	·				· ·	· · · · · · · · · · · · · · · · · · ·
Ininstry of Trade and Industry(HQ)	·	204,681.42	120,762.04	83,919.38	217,835.61	128,523.01	89,312.60	228,109.47	134,584.59	93,524.88	241,271.46	142,350.16	98,921.30
Sinana International Trade Commission 45.00 29.70 15.30 50.00 33.00 17.00 55.00 36.30 18.70 60.00 39.60 20.    Sin. of Tourism, Culture and Creative trists   S7,823.08   37,703.93   20,119.15   59,090.94   38,264.73   20,826.22   62,960.92   40,779.56   22,181.36   67,597.05   43,784.66   23,812.35	and Industrial Service (GRATIS)	,			·			·			-	·	528.53
Thin. of Tourism, Culture and Creative arts  57,823.08 37,703.93 20,119.15 59,090.94 38,264.73 20,826.22 62,960.92 40,779.56 22,181.36 67,597.05 43,784.66 23,812.33 20,119.15 2	, , , , , ,	·	· · · · · · · · · · · · · · · · · · ·						· ·				19,899.88
### 15/823.08   37/03.33   20,119.15   59,090.94   38,264.73   20,826.22   40,79.56   22,181.36   67,597.05   43,748.66   23,812.35   24,312.35   24,312.35   24,6312.35   24,	Ghana International Trade Commission	45.00	29.70	15.30	50.00	33.00	17.00	55.00	36.30	18.70	60.00	39.60	20.40
ureau of Ghana Languages 410.47 171.42 239.05 439.04 144.88 294.16 551.66 183.70 367.96 702.48 231.82 470.00 olklore Board 144.00 95.04 48.96 156.00 102.96 53.04 168.00 110.88 57.12 180.00 118.80 61.00 olklore Board 385.38 254.35 131.03 455.45 300.60 154.85 525.52 346.84 178.68 595.59 393.09 202.00 olklore Board 4,893.99 3,230.03 1,663.96 5,254.21 3,467.78 1,786.43 6,020.04 3,973.23 2,046.81 7,248.46 4,783.98 2,464.00 olklore Board 4,893.99 3,230.03 1,663.96 5,254.21 3,467.78 1,786.43 6,020.04 3,973.23 2,046.81 7,248.46 4,783.98 2,464.00 olklore Board 4,893.99 3,230.03 1,663.96 5,254.21 3,467.78 1,786.43 6,020.04 3,973.23 2,046.81 7,248.46 4,783.98 2,464.00 olklore Board 4,893.99 3,230.03 1,663.96 5,254.21 3,467.78 1,786.43 6,020.04 3,973.23 2,046.81 7,248.46 4,783.98 2,464.00 olklore Board 4,893.99 3,230.03 1,663.96 5,254.21 3,467.78 1,786.43 6,020.04 3,973.23 2,046.81 7,248.46 4,783.98 2,464.00 olklore Board 4,893.99 36,921.38 24,368.11 12,553.27 37,321.35 24,632.09 12,689.26 39,121.25 25,820.03 13,301.23 41,191.25 27,186.23 14,005.00 olklore Board 4,893.99 198.00 198.00 198.00 231.00 231.00 231.00 231.00 264.00 264.00 264.00 264.00 297.00 297.00 297.00 olklore Board 4,893.99 3,230.34 3,103.24 3,1	Min. of Tourism, Culture and Creative Arts	57,823.08	37,703.93	20,119.15	59,090.94	38,264.73	20,826.22	62,960.92	40,779.56	22,181.36	67,597.05	43,784.66	23,812.39
loklore Board 144.00 95.04 48.96 156.00 102.96 53.04 168.00 110.88 57.12 180.00 118.80 61  Inhana Dance Ensemble 385.38 254.35 131.03 455.45 300.60 154.85 525.52 346.84 178.68 595.59 393.09 202  Inhana Museums and Monuments Board 4,893.99 3,230.03 1,663.96 5,254.21 3,467.78 1,786.43 6,020.04 3,973.23 2,046.81 7,248.46 4,783.98 2,464.  Inhana Tourism Authorithy 36,921.38 24,368.11 12,553.27 37,321.35 24,632.09 12,689.26 39,121.25 25,820.03 13,301.23 41,191.25 27,186.23 14,005.  Inhana Tourism Training Stourism Training 198.00 198.00 - 231.00 231.00 - 264.00 264.00 - 297.00 297.00 297.00  Inhana Memorial Park 8,109.71 5,576.08 2,533.63 7,824.42 5,164.12 2,660.30 8,215.65 5,422.33 2,793.32 8,626.45 5,693.46 2,932.  Inhana Dance Ensemble 53.04 178.68 57.12 180.00 118.80 61  Inhana Dance Ensemble 53.04 178.68 57.12 180.00 118.80 61  Inhana Dance Ensemble 55.04 178.68 57.12 180.00 118.80 61  Inhana Dance Ensemble 55.04 178.68 57.12 180.00 118.80 61  Inhana Dance Ensemble 57.12 180.00 119.80 575.50 141.44 562.00 178.00	Abibigroma Theatre Company	87.00	57.42	29.58	87.58	57.80	29.78	88.50	58.41	30.09	89.00	58.74	30.26
thana Dance Ensemble 385.38 254.35 131.03 455.45 300.60 154.85 525.52 346.84 178.68 595.59 393.09 202.  The property of the pr	Bureau of Ghana Languages	410.47	171.42	239.05	439.04	144.88	294.16	551.66	183.70	367.96	702.48	231.82	470.66
thana Museums and Monuments Board 4,893.99 3,230.03 1,663.96 5,254.21 3,467.78 1,786.43 6,020.04 3,973.23 2,046.81 7,248.46 4,783.98 2,464.  thana Tourism Authorithy 36,921.38 24,368.11 12,553.27 37,321.35 24,632.09 12,689.26 39,121.25 25,820.03 13,301.23 41,191.25 27,186.23 14,005.00 10,000 10,	Folklore Board	144.00	95.04	48.96	156.00	102.96	53.04	168.00	110.88	57.12	180.00	118.80	61.20
thana Tourism Authorithy 36,921.38 24,368.11 12,553.27 37,321.35 24,632.09 12,689.26 39,121.25 25,820.03 13,301.23 41,191.25 27,186.23 14,005.00   Total Catering & Tourism Training Institute (HOTCATT) 198.00 198.00 - 231.00 - 264.00 - 264.00 - 297.00 297.00 - 297.00 297.00 - 297.00	Ghana Dance Ensemble	385.38	254.35	131.03	455.45	300.60	154.85	525.52	346.84	178.68	595.59	393.09	202.50
totel, Catering & Tourism Training Institute (HOTCATT)  198.00  198.00  - 231.00  231.00  - 264.00  - 264.00  - 297.00  297.00  - 297.00	Ghana Museums and Monuments Board	4,893.99	3,230.03	1,663.96	5,254.21	3,467.78	1,786.43	6,020.04	3,973.23	2,046.81	7,248.46	4,783.98	2,464.48
Institute(HOTCATT)	Ghana Tourism Authorithy	36,921.38	24,368.11	12,553.27	37,321.35	24,632.09	12,689.26	39,121.25	25,820.03	13,301.23	41,191.25	27,186.23	14,005.03
lational Commission on Culture 1,972.12 650.80 1,321.32 2,027.15 668.96 1,358.19 2,072.79 684.02 1,388.77 2,116.84 698.56 1,418.  Interval Lational Film Authority 298.00 196.68 101.32 356.00 234.96 121.04 416.00 274.56 141.44 562.00 370.92 191.04	Hotel, Catering & Tourism Training Institute(HOTCATT)	198.00	198.00	-	231.00	231.00	-	264.00	264.00	-	297.00	297.00	-
lational Film Authority 298.00 196.68 101.32 356.00 234.96 121.04 416.00 274.56 141.44 562.00 370.92 191.	Kwame Nkrumah Memorial Park	8,109.71	5,576.08	2,533.63	7,824.42	5,164.12	2,660.30	8,215.65	5,422.33	2,793.32	8,626.45	5,693.46	2,932.99
	National Commission on Culture	1,972.12	650.80	1,321.32	2,027.15	668.96	1,358.19	2,072.79	684.02	1,388.77	2,116.84	698.56	1,418.28
ational Symphony Orchestra 305 06 201 34 103 72 457 60 302 02 155 58 610 13 402 69 207 44 613 58 404 96 208	National Film Authority	298.00	196.68	101.32	356.00	234.96	121.04	416.00	274.56	141.44	562.00	370.92	191.08
200.00 July 201.00   201.00   201.00   201.00   201.00   201.00   201.00   201.00   201.00   201.00   201.00	National Symphony Orchestra	305.06	201.34	103.72	457.60	302.02	155.58	610.13	402.69	207.44	613.58	404.96	208.62
lational Theatre (Main) 3,617.41 2,387.49 1,229.92 3,979.15 2,626.24 1,352.91 4,377.04 2,888.85 1,488.19 4,814.74 3,177.73 1,637.14 (2,10) (2,	National Theatre (Main)	3,617.41	2,387.49	1,229.92	3,979.15	2,626.24	1,352.91	4,377.04	2,888.85	1,488.19	4,814.74	3,177.73	1,637.01
V.E.B. Du Bois Memorial Centre 480.56 317.17 163.39 501.99 331.32 170.68 530.34 350.02 180.31 559.67 369.38 190.	W.E.B. Du Bois Memorial Centre	480.56	317.17	163.39	501.99	331.32	170.68	530.34	350.02	180.31	559.67	369.38	190.29

Appendix 8A: Non-Tax			ily delici			JI ) 2023			LStillat			
Sector/Ministry/	2	025 Projections		2	026 Projections		2	027 Projections		2	028 Projections	
Department/Agency	Collection	Retention	Lodgement									
ECONOMIC SECTOR	2,824,594.77	2,333,099.21	491,495.56	3,555,368.14	3,023,046.43	532,321.70	3,819,185.79	3,233,204.48	585,981.32	4,063,728.57	3,385,103.47	678,625.10
Min. of Env., Science, Tech.and Innovation	360,430.44	360,430.44	-	411,669.36	411,669.36	-	441,733.79	441,733.79	-	470,731.53	470,731.53	-
Biotech. and Nuclear Agric. Res. Institute	1,665.24	1,665.24	-	1,802.80	1,802.80	-	1,938.50	1,938.50	-	2,066.40	2,066.40	-
Council for Scientific and Industrial Research	53,723.43	53,723.43	-	63,441.64	63,441.64	-	76,502.60	76,502.60	-	89,304.06	89,304.06	-
Environmental Protection Agency	259,561.47	259,561.47	-	299,000.00	299,000.00	-	312,000.00	312,000.00	-	325,000.00	325,000.00	-
E-Waste Fund - Secretariat	2,126.37	2,126.37	-	2,236.72	2,236.72	-	2,415.92	2,415.92	-	2,701.42	2,701.42	-
Ghana Atomic Energy Commission- Secretariat	20,971.51	20,971.51	-	21,647.59	21,647.59	-	22,301.63	22,301.63	-	23,067.54	23,067.54	-
Ghana Space Science and Technology Institute (GSSTI)	943.71	943.71	-	982.38	982.38	-	1,011.86	1,011.86	-	1,042.22	1,042.22	-
National Biosafety Authority	881.47	881.47	-	891.55	891.55	-	950.99	950.99	-	1,010.42	1,010.42	-
National Nuclear Research Institute	2,380.20	2,380.20	-	2,963.70	2,963.70	-	3,538.45	3,538.45	-	3,699.25	3,699.25	-
Nuclear Power Institute	21.00	21.00	-	22.40	22.40	-	24.50	24.50	-	28.00	28.00	-
Nuclear Regulatory Authority	8,017.57	8,017.57	-	9,507.20	9,507.20	-	10,979.00	10,979.00	-	11,140.40	11,140.40	-
Radiation Protection Institute	5,583.15	5,583.15	-	5,833.38	5,833.38	-	6,515.66	6,515.66	-	7,792.68	7,792.68	-
Radiological and Medical Sciences Research Institute (R.A.M.S.R.I.)	505.53	505.53	-	559.30	559.30	-	665.19	665.19	-	773.45	773.45	-
School of Nuclear and Allied Sciences (SNAS)	4,049.80	4,049.80	-	2,780.70	2,780.70	-	2,889.49	2,889.49	-	3,105.69	3,105.69	-
Ministry of Energy and Green Transition	568,439.04	567,821.84	617.20	866,318.93	865,671.93	647.00	889,407.02	888,732.02	675.00	925,942.02	925,237.52	704.50
Ministry of Energy (HQ)	617.20	-	617.20	647.00	-	647.00	675.00	-	675.00	704.50	-	704.50
Energy Commission	83,069.66	83,069.66	-	124,468.97	124,468.97	-	133,362.77	133,362.77	-	148,035.32	148,035.32	-
National Petroleum Authority	318,124.33	318,124.33	-	508,132.99	508,132.99	-	514,255.38	514,255.38	-	516,990.02	516,990.02	-
Petroleum Commission	166,627.84	166,627.84	-	233,069.97	233,069.97	-	241,113.87	241,113.87	-	260,212.18	260,212.18	-

Appendix 8A: Non-Tax	Revenue	/ Internal	ly Genera	ited Funds	(NTR/IG	F) 2025-	<b>2028 Med</b> i	ium-Term	<b>Estimate</b>	s (GH¢'00	0)	
Sector/Ministry/	2	025 Projections		2	026 Projections		2	027 Projections		2	028 Projections	
Department/Agency	Collection	Retention	Lodgement	Collection	Retention	Lodgement	Collection	Retention	Lodgement	Collection	Retention	Lodgement
INFRASTRUCTURE	1,478,373.74	1,311,956.58	123,468.00	2,023,204.38	1,884,246.40	138,957.99	2,187,989.79	2,039,427.11	148,562.68	2,313,911.63	2,152,972.35	160,939.29
Ministry of Works, Housing and Water Resources	133,074.55	63,030.13	27,095.26	152,443.97	120,429.30	32,014.67	156,769.69	123,566.05	33,203.64	166,507.09	130,309.85	36,197.24
Architect Registration Council	888.30	586.28	302.02	963.27	635.76	327.51	999.82	659.88	339.94	1,281.50	845.79	435.71
Department of Rural Housing	57.27	37.80	19.47	62.99	41.57	21.42	65.86	43.47	22.39	68.24	45.04	23.20
Engineering Council	312.00	205.92	106.08	350.45	231.30	119.15	405.10	267.37	137.73	480.55	317.16	163.39
Ghana Hydrological Authority	117.00	87.90	29.10	209.44	138.23	71.21	126.85	83.72	43.13	271.94	179.48	92.46
Ministry of Works & Housing (Hq'ters)	4,224.91	1,394.22	2,830.69	5,798.85	1,913.62	3,885.23	6,110.73	2,016.54	4,094.19	6,810.73	2,247.54	4,563.19
Public Servants Housing Loans Scheme Board	850.00	722.50	127.50	935.00	794.75	140.25	1,028.50	874.23	154.28	1,131.35	961.65	169.70
Public Works Department	624.03	205.93	418.10	686.43	226.52	459.91	755.08	249.18	505.90	830.58	274.09	556.49
Rent Control Department	450.00	148.50	301.50	500.00	165.00	335.00	550.00	181.50	368.50	600.00	198.00	402.00
Real Estate Agency Council	51.30	33.86	17.44	57.00	37.62	19.38	62.70	41.38	21.32	68.40	45.14	23.26
Community Water and Sanitation Agency	101,056.84	42,949.16	15,158.53	115,493.53	98,169.50	17,324.03	117,630.80	99,986.18	17,644.62	120,630.80	102,536.18	18,094.62
Water Resources Commission	24,442.90	16,658.07	7,784.83	27,387.01	18,075.43	9,311.58	29,034.26	19,162.61	9,871.65	34,333.00	22,659.78	11,673.22
Ministry of Roads and Highway	66,730.21	54,762.51	11,967.70	88,215.70	75,070.31	13,145.39	94,121.34	79,547.40	14,573.94	101,607.74	85,273.09	16,334.65
Axle Load	38,755.46	38,755.46	-	58,109.79	58,109.79	-	61,242.97	61,242.97	-	65,119.13	65,119.13	-
Department of Feeder Roads	219.13	152.13	67.00	165.03	54.46	110.57	330.00	108.90	221.10	495.00	163.35	331.65
Department of Urban Roads	611.00	201.63	409.37	768.00	253.44	514.56	893.00	294.69	598.31	984.00	324.72	659.28
Ghana Highway Authority	20,289.61	13,391.14	6,898.47	21,289.61	14,051.14	7,238.47	22,589.61	14,909.14	7,680.47	24,584.00	16,225.44	8,358.56
Ministry of Roads and Highways(HQ)	6,855.01	2,262.15	4,592.86	7,883.27	2,601.48	5,281.79	9,065.76	2,991.70	6,074.06	10,425.61	3,440.45	6,985.16
Ministry of Communication, Digital Technology, and Innovations	145,359.45	84,763.88	60,595.57	197,555.91	134,145.29	63,410.62	207,874.70	141,589.35	66,285.35	217,027.55	148,398.72	68,628.84
Cyber Security Authority	6,910.00	4,560.60	2,349.40	9,134.00	6,028.44	3,105.56	9,614.00	6,345.24	3,268.76	9,984.00	6,589.44	3,394.56
Ministry of Communication, Digital Technology, and Innovations (HQ)	21.40	-	21.40	23.31	-	23.31	25.00	-	25.00	27.34	-	27.34
Data Protection Commission	6,646.79	6,646.79	-	7,976.15	7,976.15	-	9,571.38	9,571.38	-	11,485.66	11,485.66	-
Ghana Meteorological Agency	110,353.30	58,444.12	51,909.18	156,428.56	103,242.85	53,185.71	161,126.82	106,343.70	54,783.12	165,873.32	109,476.39	56,396.93
Ghana-India Kofi Annan Centre of Excellence	1,887.06	1,528.52	358.54	1,950.69	1,580.06	370.63	2,053.83	1,663.60	390.23	2,227.75	1,804.48	423.27
National Information Technology Agency (NITA)	15,520.73	10,243.68	5,277.05	17,580.41	11,603.07	5,977.34	20,594.85	13,592.60	7,002.25	22,067.11	14,564.29	7,502.82
Postal and Courier Services Reg. Comm.	2,000.00	1,320.00	680.00	2,200.21	1,452.14	748.07	2,399.98	1,583.99	815.99	2,599.76	1,715.84	883.92
Ghana Investment Fund for Electronic Communications (GIFEC)	2,020.16	2,020.16		2,262.58	2,262.58		2,488.84	2,488.84		2,762.61	2,762.61	
National Communications Authority	307,918.71	307,918.71	_	473,993.88	473,993.88	_	513,527.38	513,527.38	_	528,894.84	528,894.84	_
National Communications Authority	307,918.71	307,918.71	-	473,993.88	473,993.88	-	513,527.38	513,527.38	-	528,894.84	528,894.84	-
Ministry of Transport	399,165.79	375,356.31	23,809.48	459,019.33	428,632.02	30,387.31	526,262.73	491,762.98	34,499.75	605,448.70	565,670.14	39,778.56
Ministry of Transport (HQ)	2,463.84	2,463.84	-	434.65	434.65	-	456.00	456.00	-	472.00	472.00	-
Driver and Vehicle Licensing Authority	341,379.96	336,379.96	5,000.00	394,902.07	386,166.85	8,735.22	453,882.47	443,836.97	10,045.50	521,958.37	510,406.04	11,552.33
National Road Safety Authority	47,468.43	31,329.16	16,139.27	55,343.70	36,526.84	18,816.86	63,049.79	41,612.86	21,436.93	73,558.09	48,548.34	25,009.75
Ghana Railway Development Authority	7,853.56	5,183.35	2,670.21	8,338.91	5,503.68	2,835.23	8,874.47	5,857.15	3,017.32	9,460.24	6243.76	3216.48
Ghana Maritime Authority	426,125.04	426,125.04	_	651,975.59	651,975.59	_	689,433.95	689,433.95	_	694,425.71	694,425.71	
Ghana Maritime Authority	426,125.04	426,125.04	_	651,975.59	651,975.59	_	689,433.95	689,433.95	_	694,425.71	694,425.71	-
	.25,125.01	.23,123.01		001,5.0.05	001,5.0.05		005, 105.55	005, .55.55		05.,.20.71	05.,.20.71	

Appendix 8A: Non-Tax			y Genera			-) 2025-2			stimates			
Sector/Ministry/	2	2025 Projections		2	2026 Projections		2	2027 Projections		2	028 Projections	
Department/Agency	Collection	Retention	Lodgement	Collection	Retention	Lodgement	Collection	Retention	Lodgement	Collection	Retention	Lodgement
SOCIAL SECTOR	8,014,992.76	7,865,439.42	144,475.59	10,879,266.26	10,698,753.93	180,512.33	12,563,022.79	12,353,666.18	209,356.61	13,642,733.06	13,397,459.60	245,273.46
Ministry of Education	2,984,802.37	2,984,802.37	-	3,573,009.03	3,573,009.03	-	4,109,853.04	4,109,853.04	-	4,313,352.27	4,313,352.27	-
GES and Others:	147,422.37	147,422.37	-	225,000.40	225,000.40	-	248,646.05	248,646.05	-	275,688.83	275,688.83	-
Centre for Nat. Dist. Learning and Open Sch	2,636.16	2,636.16	-	2,720.00	2,720.00	-	2,940.00	2,940.00	-	3,160.00	3,160.00	-
Commission for Technical and Vocational Education and Training	26,821.11	26,821.11	-	64,370.67	64,370.67	-	77,244.80	77,244.80	-	92,693.76	92,693.76	-
Encyclopedia Africana	55.21	55.21	-	56.24	56.24	-	58.10	58.10	-	86.84	86.84	-
Ghana Academy of Arts and Science	1,318.03	1,318.03	-	1,390.43	1,390.43	-	1,480.71	1,480.71	-	1,482.90	1,482.90	-
Ghana Book Development Council	1,121.05	1,121.05	-	1,219.70	1,219.70	-	1,372.16	1,372.16	-	1,300.42	1,300.42	-
Ghana Education Service	16,742.92	16,742.92	-	37,710.49	37,710.49	-	42,702.12	42,702.12	-	47,693.75	47,693.75	-
Ghana Library Authority	862.33	862.33	-	905.45	905.45	-	950.72	950.72	-	998.26	998.26	-
Ghana Science Association	650.00	650.00	-	733.14	733.14	-	828.41	828.41	-	909.28	909.28	-
National Schools Inspectorate Authority	16,083.50	16,083.50	-	17,691.85	17,691.85	-	19,460.00	19,460.00	-	21,407.14	21,407.14	-
West African Examination Council (National)	7,664.50	7,664.50	-	8,522.51	8,522.51	-	9,508.81	9,508.81	-	10,644.23	10,644.23	-
National Teaching Council	73,467.56	73,467.56	-	89,679.92	89,679.92	-	92,100.23	92,100.23	-	95,312.26	95,312.26	-
Ghana TVET Service:	32,229.33	32,229.33	-	32,811.64	32,811.64	-	33,644.68	33,644.68	-	34,308.28	34,308.28	-
Ghana TVET Service - Headquarters	5,158.14	5,158.14	-	5,196.54	5,196.54	-	5,483.59	5,483.59	-	5,534.77	5,534.77	-
Ghana TVET Service -Training Institutes	27,071.19	27,071.19	-	27,615.10	27,615.10	-	28,161.09	28,161.09	-	28,773.52	28,773.52	-
Universities:	2,170,461.95	2,170,461.95	-	2,507,153.22	2,507,153.22	-	2,852,757.60	2,852,757.60	-	3,001,752.02	3,001,752.02	-
Akenten Appiah-Menka University of Skills Training and Entrepreneurial Development	48,776.22	48,776.22	-	96,233.43	96,233.43	-	97,760.65	97,760.65	-	99,624.80	99,624.80	-
C. K. Tedam University of Tech. and Applied Sciences	10,005.93	10,005.93	-	20,721.33	20,721.33	-	23,134.72	23,134.72	-	26,908.86	26,908.86	-
Ghana Communication Technology University	41,236.80	41,236.80	-	77,269.04	77,269.04	-	84,995.95	84,995.95	-	97,745.34	97,745.34	-
Kwame Nkrumah Univ. of Sci. and Tech.	633,731.36	633,731.36	-	636,562.55	636,562.55	-	703,255.97	703,255.97	-	720,659.06	720,659.06	-
S. D. Dombo University of Business and Intergrated Development Studies	24,167.85	24,167.85	-	41,615.10	41,615.10	-	46,678.43	46,678.43	-	52,463.99	52,463.99	-
University for Development Studies	116,346.77	116,346.77	-	146,565.19	146,565.19	-	147,028.13	147,028.13	-	149,635.62	149,635.62	-
University of Cape Coast	267,715.67	267,715.67	-	327,094.56	327,094.56	-	397,206.86	397,206.86	-	405,041.28	405,041.28	-
University of Education, Winneba	171,482.46	171,482.46	-	226,991.97	226,991.97	-	300,648.73	300,648.73	-	339,590.38	339,590.38	-
University of Energy and Natural Resources	·	25,738.55	-	49,949.62	49,949.62	-	55,306.89	55,306.89	-	65,923.10	65,923.10	-
University of Environment and Sustainable D		4,707.46	-	8,630.25	8,630.25	-	9,650.74	9,650.74	-	10,857.83	10,857.83	-
University of Ghana	595,496.12	595,496.12	-	393,636.29	393,636.29	-	474,413.30	474,413.30	-	483,322.49	483,322.49	-
University of Health and Allied Sciences	32,709.21	32,709.21	-	63,971.42	63,971.42	-	76,919.66	76,919.66	-	91,956.95	91,956.95	-
University of Mines and Technology	38,650.44	38,650.44	-	74,279.75	74,279.75	-	80,178.97	80,178.97	-	86,523.79	86,523.79	-
University of Professional Studies	136,196.78	136,196.78	-	289,581.96	289,581.96	-	293,420.23	293,420.23	-	300,016.40	300,016.40	-
University of Media, Arts and Communications (UniMAC)	23,500.33	23,500.33	-	54,050.76	54,050.76	-	62,158.37	62,158.37	-	71,482.13	71,482.13	-
Ghana Institute of Journalism	-		-	-		-	-		-	-		-
Ghana Institute of Languages	-		-	-	-	-	-	-	-	-	-	-
National Film and Television Institute (NAFTI)	-		-	-	-	-	-	-	-	-	-	-

Appendix 8A: Non-Tax	Revenue /	Internal	y Genera	itea runas	(MIK/IG	r) 2025-4	zuzo medi	um-rerm	Estimate	s (GHÇ UU	<u> </u>	
Sector/Ministry/	2	025 Projections		2	026 Projections		2	027 Projections		2	2028 Projections	
Department/Agency	Collection	Retention	Lodgement	Collection	Retention	Lodgement	Collection	Retention	Lodgement	Collection	Retention	Lodgement
SOCIAL SECTOR	8,014,992.76	7,865,439.42	144,475.59	10,879,266.26	10,698,753.93	180,512.33	12,563,022.79	12,353,666.18	209,356.61	13,642,733.06	13,397,459.60	245,273.46
Ministry of Education	2,984,802.37	2,984,802.37	-	3,573,009.03	3,573,009.03	-	4,109,853.04	4,109,853.04	-	4,313,352.27	4,313,352.27	-
Technical Universities	408,915.75	408,915.75	-	562,134.28	562,134.28	-	598,577.60	598,577.60	-	639,594.01	639,594.01	-
Accra Technical University	105,789.58	105,789.58	-	123,347.66	123,347.66	-	125,968.01	125,968.01	-	128,702.46	128,702.46	-
Bolgatanga Technical University	9,907.00	9,907.00	-	11,417.90	11,417.90	-	14,519.13	14,519.13	-	18,511.98	18,511.98	-
Cape Coast Technical University	28,754.81	28,754.81	-	42,892.30	42,892.30	-	43,758.35	43,758.35	-	45,298.39	45,298.39	-
Ho Technical University	31,234.29	31,234.29	-	43,934.04	43,934.04	-	46,387.73	46,387.73	-	48,939.80	48,939.80	-
Koforidua Technical University	36,471.58	36,471.58	-	51,371.33	51,371.33	-	53,590.82	53,590.82	-	56,753.79	56,753.79	-
Kumasi Technical University	45,581.14	45,581.14	-	65,200.82	65,200.82	-	71,720.90	71,720.90	-	78,892.96	78,892.96	-
Sunyani Technical University	40,621.52	40,621.52	-	59,003.93	59,003.93	-	64,904.32	64,904.32	-	71,394.76	71,394.76	-
Takoradi Technical University	66,815.44	66,815.44	-	89,306.71	89,306.71	-	91,037.77	91,037.77	-	94,232.59	94,232.59	-
Tamale Technical University	37,121.18	37,121.18	-	68,758.23	68,758.23	-	78,754.02	78,754.02	-	87,740.24	87,740.24	-
Dr. Hilla Limann Technical University	6,619.20	6,619.20	-	6,901.35	6,901.35	-	7,936.55	7,936.55	-	9,127.03	9,127.03	-
Colleges of Education	184,758.36	184,758.36	-	203,234.20	203,234.20	-	326,155.26	326,155.26	-	303,052.02	303,052.02	-
Ghana Tertiary Education Commission	41,014.60	41,014.60	-	42,675.30	42,675.30	-	50,071.85	50,071.85	-	58,957.10	58,957.10	-
Ministry of Labour, Jobs, and Employment	14,223.87	8,536.56	5,687.31	15,394.89	8,777.44	6,617.45	17,368.20	9,596.13	7,772.07	19,852.32	10,650.39	9,201.93
Department of Co-operatives	1,038.45	430.53	607.93	1,076.65	355.29	721.35	1,278.58	421.93	856.65	1,519.57	501.46	1,018.11
Department of Factories Inspectorate	4,606.16	1,591.16	3,015.00	5,625.00	1,856.25	3,768.75	7,031.25	2,320.31	4,710.94	8,789.06	2,900.39	5,888.67
Labour Department	3,361.16	1,296.78	2,064.38	3,175.14	1,047.80	2,127.35	3,290.27	1,085.79	2,204.48	3,425.59	1,130.44	2,295.14
Management Development and Productivity Institute	5,218.10	5,218.10	-	5,518.10	5,518.10	-	5,768.10	5,768.10	-	6,118.10	6,118.10	-
National Pension Regulatory Authority	264,622.21	239,779.57	24,842.65	320,647.28	288,582.55	32,064.73	382,889.31	344,600.38	38,288.93	457,591.68	411,832.51	45,759.17
National Pension Regulatory Authority	264,622.21	239,779.57	24,842.65	320,647.28	288,582.55	32,064.73	382,889.31	344,600.38	38,288.93	457,591.68	411,832.51	45,759.17
Ministry of Youth Development and Empowerment	25,823.43	18,075.40	7,748.03	27,829.68	19,479.53	8,350.15	30,837.49	21,584.68	9,252.81	33,840.43	23,686.62	10,153.81
National Youth Authority	25.00	16.50	8.50	31.25	20.63	10.63	39.06	25.78	13.28	42.00	27.72	14.28
National Service Authority	25,798.43	18,058.90	7,739.53	27,798.43	19,458.90	8,339.53	30,798.43	21,558.90	9,239.53	33,798.43	23,658.90	10,139.53
Ministry of Sports and Recreation	6,257.41	4,129.89	2,127.52	7,189.96	4,745.37	2,444.59	8,077.15	5,330.92	2,746.23	9,288.72	6,130.56	3,158.17
National Sports Authority	6,257.41	4,129.89	2,127.52	7,189.96	4,745.37	2,444.59	8,077.15	5,330.92	2,746.23	9,288.72	6,130.56	3,158.17

Appendix 8A: Non-Tax			ly deliera						LStilliate			
Sector/Ministry/	2	025 Projections		4	026 Projections		-	2027 Projections		4	2028 Projections	
Department/Agency	Collection	Retention	Lodgement	Collection	Retention	Lodgement	Collection	Retention	Lodgement	Collection	Retention	Lodgement
SOCIAL SECTOR	8,014,992.76	7,865,439.42	144,475.59	10,879,266.26	10,698,753.93	180,512.33	12,563,022.79	12,353,666.18	209,356.61	13,642,733.06	13,397,459.60	245,273.46
Ministry of Health	4,559,284.02	4,452,307.14	101,899.13	6,681,987.02	6,553,449.65	128,537.37	7,757,118.67	7,608,622.92	148,495.75	8,542,380.90	8,369,132.54	173,248.36
Ministry of Health (HQ)	20,180.76	20,180.76	-	22,498.84	22,498.84	-	24,558.70	24,558.70	-	27,700.16	27,700.16	-
Ghana Health Service(Health Facilities)	1,246,226.20	1,246,226.20	-	1,776,750.30	1,776,750.30	-	1,989,960.34	1,989,960.34	-	2,448,305.65	2,448,305.65	-
Teaching Hospitals:	938,300.74	938,300.74	-	1,394,821.37	1,394,821.37	-	1,643,661.67	1,643,661.67	-	1,906,167.76	1,906,167.76	-
Cape Coast Teaching Hospital	63,675.83	63,675.83	-	89,256.21	89,256.21	-	98,181.83	98,181.83	-	109,963.65	109,963.65	-
Ho Teaching Hospital	51,887.52	51,887.52	-	87,929.57	87,929.57	-	90,642.47	90,642.47	-	91,063.33	91,063.33	-
Komfo Anokye Teaching Hospital	186,698.05	186,698.05	-	259,302.84	259,302.84	-	287,826.16	287,826.16	-	316,608.77	316,608.77	-
Korle-Bu Teaching Hospital	272,578.79	272,578.79	-	409,303.47	409,303.47	-	497,912.81	497,912.81	-	613,777.62	613,777.62	-
Korle-Bu Teaching Hospital (Main)	184,890.03	184,890.03	-	319,323.03	319,323.03	-	396,234.92	396,234.92	-	499,898.38	499,898.38	-
Ghana Radiotherapy	25,300.00	25,300.00	-	27,830.00	27,830.00	-	31,447.90	31,447.90	-	35,221.65	35,221.65	-
National Cardiothoracic Centre	51,013.66	51,013.66	-	49,637.84	49,637.84	-	56,090.76	56,090.76	-	62,821.65	62,821.65	-
Plastic and Burn Units	9,963.49	9,963.49	-	10,959.84	10,959.84	-	12,384.62	12,384.62	-	13,870.77	13,870.77	-
Ghana Institute of Clinical Genetics	1,411.60	1,411.60	-	1,552.76	1,552.76	-	1,754.62	1,754.62	-	1,965.17	1,965.17	-
National Blood Service	17,529.55	17,529.55	-	18,143.59	18,143.59	-	21,421.58	21,421.58	-	23,781.72	23,781.72	-
Tamale Teaching Hospital	60,933.42	60,933.42	-	75,342.46	75,342.46	-	78,045.20	78,045.20	-	81,454.24	81,454.24	-
Sunyani Teaching Hospital	49,963.23	49,963.23	-	75,571.02	75,571.02		102,265.80	102,265.80		150,742.38	150,742.38	
University of Ghana Medical Centre	235,034.36	235,034.36	-	379,972.21	379,972.21	-	467,365.82	467,365.82	-	518,776.06	518,776.06	-
Regulatory Agencies:	554,750.57	452,851.44	101,899.13	693,187.66	564,650.29	128,537.37	800,296.16	651,800.40	148,495.75	930,784.29	757,535.93	173,248.36
Food and Drugs Authority	374,629.15	299,703.32	74,925.83	484,072.13	387,257.70	96,814.43	547,001.50	437,601.20	109,400.30	601,701.65	481,361.32	120,340.33
Ghana College of Pharmacists	3,643.84	3,643.84	-	4,008.23	4,008.23	-	4,409.05	4,409.05	-	4,849.98	4,849.98	-
Ghana Psychology Council	1,600.43	1,600.43	-	2,017.63	2,017.63	-	2,706.85	2,706.85	-	2,906.85	2,906.85	-
Health Facilities Regulatory Agency	12,249.50	9,799.60	2,449.90	14,699.00	11,759.20	2,939.80	17,638.50	14,110.80	3,527.70	21,165.50	16,932.40	4,233.10
Medical and Dental Council	30,682.71	24,546.17	6,136.54	35,285.12	28,228.10	7,057.02	38,813.63	31,050.91	7,762.73	42,695.00	34,156.00	8,539.00
Nursing and Midwifry Council for Ghana (NMwCG)	79,419.63	71,477.66	7,941.96	88,949.98	80,054.98	8,895.00	101,402.98	91,262.68	10,140.30	113,571.34	102,214.20	11,357.13
Pharmacy Council	28,806.22	23,044.98	5,761.24	37,599.98	30,079.98	7,520.00	59,161.25	47,329.00	11,832.25	111,575.36	89,260.28	22,315.07
Allied Health Professional Council	20,662.73	16,590.35	4,072.38	22,654.03	18,123.23	4,530.81	24,870.67	19,896.54	4,974.13	26,739.78	21,391.82	5,347.96
Traditional Medicine Practice Council	3,056.35	2,445.08	611.27	3,901.56	3,121.25	780.31	4,291.71	3,433.37	858.34	5,578.84	4,463.07	1,115.77

Sector/Ministry/		025 Projections			026 Projections			027 Projections			028 Projections	
Department/Agency	Collection	Retention	Lodgement	Collection	Retention	Lodgement	Collection	Retention	Lodgement	Collection	Retention	Lodgement
SOCIAL SECTOR	8,014,992.76	7,865,439.42	144,475.59	10,879,266.26	10,698,753.93	180,512.33	12,563,022.79	12,353,666.18	209,356.61	13,642,733.06	13,397,459.60	245,273.46
Ministry of Health	4,559,284.02	4,452,307.14	101,899.13	6,681,987.02	6,553,449.65	128,537.37	7,757,118.67	7,608,622.92	148,495.75	8,542,380.90	8,369,132.54	173,248.36
Subvented Agencies:	121,857.49	121,857.49	-	134,796.53	134,796.53	-	146,599.22	146,599.22	-	160,455.74	160,455.74	-
Centre for Scientific Res. into Plant Medicine	74,535.04	74,535.04	-	80,149.41	80,149.41	-	85,746.17	85,746.17	-	91,342.18	91,342.18	-
Ghana College of Nurses and Midwives	15,366.18	15,366.18	-	17,722.81	17,722.81	-	20,682.80	20,682.80	-	25,615.92	25,615.92	-
Ghana College of Physicians and Surgeons	30,462.77	30,462.77	-	35,144.92	35,144.92	-	38,213.43	38,213.43	-	41,281.93	41,281.93	-
Mortuaries And Funeral Facilities Agency	1,078.00	1,078.00	-	1,304.38	1,304.38	-	1,434.82	1,434.82	-	1,635.70	1,635.70	-
St John Ambulance	415.50	415.50	-	475.00	475.00	-	522.00	522.00	-	580.00	580.00	-
Psychiatric Hospitals:	27,799.02	27,799.02	-	37,058.82	37,058.82	-	45,157.24	45,157.24	-	48,672.74	48,672.74	-
Accra Psychiatric Hospital	6,638.39	6,638.39	-	10,685.70	10,685.70	-	15,163.00	15,163.00	-	16,668.67	16,668.67	-
Ankaful Hospital	6,222.24	6,222.24	-	8,162.45	8,162.45	-	9,094.25	9,094.25	-	10,254.21	10,254.21	-
Pantang Hospital	14,938.39	14,938.39	-	18,210.67	18,210.67	-	20,899.99	20,899.99	-	21,749.86	21,749.86	-
Other Health Institutions:	1,650,169.24	1,645,091.48	-	2,622,873.50	2,622,873.50	-	3,106,885.35	3,106,885.35	-	3,020,294.56	3,020,294.56	-
Ahmadiyya Muslim Health Service Ghana	29,521.82	24,444.07	-	35,154.30	35,154.30	-	40,882.70	40,882.70	-	42,283.56	42,283.56	-
Christian Health Assoc. of Ghana (CHAG)	907,543.26	907,543.26	-	1,785,699.17	1,785,699.17	-	1,433,225.39	1,433,225.39	-	1,667,737.94	1,667,737.94	-
Health Training Institutions	713,104.15	713,104.15	-	802,020.03	802,020.03	-	1,632,777.27	1,632,777.27	-	1,310,273.06	1,310,273.06	-
National Health Insurance Authority	156,622.80	156,622.80	-	249,306.05	249,306.05	-	252,521.36	252,521.36	-	260,647.42	260,647.42	-
National Health Insurance Authority	156,622.80	156,622.80	-	249,306.05	249,306.05	-	252,521.36	252,521.36	-	260,647.42	260,647.42	-
Min. of Gender, Children & Social Protection	3,356.65	1,185.70	2,170.96	3,902.35	1,404.30	2,498.05	4,357.57	1,556.75	2,800.81	5,779.33	2,027.29	3,752.04
Central Adoption Authority	600.00	276.00	324.00	896.34	412.32	484.02	913.50	420.21	493.29	923.94	425.01	498.93
Department of Social Welfare	2,506.65	827.19	1,679.46	2,746.00	906.18	1,839.82	3,163.72	1,044.03	2,119.69	4,559.04	1,504.48	3,054.56
Efua Sutherland Children's Park	250.00	82.50	167.50	260.00	85.80	174.20	280.35	92.52	187.83	296.35	97.80	198.55

Appendix 8A: Non-Tax		•	iy Genera			F) 2025-			Estimate			
Sector/Ministry/	2	025 Projections		2	026 Projections		2	027 Projections		2	028 Projections	
Department/Agency	Collection	Retention	Lodgement									
PUBLIC SAFETY SECTOR	1,353,343.53	635,244.99	718,098.54	1,496,620.56	743,990.11	752,630.45	1,620,364.95	802,427.21	817,937.74	1,699,765.40	848,573.30	851,192.10
Min. of Justice and Attorney General's Dept.	236,073.34	169,748.29	66,325.06	324,643.93	258,886.07	65,757.85	346,504.24	273,882.67	72,621.57	368,595.70	291,340.93	77,254.77
Council for Law Reporting	652.85	430.88	221.97	655.62	432.71	222.91	657.11	433.69	223.42	658.40	434.54	223.86
General Legal Council (Ghana School of Law)	63,726.18	50,037.14	13,689.05	69,693.25	59,239.26	10,453.99	79,759.68	67,795.73	11,963.95	91,800.41	78,030.35	13,770.06
Independent Examination Committee	7,401.50	7,401.50		8,049.17	8,049.17		8,249.17	8,249.17	-	8,452.17	8,452.17	
Office of the Copyright Administrator	303.07	200.03	103.04	364.57	240.62	123.95	421.17	277.97	143.20	458.38	302.53	155.85
Registrar General's Department	62,275.00	9,964.00	52,311.00	65,425.00	10,468.00	54,957.00	71,775.00	11,484.00	60,291.00	75,125.00	12,020.00	63,105.00
Office of the Registrar of Companies	101,714.74	101,714.74	-	180,456.32	180,456.32	-	185,642.11	185,642.11	-	192,101.34	192,101.34	-
Legal Aid Commission	158.70	158.70	-	124.55	124.55	-	132.85	132.85	-	144.03	144.03	-
Legal Aid Commission	158.70	158.70	-	124.55	124.55	-	132.85	132.85	-	144.03	144.03	-
Ministry of Defence	40,550.56	40,550.56	-	51,461.83	51,461.83	-	54,181.97	54,181.97	-	59,074.99	59,074.99	-
37 Military Hospital	32,850.10	32,850.10	-	43,376.35	43,376.35	-	46,265.21	46,265.21	-	50,160.74	50,160.74	-
Army	1,020.00	1,020.00	-	1,071.00	1,071.00	-	1,124.55	1,124.55	-	1,180.78	1,180.78	-
Air Force	3,600.00	3,600.00	-	3,780.00	3,780.00	-	3,396.00	3,396.00	-	4,167.45	4,167.45	-
Navy	3,080.46	3,080.46	-	3,234.48	3,234.48	-	3,396.21	3,396.21	-	3,566.02	3,566.02	-
Judicial Service	190,801.53	57,240.46	133,561.07	191,677.53	57,503.26	134,174.27	192,588.73	57,776.62	134,812.11	193,515.13	58,054.54	135,460.59
Judicial Service	190,801.53	57,240.46	133,561.07	191,677.53	57,503.26	134,174.27	192,588.73	57,776.62	134,812.11	193,515.13	58,054.54	135,460.59
Ministry of Interior	885,759.40	367,546.98	518,212.42	928,712.73	376,014.39	552,698.33	1,026,957.17	416,453.11	610,504.07	1,078,435.55	439,958.81	638,476.74
Criminal Investigations Department	11,087.90	3,659.01	7,428.89	11,735.43	3,872.69	7,862.74	12,517.01	4,130.61	8,386.40	13,570.94	4,478.41	9,092.53
Gaming Commission	136,384.17	61,335.49	75,048.67	131,335.17	52,534.07	78,801.10	137,901.95	55,160.78	82,741.17	144,797.03	57,918.81	86,878.22
Ghana Immigration Service	676,327.27	271,856.18	404,471.09	721,128.77	288,451.51	432,677.26	805,826.20	322,330.48	483,495.72	838,805.19	335,522.08	503,283.11
Ghana National Fire Service	5,469.09	2,091.71	3,377.38	5,335.26	1,760.63	3,574.62	5,690.58	1,877.89	3,812.69	6,169.73	2,036.01	4,133.72
Ghana Prisons Service	628.08	376.85	251.23	788.41	473.05	315.36	979.11	587.47	391.64	1,221.46	732.88	488.58
Interior Headquarters	40,163.49	14,069.34	26,094.15	41,220.97	13,602.92	27,618.05	43,966.28	14,508.87	29,457.41	47,668.25	15,730.52	31,937.73
Narcotics Control Commission	2,300.00	759.00	1,541.00	2,760.00	910.80	1,849.20	3,312.00	1,092.96	2,219.04	3,974.40	1,311.55	2,662.85
Ghana Police Service (HQ)/MTTD	410.64	410.64		472.24	472.24		543.07	543.07		624.53	624.53	
Police Hospital	12,988.76	12,988.76		13,936.48	13,936.48	-	16,220.97	16,220.97	-	21,604.02	21,604.02	-
MULTISECTORIAL	1,038,173.22	-	1,038,173.22	1,001,768.11	-	1,001,768.11	1,031,440.83	-	1,031,440.83	1,047,117.98	-	1,047,117.98
Accra City Revenue/Refund etc	32.86		32.86	40.42		40.42	57.00		57.00	75.47		75.47
Auction Sales	31,821.04		31,821.04	39,139.88		39,139.88	43,187.23		43,187.23	47,184.22		47,184.22
Dividend Payment	932,071.41		932,071.41	878,485.69		878,485.69	894,182.83		894,182.83	895,019.40		895,019.40
Interest on Loans/CAGD Loans Repayment	8,900.88		8,900.88	10,948.08		10,948.08	15,436.79		15,436.79	20,439.85		20,439.85
Proceeds from International Incoming Telephone Traffic (IITT) - CF's Share	39,780.26		39,780.26	42,929.72		42,929.72	44,530.91		44,530.91	48,963.38		48,963.38
NLA net income	10,276.00		10,276.00	12,639.48		12,639.48	13,821.67		13,821.67	14,301.27		14,301.27
Value Books Sales	5.77		5.77	7.10		7.10	10.00		10.00	13.25		13.25
Yield from capping policy	-			-			-			-		
Revised Retention	-			-			-			-		
Rent Deductions	15,284.99		15,284.99	17,577.74		17,577.74	20,214.40		20,214.40	21,121.15		21,121.15
Other Revenue Measures	-			-			-			-		
GRAND TOTAL	16 282 598 43	13,572,771.50	2 661 800 02	20 946 818 72	18 180 717 61	2 766 101 11	23 364 598 19	20 404 830 50	2 959 767 69	25 109 754 63	21 937 366 76	3 172 387 87

MDAS	Employee	Goods and		
Sector/Ministry/Department/Agency	Compensation	Services	CAPEX	Grand Total
ADMINISTRATION SECTOR	45,034,569	1,217,527,609	151,720,436	1,414,282,613
Office of Government Machinery	-	285,526,338	10,499,909	296,026,247
Ghana Investment Promotion Centre	-	46,670,289	2,456,331	49,126,620
Ghana Card Project	-	205,334,280	-	205,334,280
Office of the Chief of Staff	-	118,800	-	118,800
State Interest and Governance Authority	-	351,000	-	351,000
Government Communications	-	33,051,969	8,043,578	41,095,547
Ghana Broadcasting Corporation	-	32,174,312	8,043,578	40,217,890
Ghana News Agency	-	750,927	-	750,927
Information Service Department	-	126,730	-	126,730
Office of the Head of Civil Service	-	8,279,129	528,361	8,807,490
Civil Service Training Centre	-	2,972,920	-	2,972,920
Government Secretarial School	-	1,248,680	312,170	1,560,850
Institute of Technical Supervision	-	241,240	-	241,240
Public Records & Archives Admin. Dept.	-	3,603,439	216,191	3,819,630
Management Services Department	-	212,850	-	212,850
<b>Public Services Commission</b>	-	62,810	-	62,810
Public Services Commission	-	62,810	-	62,810
<b>Electoral Commission</b>	-	267,820	-	267,820
Electoral Commission	-	267,820	-	267,820
Ministry of Foreign Affairs	421,692	215,148,275	85,774,844	301,344,812
Foreign Affairs and Regional Integration (Finance	122,002	220/2 10/27 0		502/511/022
Bureau)	-	814,053	450,397	1,264,450
Accra International Conference Center	421,692	8,974,470	-	9,396,162
Passport Office	-	154,216,393	85,324,447	239,540,840
Missions	-	51,143,360	-	51,143,360
Ministry of Finance	-	208,615,701	45,929,097	254,544,798
Controller and Accountant General's Department				
(CAGD)	-	29,764,329	12,756,141	42,520,470
General Administration and Finance	-	172,164,854	30,871,884	203,036,738
Ghana Statistical Service	-	95,820	-	95,820
Institute of Accountancy Training	-	258,660	-	258,660
Internal Audit Agency		3,403,400	-	3,403,400
Public Procurement Authority	-	2,928,638	2,301,072	5,229,710
Ghana Revenue Authority	-	457,213,197	-	457,213,197
Ghana Revenue Authority	-	457,213,197	-	457,213,197
Independent Tax Appeals Board	-	202,500	-	202,500
Independent Tax Appeals Board	-	202,500	-	202,500
Securities and Exchange Commission	40,612,877	24,381,139	8,888,224	73,882,240
Securities and Exchange Commission	40,612,877	24,381,139	8,888,224	73,882,240
Ministry of Local Government, Chieftaincy,				
and Religious Affairs	4,000,000	17,830,700	100,000	21,930,700
Births and Deaths Registry	-	6,909,170	-	6,909,170
Dept. of Parks and Gardens	-	463,520	-	463,520
Institute of Local Government Studies	4,000,000	5,500,000	100,000	9,600,000
Land Use and Spatial Planning	-	4,958,010	-	4,958,010

Sector/Ministry/Department/Agency	Employee	Goods and	CAREY	Cuand Tatal
ECONOMIC SECTOR	Compensation 765,999,135	Services 1,064,596,710	CAPEX 502,503,366	Grand Total 2,333,099,211
Ministry of Food and Agriculture		22,687,983	6,969,415	29,657,398
Animal Production Department	_	526,157	-	526,157
Grains and Legumes Development Board	_	457,952	114,488	572,440
Human Resource Dev. & Management Directorate:	_	8,532,988	2,147,032	10,680,020
HRDMD (HQ)	-	267,750	-	267,750
Adidome Farm Institute		1,264,000	316,000	1,580,000
Animal Health and Production		2,300,216	726,384	3,026,600
Asuansi Farm Institute		68,040	7,560	75,600
Damongo Agric College		88,800	-	88,800
Ejura Agric College		1,460,420	_	1,460,420
Kwadaso Agric College		2,350,902	1,097,088	3,447,990
Ohawu Agric College		532,800	2/05//000	532,800
Wenchi Farm Institute		200,060	-	200,060
Plant Protection and Regulatory Service Directorate	-	1,416,242	606,961	2,023,202
Veterinary Services Department	_	5,245,911	1,311,478	6,557,389
Tree Crops Development Authority	_	6,508,733	2,789,457	9,298,190
		3,233,133		3/200/200
Min. of Fisheries & Aquaculture  Devevelopment	_	61,065,151	63,056,802	124,121,953
Fisheries Commission	-	53,845,448	35,896,965	89,742,413
National Premix Fuel Secretariat	-	7,219,703	27,159,837	34,379,540
Minister of Lands and National Desaures				
Ministry of Lands and Natural Resources	266.414.326	468.309.702	151.693.999	886.418.027
Ministry of Lands and Natural Resources Forestry Commission:	266,414,326	<b>468,309,702</b> 215,146,643	<b>151,693,999</b> 30,456,587	<b>886,418,027</b> 245,603,230
Forestry Commission:	266,414,326 - -	215,146,643	30,456,587	245,603,230
Forestry Commission: Corporate Head Office	266,414,326	215,146,643 47,879,816	30,456,587 11,969,954	245,603,230 59,849,770
Forestry Commission:  Corporate Head Office Forestry Services Division	-	215,146,643 47,879,816 101,562,594	30,456,587 11,969,954 7,644,496	245,603,230 59,849,770 109,207,090
Forestry Commission:  Corporate Head Office Forestry Services Division Timber Industry Development Division	-	215,146,643 47,879,816 101,562,594 54,187,500	30,456,587 11,969,954 7,644,496 9,562,500	245,603,230 59,849,770 109,207,090 63,750,000
Forestry Commission:  Corporate Head Office Forestry Services Division Timber Industry Development Division Wild Life Division	- - -	215,146,643 47,879,816 101,562,594 54,187,500 11,516,733	30,456,587 11,969,954 7,644,496 9,562,500 1,279,637	245,603,230 59,849,770 109,207,090 63,750,000 12,796,370
Forestry Commission:  Corporate Head Office  Forestry Services Division  Timber Industry Development Division  Wild Life Division  Ghana Geological Survey Authority	- - - -	215,146,643 47,879,816 101,562,594 54,187,500 11,516,733 1,921,091	30,456,587 11,969,954 7,644,496 9,562,500	245,603,230 59,849,770 109,207,090 63,750,000 12,796,370 5,488,830
Forestry Commission:  Corporate Head Office  Forestry Services Division  Timber Industry Development Division  Wild Life Division  Ghana Geological Survey Authority  Ghana Integrated Alliumium Dev. Cooperation	- - - - -	215,146,643 47,879,816 101,562,594 54,187,500 11,516,733 1,921,091 6,389,720	30,456,587 11,969,954 7,644,496 9,562,500 1,279,637 3,567,739	245,603,230 59,849,770 109,207,090 63,750,000 12,796,370 5,488,830 6,389,720
Forestry Commission:  Corporate Head Office  Forestry Services Division  Timber Industry Development Division  Wild Life Division  Ghana Geological Survey Authority  Ghana Integrated Alliumium Dev. Cooperation  Ghana School of Survey and Mapping	- - - - - -	215,146,643 47,879,816 101,562,594 54,187,500 11,516,733 1,921,091 6,389,720 1,217,988	30,456,587 11,969,954 7,644,496 9,562,500 1,279,637 3,567,739 - 811,992	245,603,230 59,849,770 109,207,090 63,750,000 12,796,370 5,488,830 6,389,720 2,029,980
Forestry Commission:  Corporate Head Office  Forestry Services Division  Timber Industry Development Division  Wild Life Division  Ghana Geological Survey Authority  Ghana Integrated Alliumium Dev. Cooperation	- - - - - - - -	215,146,643 47,879,816 101,562,594 54,187,500 11,516,733 1,921,091 6,389,720 1,217,988 68,260,738	30,456,587 11,969,954 7,644,496 9,562,500 1,279,637 3,567,739 - 811,992 36,755,782	245,603,230 59,849,770 109,207,090 63,750,000 12,796,370 5,488,830 6,389,720 2,029,980 105,016,520
Forestry Commission:  Corporate Head Office  Forestry Services Division  Timber Industry Development Division  Wild Life Division  Ghana Geological Survey Authority  Ghana Integrated Alliumium Dev. Cooperation  Ghana School of Survey and Mapping  Lands Commission  Minerals Commission	- - - - - -	215,146,643 47,879,816 101,562,594 54,187,500 11,516,733 1,921,091 6,389,720 1,217,988 68,260,738 154,808,325	30,456,587 11,969,954 7,644,496 9,562,500 1,279,637 3,567,739 - 811,992 36,755,782 72,003,872	245,603,230 59,849,770 109,207,090 63,750,000 12,796,370 5,488,830 6,389,720 2,029,980 105,016,520 493,226,523
Forestry Commission:  Corporate Head Office  Forestry Services Division  Timber Industry Development Division  Wild Life Division  Ghana Geological Survey Authority  Ghana Integrated Alliumium Dev. Cooperation  Ghana School of Survey and Mapping  Lands Commission  Minerals Commission  Office of the Administrator of Stool Lands	- - - - - - - -	215,146,643 47,879,816 101,562,594 54,187,500 11,516,733 1,921,091 6,389,720 1,217,988 68,260,738	30,456,587 11,969,954 7,644,496 9,562,500 1,279,637 3,567,739 - 811,992 36,755,782	245,603,230 59,849,770 109,207,090 63,750,000 12,796,370 5,488,830 6,389,720 2,029,980 105,016,520
Forestry Commission:  Corporate Head Office  Forestry Services Division  Timber Industry Development Division  Wild Life Division  Ghana Geological Survey Authority  Ghana Integrated Alliumium Dev. Cooperation  Ghana School of Survey and Mapping  Lands Commission  Minerals Commission	- - - - - - - -	215,146,643 47,879,816 101,562,594 54,187,500 11,516,733 1,921,091 6,389,720 1,217,988 68,260,738 154,808,325	30,456,587 11,969,954 7,644,496 9,562,500 1,279,637 3,567,739 - 811,992 36,755,782 72,003,872	245,603,230 59,849,770 109,207,090 63,750,000 12,796,370 5,488,830 6,389,720 2,029,980 105,016,520 493,226,523
Forestry Commission:  Corporate Head Office  Forestry Services Division  Timber Industry Development Division  Wild Life Division  Ghana Geological Survey Authority  Ghana Integrated Alliumium Dev. Cooperation  Ghana School of Survey and Mapping  Lands Commission  Minerals Commission  Office of the Administrator of Stool Lands  Ghana Integrated Iron and Steel Development	- - - - - - - -	215,146,643 47,879,816 101,562,594 54,187,500 11,516,733 1,921,091 6,389,720 1,217,988 68,260,738 154,808,325 18,895,397	30,456,587 11,969,954 7,644,496 9,562,500 1,279,637 3,567,739 - 811,992 36,755,782 72,003,872	245,603,230 59,849,770 109,207,090 63,750,000 12,796,370 5,488,830 6,389,720 2,029,980 105,016,520 493,226,523 26,993,424
Forestry Commission:  Corporate Head Office  Forestry Services Division  Timber Industry Development Division  Wild Life Division  Ghana Geological Survey Authority  Ghana Integrated Alliumium Dev. Cooperation  Ghana School of Survey and Mapping  Lands Commission  Minerals Commission  Office of the Administrator of Stool Lands  Ghana Integrated Iron and Steel Development  Corporation	- - - - - - - 266,414,326	215,146,643 47,879,816 101,562,594 54,187,500 11,516,733 1,921,091 6,389,720 1,217,988 68,260,738 154,808,325 18,895,397 1,669,800	30,456,587 11,969,954 7,644,496 9,562,500 1,279,637 3,567,739 - 811,992 36,755,782 72,003,872 8,098,027	245,603,230 59,849,770 109,207,090 63,750,000 12,796,370 5,488,830 6,389,720 2,029,980 105,016,520 493,226,523 26,993,424 1,669,800
Forestry Commission:  Corporate Head Office  Forestry Services Division  Timber Industry Development Division  Wild Life Division  Ghana Geological Survey Authority  Ghana Integrated Alliumium Dev. Cooperation  Ghana School of Survey and Mapping  Lands Commission  Minerals Commission  Office of the Administrator of Stool Lands  Ghana Integrated Iron and Steel Development  Corporation  Ministry of Trade, Agribusiness and Industry	- - - - - - - 266,414,326	215,146,643 47,879,816 101,562,594 54,187,500 11,516,733 1,921,091 6,389,720 1,217,988 68,260,738 154,808,325 18,895,397 1,669,800 182,719,155	30,456,587 11,969,954 7,644,496 9,562,500 1,279,637 3,567,739 - 811,992 36,755,782 72,003,872 8,098,027	245,603,230 59,849,770 109,207,090 63,750,000 12,796,370 5,488,830 6,389,720 2,029,980 105,016,520 493,226,523 26,993,424 1,669,800 326,945,630
Forestry Commission:  Corporate Head Office  Forestry Services Division  Timber Industry Development Division  Wild Life Division  Ghana Geological Survey Authority  Ghana Integrated Alliumium Dev. Cooperation  Ghana School of Survey and Mapping  Lands Commission  Minerals Commission  Office of the Administrator of Stool Lands  Ghana Integrated Iron and Steel Development  Corporation  Ministry of Trade, Agribusiness and Industry  Ghana Export Promotion Authority	- - - - - - - 266,414,326	215,146,643 47,879,816 101,562,594 54,187,500 11,516,733 1,921,091 6,389,720 1,217,988 68,260,738 154,808,325 18,895,397 1,669,800 <b>182,719,155</b> 561,000	30,456,587 11,969,954 7,644,496 9,562,500 1,279,637 3,567,739 - 811,992 36,755,782 72,003,872 8,098,027 - <b>86,525,011</b>	245,603,230 59,849,770 109,207,090 63,750,000 12,796,370 5,488,830 6,389,720 2,029,980 105,016,520 493,226,523 26,993,424 1,669,800 326,945,630 561,000
Forestry Commission:  Corporate Head Office Forestry Services Division Timber Industry Development Division Wild Life Division Ghana Geological Survey Authority Ghana Integrated Alliumium Dev. Cooperation Ghana School of Survey and Mapping Lands Commission Minerals Commission Office of the Administrator of Stool Lands Ghana Integrated Iron and Steel Development Corporation  Ministry of Trade, Agribusiness and Industry Ghana Export Promotion Authority Ghana Enterprises Agency		215,146,643 47,879,816 101,562,594 54,187,500 11,516,733 1,921,091 6,389,720 1,217,988 68,260,738 154,808,325 18,895,397 1,669,800 182,719,155 561,000 1,224,998	30,456,587 11,969,954 7,644,496 9,562,500 1,279,637 3,567,739 - 811,992 36,755,782 72,003,872 8,098,027 - <b>86,525,011</b> - 106,522	245,603,230 59,849,770 109,207,090 63,750,000 12,796,370 5,488,830 6,389,720 2,029,980 105,016,520 493,226,523 26,993,424 1,669,800 326,945,630 561,000 1,331,520
Forestry Commission:  Corporate Head Office  Forestry Services Division  Timber Industry Development Division  Wild Life Division  Ghana Geological Survey Authority  Ghana Integrated Alliumium Dev. Cooperation  Ghana School of Survey and Mapping  Lands Commission  Minerals Commission  Office of the Administrator of Stool Lands  Ghana Integrated Iron and Steel Development  Corporation  Ministry of Trade, Agribusiness and Industry  Ghana Export Promotion Authority  Ghana Free Zones Authority		215,146,643 47,879,816 101,562,594 54,187,500 11,516,733 1,921,091 6,389,720 1,217,988 68,260,738 154,808,325 18,895,397 1,669,800 182,719,155 561,000 1,224,998 85,827,624	30,456,587 11,969,954 7,644,496 9,562,500 1,279,637 3,567,739 - 811,992 36,755,782 72,003,872 8,098,027 - <b>86,525,011</b> - 106,522 35,761,510	245,603,230 59,849,770 109,207,090 63,750,000 12,796,370 5,488,830 6,389,720 2,029,980 105,016,520 493,226,523 26,993,424 1,669,800 326,945,630 561,000 1,331,520 178,807,550
Forestry Commission:  Corporate Head Office  Forestry Services Division  Timber Industry Development Division  Wild Life Division  Ghana Geological Survey Authority  Ghana Integrated Alliumium Dev. Cooperation  Ghana School of Survey and Mapping  Lands Commission  Minerals Commission  Office of the Administrator of Stool Lands  Ghana Integrated Iron and Steel Development  Corporation  Ministry of Trade, Agribusiness and Industry  Ghana Export Promotion Authority  Ghana Free Zones Authority  Ghana Standards Authority		215,146,643 47,879,816 101,562,594 54,187,500 11,516,733 1,921,091 6,389,720 1,217,988 68,260,738 154,808,325 18,895,397 1,669,800 182,719,155 561,000 1,224,998 85,827,624 72,167,395	30,456,587 11,969,954 7,644,496 9,562,500 1,279,637 3,567,739 - 811,992 36,755,782 72,003,872 8,098,027 - <b>86,525,011</b> - 106,522 35,761,510 48,111,597	245,603,230 59,849,770 109,207,090 63,750,000 12,796,370 5,488,830 6,389,720 2,029,980 105,016,520 493,226,523 26,993,424 1,669,800 326,945,630 561,000 1,331,520 178,807,550 120,762,040

Society/Ministry/Donovincesh/Agongy	Employee	Goods and		
Sector/Ministry/Department/Agency	Compensation	Services	CAPEX	<b>Grand Total</b>
ECONOMIC SECTOR	765,999,135	1,064,596,710	502,503,366	2,333,099,211
Min. of Tourism, Culture and Creative Arts	-	29,079,853	8,624,074	37,703,927
Abibigroma Theatre Company	-	40,194	17,226	57,420
Bureau of Ghana Languages	-	102,850	68,567	171,417
Folklore Board	-	57,024	38,016	95,040
Ghana Dance Ensemble	-	203,480	50,870	254,350
Ghana Museums & Monuments Board	-	1,711,916	1,518,114	3,230,030
Ghana Tourism Authorithy	-	18,276,082	6,092,028	24,368,110
Hotel, Catering & Tourism Training				
Institute(HOTCATT)	-	198,000	-	198,000
Kwame Nkrumah Memorial Park	-	5,576,080	-	5,576,080
National Commission on Culture	-	455,560	195,240	650,800
National Film Authority	-	118,008	78,672	196,680
National Symphony Orchestra	-	161,072	40,268	201,340
National Theatre	-	1,909,992	477,498	2,387,490
W.E.B. Du Bois Memorial Centre	-	269,595	47,576	317,170
Min. of Env., Science, Tech.& Innovation	139,050,786	149,991,171	71,388,484	360,430,441
Biotech. and Nuclear Agric. Res. Institute	-	1,165,668	499,572	1,665,240
Council for Scientific and Industrial Research	-	42,978,742	10,744,686	53,723,428
Environmental Protection Agency	139,050,786	74,160,420	46,350,262	259,561,468
Ghana Atomic Energy Commission	-	14,680,057	6,291,453	20,971,510
Ghana Space Science and Technology Institute				
(GSSTI)	-	660,598	283,114	943,712
National Biosafety Authority	-	705,176	176,294	881,470
National Nuclear Research Institute	-	1,428,120	952,080	2,380,200
Nuclear Regulatory Authority	-	5,612,299	2,405,271	8,017,570
Radiation Protection Institute	-	3,908,203	1,674,944	5,583,147
Radiological and Medical Sciences Research Institute				
(RAMSRI)	-	353,871	151,659	505,530
School of Nuclear and Allied Sciences (SNAS)	-	2,834,857	1,214,939	4,049,796
Nuclear Power Institute	-	14,700	6,300	21,000
E-Waste Fund Secretariat	-	1,488,459	637,911	2,126,370
Ministry of Energy and Green Transition	302,832,559	150,743,696	114,245,580	567,821,835
Energy Commission	45,748,508	26,485,978	10,835,173	83,069,659
National Petroleum Authority	146,826,615	85,648,859	85,648,859	318,124,333
Petroleum Commission	110,257,436	38,608,859	17,761,548	166,627,843

Sector/Ministry/Department/Agency	Employee Compensation	Goods and Services	CAPEX	Grand Total
INFRASTRUCTURE	494,271,225	558,952,894	258,732,459	1,311,956,578
Ministry of Works, Housing and Water				
Resources	-	49,381,105	13,649,028	63,030,133
Architect Registration Council	-	586,280	· · ·	586,280
Department of Rural Housing	-	37,800	-	37,800
Engineering Council	-	144,144	61,776	205,920
Ministry of Works & Housing (Hq'ters)**	-	1,394,219	-	1,394,219
Public Servants Housing Loans Scheme Board	-	722,500	-	722,500
Public Works Department	-	205,930	-	205,930
Rent Control Department	-	148,500	-	148,500
Real Estate Agency Council	-	33,860	-	33,860
Ghana Hydrological Authority	-	87,899	-	87,899
Community Water and Sanitation Agency	-	34,359,324	8,589,831	42,949,155
Water Resources Commission	-	11,660,649	4,997,421	16,658,070
Ministry of Roads and Highways	-	49,406,052	5,356,456	54,762,508
Department of Feeder Roads	-	152,130	-	152,130
Department of Urban Roads	-	201,630	-	201,630
Ghana Highway Authority	-	8,034,684	5,356,456	13,391,140
Axle Load	-	38,755,458	-	38,755,458
Ministry of Roads and Highways(HQ)	-	2,262,150	-	2,262,150
Ministry of Communication, Digital				
Technology, and Innovations	2,991,055	41,272,491	40,500,329	84,763,876
Cyber Security Authority	-	2,736,360	1,824,240	4,560,600
Data Protection Commission	2,991,055	2,326,376	1,329,358	6,646,790
Ghana Meteorological Agency	-	23,757,536	34,686,587	58,444,123
Ghana-India Kofi Annan Centre of Excellence	-	917,112	611,408	1,528,520
National Information Technology Agency (NITA)	-	8,194,944	2,048,736	10,243,680
Postal and Courier Services Regulatory Commission	-	1,320,000	-	1,320,000
Ghana Investment Fund for Electronic				
Communications (GIFEC)		2,020,163		2,020,163
National Communications Authority	183,867,264	77,935,207	46,116,241	307,918,712
National Communications Authority	183,867,264	77,935,207	46,116,241	307,918,712
Ministry of Transport	110,739,811	219,676,298	44,940,203	375,356,313
Ministry of Transport (HQ)		2,463,840		2,463,840
Driver and Vehicle Licensing Authority	110,739,811	191,135,363	34,504,784	336,379,959
National Road Safety Authority	-	21,930,415	9,398,749	31,329,164
Ghana Railway Development Authority		4,146,680	1,036,670	5,183,350
Ghana Maritime Authority	196,673,094	121,281,741	108,170,202	426,125,037
Ghana Maritime Authority	196,673,094	121,281,741	108,170,202	426,125,037

MDAS				
Sector/Ministry/Department/Agency	Employee	Goods and	CAREV	Cuand Tatal
SOCIAL SECTOR	Compensation 1,851,810,598	Services 4,543,530,472	CAPEX 1,470,098,350	Grand Total 7,865,439,421
Ministry of Education	803,161,825	1,401,310,976	780,329,568	2,984,802,369
GES and Others:	1,532,218	128,250,784	17,639,371	147,422,373
Centre for National Distance Learning and Open	1,332,210	120,230,707	17,039,371	177,722,373
Schooling	_	2,636,164		2,636,164
Commission for Technical and Vocational Education		2,030,101		2,030,104
and Training	_	21,639,001	5,182,111	26,821,112
Encyclopedia Afrikana	-	55,210	-	55,210
Ghana Academy of Arts and Science	-	1,318,031	_	1,318,031
Ghana Book Devt. Council	-	1,121,048	-	1,121,048
Ghana Education Service	331,543	15,748,288	663,085	16,742,917
Ghana Library Authority	-	862,330	,	862,330
Ghana Science Association	-	650,000		650,000
National Schools Inspectorate Authority	-	13,999,078	2,084,422	16,083,500
West African Examination Council (National)	-	6,131,603	1,532,901	7,664,503
National Teaching Council	1,200,675	64,090,031	8,176,852	73,467,558
Ghana TVET Service	-	28,039,516	4,189,813	32,229,329
Ghana TVET Service - Headquarters	-	4,487,584	670,558	5,158,142
Ghana TVET Service -Training Institutes	-	23,551,933	3,519,254	27,071,187
Universities:	692,281,015	849,656,168	628,524,768	2,170,461,952
Akenten Appiah-Menka University of Skills Training				
and Entrepreneurial Development(AMMUSTED)	11,980,125	17,970,188	18,825,911	48,776,224
Sciences	1,843,911	4,609,778	3,552,240	10,005,929
Ghana CommunicationTechnology University	5,248,881	16,890,408	19,097,511	41,236,801
Kwame Nkrumah University of Science and				
Technology	393,350,499	109,264,027	131,116,833	633,731,359
Studies	11,154,391	9,295,326	3,718,130	24,167,847
University for Development Studies	35,508,864	37,481,578	43,356,323	116,346,765
University of Cape Coast	15,595,088	129,959,065	122,161,521	267,715,674
University of Education, Winneba	41,973,122	89,034,921	40,474,413	171,482,456
University of Energy and Natural Resources	3,367,661	11,065,171	11,305,718	25,738,551
University of Environment and Sustainable Devt.	1,569,248	2,927,772	210,444	4,707,464
University of Ghana	155,346,813	336,584,761	103,564,542	595,496,117
University of Health and Allied Sciences	3,438,184	18,894,526	10,376,502	32,709,213
University of Mines and Technology	8,150,773	21,103,445	9,396,222	38,650,441
University of Professional Studies	3,753,455	25,469,870	106,973,456	136,196,781
University of Media, Arts and Communications				
(UniMAC)	-	19,105,330	4,395,000	23,500,330
Technical Universities	89,738,492	236,568,921	82,608,342	408,915,754
Accra Technical University	10,290,941	73,715,665	21,782,979	105,789,585
Bolgatanga Technical University	3,269,310	5,746,060	891,630	9,907,000
Cape Coast Technical University	3,571,779	20,557,574	4,625,454	28,754,807
Ho Technical University	6,681,132	19,584,069	4,969,092	31,234,294
Koforidua Technical University	10,038,051	20,410,703	6,022,830	36,471,584
Kumasi Technical University	13,632,851	21,990,381	9,957,908 12,691,209	45,581,140
Sunyani Technical University	10,245,228	17,685,087	12,952,824	40,621,524 66,815,443
Takoradi Technical University Tamale Technical University	18,240,819 11,432,141	35,621,800 17,558,225	8,130,809	37,121,175
Dr. Hilla Limann Technical University	2,336,241	3,699,356	583,606	6,619,203
Colleges of Education	19,610,100	130,085,367	35,062,895	184,758,361
Ghana Tertiary Education Commission	19,010,100	28,710,220	12,304,380	41,014,600
	_			
Ministry of Labour, Jobs, and Employment	-	7,624,169	912,393	8,536,561
Department of Co-operatives	-	430,526	-	430,526
Department of Factories Inspectorate	-	1,591,158	- 120 670	1,591,158
Labour Department	-	1,167,100	129,678	1,296,778
Management Dev.& Productivity Institute (MDPI)	-	4,435,385	782,715	5,218,100

MDAS				
Sector/Ministry/Department/Agency	Employee	Goods and		
	Compensation	Services	CAPEX	Grand Total
SOCIAL SECTOR	1,851,810,598	4,543,530,472	1,470,098,350	7,865,439,421
National Pension Regulatory Authority	82,449,587	72,358,384	84,971,595	239,779,566
National Pension Regulatory Authority	82,449,587	72,358,384	84,971,595	239,779,566
Ministry of Youth Development and				
Empowerment	_	10,851,841	7,223,561	18,075,401
National Youth Authority	-	16,500	-	16,500
National Service Authority	-	10,835,341	7,223,561	18,058,901
Ministry of Sports and Recreation	-	4,129,890	, -,	4,129,890
· · · · · · · · · · · · · · · · · · ·	<del>-</del>	4,129,890	-	4,129,890
National Sports Authority	-		-	
Ministry of Health	893,911,742	2,961,734,165	596,661,234	4,452,307,141
Ministry of Health (HQ)		20,180,765		20,180,765
Ghana Health Service (Health Facilities)	323,722,845	891,160,291	31,343,067	1,246,226,203
Teaching Hospitals:	156,021,418	676,030,529	106,248,792	938,300,740
Cape Coast Teaching Hospital	6,242,729	51,190,377	6,242,729	63,675,834
Ho Teaching Hospital	9,377,262	35,008,444	7,501,809	51,887,515
Komfo Anokye Teaching Hospital	31,567,303	122,661,519	32,469,226	186,698,048
Korlebu Teaching Hospital:	24,407,816	235,502,743	12,668,225	272,578,785
Korle-Bu Teaching Hospital (Main)	13,661,825	163,941,902	7,286,307	184,890,034
Ghana Radiotherapy	3,446,348	21,418,368	435,283	25,300,000
National Cardiothoracic Centre	5,611,503	42,341,341	3,060,820	51,013,664
Plastic and Burn Units	<i>1,456,940</i>	<i>6,958,733</i>	1,547,815	9,963,488
Ghana Institute of Clinical Genetics	231,200	842,400	338,000	1,411,600
National Blood Bank	2,629,432	13,147,159	1,752,955	17,529,545
Tamale Teaching Hospital	10,586,888	41,171,230	9,175,303	60,933,421
Sunyani Teaching Hospital	9,896,676	35,306,549	4,760,001	49,963,227
University of Ghana Medical Centre	61,313,313	142,042,507	31,678,545	235,034,365
Regulatory Agencies:	105,770,032	240,984,597	106,096,812	452,851,441
Food and Drugs Authority	89,910,996	149,851,660	59,940,664	299,703,320
Ghana College of Pharmacists	900,000	1,801,750	942,093	3,643,843
Ghana Psychology Council	208,056	1,120,304	272,074	1,600,434
Health Facilities Regulatory Agency	1,469,940	6,369,740	1,959,920	9,799,600
Medical and Dental Council	2,454,617	17,182,320	4,909,234	24,546,171
Nursing and Midwifery Council of Ghana(NMwCG)	5,003,436	39,312,715	27,161,512	71,477,663
Pharmacy Council	2,995,847	14,287,888	5,761,245	23,044,980
Allied Health Professional Council	2,215,869	10,226,894	4,147,587	16,590,350
Traditional Medicine Practice Council	611,270	831,327	1,002,483	2,445,079
Subvented Agencies:	27,731,266	76,047,013	18,079,214	121,857,493
Centre for Scientific Research into Plant Medicine	6,778,992	61,944,324	5,811,725	74,535,040
College of Nurses and Midwives	1,536,618	10,756,325	3,073,236	15,366,179
Ghana College of Physicians and Surgeons	19,012,756	2,385,000	9,065,014	30,462,770
Mortuaries And Funeral Facilities Agency	353,040	628,964	96,000	1,078,004
St John Ambulance	49,860	332,400	33,240	415,500
Psychiatric Hospitals:	6,430,270	18,774,243	2,594,506	27,799,019
Accra Psychiatric Hospital	1,199,708	4,798,833	639,844	6,638,385
Ankaful Hospital	1,673,802	4,016,481	531,958	6,222,240
Pantang Hospital	3,556,760	9,958,929	1,422,704	14,938,393
Others	274,235,912	1,038,556,728	332,298,841	1,645,091,481
Ahmadiyya Muslim Health Service Ghana	4,133,055	17,004,571	3,306,444	24,444,071
Christian Health Associations of Ghana (CHAG)	169,200,772	629,338,988	109,003,498	907,543,257
Health Training Institutions	100,902,085	392,213,170	219,988,899	713,104,154
National Health Insurance Authority	72,287,444	84,335,351		156,622,796
			-	
National Health Insurance Authority (NHIA)	72,287,444	84,335,351	-	156,622,796
Min. of Gender, Children and Social				
Protection	-	1,185,697	-	1,185,697
Central Adoption Authority	-	276,002	-	276,002
	-	276,002 827,194 82,501	- -	276,002 827,194 82,501

Sector/Ministry/Department/Agency	Employee Compensation	Goods and Services	САРЕХ	Grand Total
PUBLIC SAFETY SECTOR	57,184,836	514,873,086	75,935,754	647,993,675
Min. of Justice and Attorney General's Dept.	15,511,512	101,642,217	52,594,558	169,748,287
Council for Law Reporting	-	387,793	43,088	430,881
General Legal Council (Ghana School of Law)	15,511,512	24,017,826	10,507,799	50,037,137
Independent Examination Committee		5,921,200	1,480,300	7,401,500
Office of the Copyright Administrator	-	148,019	52,007	200,026
Registrar General's Department	-	5,978,400	3,985,600	9,964,000
Office of the Registrar of Companies	-	65,188,979	36,525,764	101,714,743
Legal Aid Commission	-	158,696	-	158,696
Legal Aid Commission		158,696		158,696
Ministry of Defence	-	40,550,563	-	40,550,563
37 Military Hospital		32,850,103		32,850,103
Army		1,020,000		1,020,000
Air Force		3,600,000		3,600,000
Navy		3,080,460		3,080,460
Judicial Service	20,034,161	22,896,184	14,310,115	57,240,460
Judicial Service	20,034,161	22,896,184	14,310,115	57,240,460
Ministry of Interior	21,639,162	349,625,427	9,031,081	380,295,670
Criminal Investigations Department	-	3,659,006	-	3,659,006
Gaming Commission	21,639,162	35,764,726	3,931,605	61,335,494
Ghana Immigration Service	-	271,856,180	-	271,856,180
Ghana National Fire Service	-	2,091,711	-	2,091,711
Ghana Prisons Service	-	376,850	-	376,850
Interior Headquarters	-	14,069,340	-	14,069,340
Narcotics Control Board	-	759,000	-	759,000
Ghana Police Service (HQ/MTTD)		410,640		410,640
Police Hospital	-	12,988,760	-	12,988,760
National Identification Authority	-	7,649,214	5,099,476	12,748,690
GRAND TOTAL	3,214,300,363	7,899,480,771	2,458,990,365	13,572,771,499

Breakdown by MDAS	EMBLOVEE	COOPC AND		
Sector/Ministry/Department/Agency	EMPLOYEE	GOODS AND	CAPEX	CRAND TOTAL
ADMINISTRATION SECTOR	COMPENSATIO	SERVICE	185,323,179.78	GRAND TOTAL
Office of Government Machinery	47,382,295.20	1,581,229,230.16 538,561,391	11,508,859	1,813,934,705.20 550,070,250
Ghana Investment Promotion Centre	-	50,279,909.00	2,646,311.00	52,926,220.00
Ghana Card Project	-	451,735,410.00	2,040,311.00	451,735,410.00
Office of the Chief of Staff	-	133,650.00	<u>-</u>	133,650.00
State Interest and Governance Authority		358,020.00	<u>-</u>	358,020.00
Government Communications	_	36,054,402.00	8,862,548.00	44,916,950.00
Ghana Broadcasting Corporation	_	35,450,192.00	8,862,548.00	44,312,740.00
Ghana News Agency	_	469,480.00	-	469,480.00
Information Service Department	-	134,730.00	-	134,730.00
Office of the Head of Civil Service	-	8,849,794	614,096	9,463,890
Civil Service Training Centre	-	3,025,930.00	-	3,025,930.00
Government Secretarial School	-	1,548,368.00	387,092.00	1,935,460.00
Institute of Technical Supervision	-	274,240.00	-	274,240.00
Public Records & Archives Admin. Dept.	-	3,783,675.51	227,004.49	4,010,680.00
Management Services Department	-	217,580.00	-	217,580.00
Public Services Commission	-	65,950	-	65,950
Public Services Commission		65,950.00		65,950.00
Electoral Commission	-	275,500	-	275,500
Electoral Commission		275,500.00		275,500.00
Ministry of Foreign Affairs	314,943	333,145,588	149,013,798	482,474,328
Foreign Affairs and Regional Integration (Finance Bureau)	-	948,870.55	524,988.65	1,473,859.20
Accra International Conference Center	314,942.76	7,558,626.24	-	7,873,569.00
Passport Office	-	268,380,390.96	148,488,809.04	416,869,200.00
Missions	-	56,257,700.00	-	56,257,700.00
Ministry of Finance	-	247,471,665	16,651,102	264,122,767
Controller and Accountant General's Department (CAGD)	-	31,543,638.00	13,518,702.00	45,062,340.00
General Administration and Finance	-	207,876,247.00	-	207,876,247.00
Ghana Statistical Service	-	47,660.00	-	47,660.00
Institute of Accountancy Training	-	273,690.00	-	273,690.00
Internal Audit Agency	-	3,743,740.00	-	3,743,740.00
Public Procurement Authority	-	3,986,690.40	3,132,399.60	7,119,090.00
Ghana Revenue Authority	-	407,294,920	-	407,294,920
Ghana Revenue Authority		407,294,920.00		407,294,920.00
Independent Tax Appeals Board	-	286,500	-	286,500
Independent Tax Appeals Board		286,500.00		286,500.00
Securities and Exchange Commission	42,267,352	24,470,572	7,415,325	74,153,250
Securities and Exchange Commission	42,267,352.50	24,470,572.50	7,415,325.00	74,153,250.00
Ministry of Local Government, Chieftaincy, and	4.000.000	20 227 272	422.000	25 525 252
Religious Affairs	4,800,000	20,807,350	120,000	25,727,350
Births and Deaths Registry	-	7,725,090.00	-	7,725,090.00
Dept. of Parks and Gardens	4 000 000 00	533,170.00	120,000,00	533,170.00
Institute of Local Government Studies	4,800,000.00	6,600,000.00	120,000.00	11,520,000.00
Land Use and Spatial Planning	-	5,949,090.00	-	5,949,090.00

MDAS				
Sector/Ministry/Department/Agency	EMPLOYEE	GOODS AND	C4.5-14	60 AND
	COMPENSATIO	SERVICE	CAPEX	GRAND TOTAL
ECONOMIC SECTOR	798,453,754	1,484,794,259	739,798,422	3,023,046,434
Ministry of Food and Agriculture	-	24,697,089	7,633,599	32,330,688
Animal Production Department	-	498,170.00	- 121 414 00	498,170.00
Grains and Legumes Development Board	-	485,656.00	121,414.00	607,070.00
Human Resource Dev. & Management Directorate:	- [	9,253,370.78	2,354,519.22	11,607,890.00
HRDMD (HQ)	-	268,500.00	227.000.00	268,500.00
Adidome Farm Institute	-	1,308,000.00	327,000.00	1,635,000.00
Animal Health and Production	-	2,570,137.60	811,622.40	3,381,760.00
Asuansi Farm Institute		81,900.00	9,100.00	91,000.00
Damongo Agric College	-	101,200.00	-	101,200.00
Ejura Agric College		1,533,440.00	1 200 700 02	1,533,440.00
Kwadaso Agric College	-	2,585,993.18	1,206,796.82	3,792,790.00
Ohawu Agric College	-	557,000.00		557,000.00
Wenchi Farm Institute	-	247,200.00	- (24.050.00	247,200.00
Plant Protection and Regulatory Service Directorate	-	1,479,471.00	634,059.00	2,113,530.00
Veterinary Services Department	-	5,820,814.40	1,455,203.60	7,276,018.00
Tree Crops Development Authority	-	7,159,607.00	3,068,403.00	10,228,010.00
Min. of Fisheries & Aquaculture Devevelopment	-	59,454,775	65,335,222	124,789,997
Fisheries Commission	-	51,152,115.96	34,101,410.64	85,253,526.60
National Premix Fuel Secretariat	-	8,302,658.70	31,233,811.30	39,536,470.00
Ministry of Lands and Natural Descriptor	270 610 415	602 255 040	240 002 022	1 202 760 170
Ministry of Lands and Natural Resources	279,619,415	682,255,840	240,892,923	1,202,768,179
Forestry Commission:	-	247,741,036.50	33,589,173.50	281,330,210.00
Corporate Head Office	-	50,273,848.00 126,953,249.00	12,568,462.00 9,555,621.00	62,842,310.00 136,508,870.00
Forestry Services Division Timber Industry Development Division	-			65,343,750.00
Wild Life Division	-	55,542,187.50	9,801,562.50	
Ghana Geological Survey Authority	-	14,971,752.00	1,663,528.00 3,712,136.48	16,635,280.00
	-	1,998,843.52	3,/12,130.48	5,710,980.00
Ghana Integrated Alliumium Dev. Cooperation	-	3,428,630.00	046 220 00	3,428,630.00
Ghana School of Survey and Mapping Lands Commission	-	1,419,342.00 75,211,077.50	946,228.00 40,498,272.50	2,365,570.00 115,709,350.00
	270 (10 415 00			
Minerals Commission	279,619,415.08	324,963,104.92	151,145,630.00	755,728,150.00
Office of the Administrator of Stool Lands Ghana Integrated Iron and Steel Development Corporation	-	25,670,127.00	11,001,483.00	36,671,610.00
Gnana Integrated from and Steel Development Corporation	-	1,823,679.00	-	1,823,679.00
Ministry of Trade, Agribusiness and Industry	61,371,948	194,143,442	92,036,165	347,551,556
Ghana Export Promotion Authority	-	574,200.00	-	574,200.00
Ghana Enterprises Agency	-	1,270,359.14	110,466.46	1,380,825.60
Ghana Free Zones Authority	60,857,856.00	91,286,784.00	38,036,160.00	190,180,800.00
Ghana Standards Authority	514,092.00	76,805,351.00	51,203,567.00	128,523,010.00
GRATIS Foundation	-	7,002,270.00	778,030.00	7,780,300.00
Ministry of Trade and Industry(HQ)	-	17,171,478.00	1,907,942.00	19,079,420.00
Ghana International Trade Commission	-	33,000.00	-	33,000.00
Min. of Tourism, Culture and Creative Arts	-	29,370,228	8,894,498	38,264,726
Abibigroma Theatre Company	-	40,460.00	17,340.00	57,800.00
Bureau of Ghana Languages	_	86,928.00	57,952.00	144,880.00
Folklore Board	-	61,776.00	41,184.00	102,960.00
Ghana Dance Ensemble	-	240,480.00	60,120.00	300,600.00
Ghana Museums & Monuments Board	_	1,837,923.00	1,629,857.00	3,467,780.00
Ghana Tourism Authorithy	-	18,474,067.74	6,158,023.26	24,632,091.00
Hotel, Catering & Tourism Training Institute(HOTCATT)	-	231,000.00	-	231,000.00
Kwame Nkrumah Memorial Park	_	5,164,120.00	_	5,164,120.00
National Commission on Culture	-	468,272.00	200,688.00	668,960.00
National Film Authority	-	140,976.00	93,984.00	234,960.00
National Symphony Orchestra	-	241,616.00	93,984.00	302,020.00
National Theatre	-	2,100,992.00	525,248.00	2,626,240.00
W.E.B. Du Bois Memorial Centre	-			331,315.00
M.E.D. DA DOP MEHIONAL CENTE		281,617.75	49,697.25	331,315.00

Sector/Ministry/Department/Agency	EMPLOYEE COMPENSATIO	GOODS AND SERVICE	САРЕХ	GRAND TOTAL
Min. of Env., Science, Tech.& Innovation	143,519,999	180,685,502	87,463,859	411,669,360
Biotech. and Nuclear Agric. Res. Institute	-	1,261,960.00	540,840.00	1,802,800.00
Council for Scientific and Industrial Research	-	50,753,312.00	12,688,328.00	63,441,640.00
Environmental Protection Agency	143,519,999.37	95,680,000.63	59,800,000.00	299,000,000.00
Ghana Atomic Energy Commission	-	15,153,313.00	6,494,277.00	21,647,590.00
Ghana Space Science and Technology Institute (GSSTI)	-	687,666.00	294,714.00	982,380.00
National Biosafety Authority	-	713,240.00	178,310.00	891,550.00
National Nuclear Research Institute	-	1,778,220.00	1,185,480.00	2,963,700.00
Nuclear Regulatory Authority	-	6,655,040.00	2,852,160.00	9,507,200.00
Radiation Protection Institute	-	4,083,366.00	1,750,014.00	5,833,380.00
Radiological and Medical Sciences Research Institute (RAMSRI)	-	391,510.00	167,790.00	559,300.00
School of Nuclear and Allied Sciences (SNAS)	-	1,946,490.00	834,210.00	2,780,700.00
Nuclear Power Institute	-	15,680.00	6,720.00	22,400.00
E-Waste Fund Secretariat	-	1,565,704.00	671,016.00	2,236,720.00
Middle of Francisco Control Control	242.042.202	244407.202	227 542 455	065 674 000
Ministry of Energy and Green Transition	313,942,392	314,187,382	237,542,155	865,671,929
Energy Commission	47,298,208.81	54,766,346.39	22,404,414.81	124,468,970.00
National Petroleum Authority	152,439,895.55	177,846,5 <del>44</del> .81	177,846,544.81	508,132,985.18
Petroleum Commission	114,204,287.30	81,574,490.93	37,291,195.86	233,069,974.09

Sector/Ministry/Department/Agency	EMPLOYEE	GOODS AND		
Sector / Pillinstry / Department/ Agency	COMPENSATIO	SERVICE	CAPEX	GRAND TOTAL
INFRASTRUCTURE	527,384,040	893,512,548	463,349,809	1,884,246,398
Ministry of Works, Housing and Water Resources	-	95,303,384	25,125,919	120,429,303
Architect Registration Council	-	635,760.00	-	635,760.00
Department of Rural Housing	-	41,570.00	-	41,570.00
Engineering Council	-	161,910.00	69,390.00	231,300.00
Ministry of Works & Housing (Hq'ters)**	-	138,230.00	-	138,230.00
Public Servants Housing Loans Scheme Board	-	1,913,619.90	-	1,913,619.90
Public Works Department	-	794,750.00	-	794,750.00
Rent Control Department	-	226,522.89	-	226,522.89
Real Estate Agency Council	-	165,000.00	-	165,000.00
Ghana Hydrological Service Authority	-	37,620.00	-	37,620.00
Community Water and Sanitation Agency		78,535,600.00	19,633,900.00	98,169,500.00
Water Resources Commission		12,652,801.00	5,422,629.00	18,075,430.00
Ministry of Roads and Highways	_	74,968,937	101,376	75,070,313
Department of Feeder Roads	-	58,109,790.00	-	58,109,790.00
Department of Urban Roads	-	54,460.00	-	54,460.00
Ghana Highway Authority	-	152,064.00	101,376.00	253,440.00
Axle Load	-	14,051,142.60	-	14,051,142.60
Ministry of Roads and Highways(HQ)	-	2,601,480.00	-	2,601,480.00
Ministry of Communication, Digital Technology, and				
Innovations	3,589,267	62,322,149	68,233,875	134,145,292
Cyber Security Authority	-	3,617,064.00	2,411,376.00	6,028,440.00
Data Protection Commission	3,589,267.50	2,791,652.50	1,595,230.00	7,976,150.00
Ghana Meteorological Agency	-	41,968,218.53	61,274,631.48	103,242,850.00
Ghana-India Kofi Annan Centre of Excellence	-	948,036.00	632,024.00	1,580,060.00
National Information Technology Agency (NITA)	-	9,282,456.00	2,320,614.00	11,603,070.00
Postal and Courier Services Regulatory Commission	-	1,452,140.00	-	1,452,140.00
Ghana Investment Fund for Electronic Communications (GIFEC)	-	2,262,582.32	-	2,262,582.32
National Communications Authority	201,754,579	171,034,087	101,205,214	473,993,880
National Communications Authority	201,754,579.22	171,034,086.89	101,205,213.89	473,993,880.00
Ministry of Transport	126,447,516	248,653,024	53,531,480	428,632,020
Ministry of Transport (HQ)	-	434,650.00	-	434,650.00
Driver and Vehicle Licensing Authority	126,447,516.11	218,246,641.56	41,472,692.33	386,166,850.00
National Road Safety Authority	-	25,568,788.00	10,958,052.00	36,526,840.00
Ghana Railway Development Authority		4,402,944.00	1,100,736.00	5,503,680.00
Ghana Maritime Authority	195,592,677	241,230,968	215,151,945	651,975,590
Ghana Maritime Authority	195,592,677.00	241,230,968.30	215,151,944.70	651,975,590.00
Character (actions)		_ 11/230/300130		031,373,0100

MDAS	EMDLOVEE	COODC AND		
Sector/Ministry/Department/Agency	EMPLOYEE COMPENSATION	GOODS AND SERVICE	CAPEX	GRAND TOTAL
SOCIAL SECTOR	1,917,971,802	6,754,512,628	2,026,269,498	10,698,753,928
Ministry of Education	722,712,397	1,757,168,996	1,093,127,637	3,573,009,030
GES and Others:	1,115,958.79	201,878,085.79	22,006,352.36	225,000,396.94
Centre for National Distance Learning and Open Schooling	-	2,720,000.00	-	2,720,000.00
Commission for Technical and Vocational Education and Training	_	57,933,601.92	6,437,066.90	64,370,668.82
Encyclopedia Afrikana		56,244.00	0,757,000.90 -	56,244.00
Ghana Academy of Arts and Science	_	1,390,432.80	_	1,390,432.80
Ghana Book Devt. Council	_	1,219,699.68	-	1,219,699.68
Ghana Education Service	377,104.89	35,824,964.22	1,508,418.41	37,710,487.52
Ghana Library Authority	-	905,450.00	1,500,110.11	905,450.00
Ghana Science Association	_	733,140.00	-	733,140.00
National Schools Inspectorate Authority	_	15,398,986.24	2,292,863.76	17,691,850.00
West African Examination Council (National)	_	6,818,004.90	1,704,501.22	8,522,506.12
National Teaching Council	738,853.91	78,877,562.03	10,063,502.07	89,679,918.00
Ghana TVET Service	-	28,546,125.06	4,265,512.94	32,811,638.00
Ghana TVET Service - Headquarters	-	4,520,985.45	675,549.55	5,196,535.00
Ghana TVET Service -Training Institutes	_	24,025,139.61	3,589,963.39	27,615,103.00
Universities:	602,291,815.83	1,012,100,029.70	892,761,374.96	2,507,153,220.50
Akenten Appiah-Menka University of Skills Training and	002,202,020.00	_,0,00,0_0.70	00_,70_,0700	
Entrepreneurial Development(AMMUSTED)	13,472,680.83	40,418,042.50	42,342,711.18	96,233,434.51
C. K. Tedam University of Tech. and Applied Sciences	2,103,060.38	10,515,301.95	8,102,967.97	20,721,330.30
Ghana CommunicationTechnology University	5,251,893.61	33,800,202.99	38,216,943.41	77,269,040.00
Kwame Nkrumah University of Science and Technology	367,247,625.53	122,415,875.18	146,899,050.22	636,562,550.93
S. D. Dombo University of Bus. and Int. Devt. Studies	12,484,529.17	20,807,548.63	8,323,019.45	41,615,097.25
University for Development Studies	26,393,347.54	55,719,289.26	64,452,554.91	146,565,191.71
University of Cape Coast	16,034,046.90	160,340,469.00	150,720,040.86	327,094,556.76
University of Education, Winneba	48,269,090.63	122,868,191.55	55,854,690.07	226,991,972.25
University of Energy and Natural Resources	3,496,473.35	22,976,824.90	23,476,321.09	49,949,619.35
University of Environment and Sustainable Devt.	1,726,172.66	6,441,098.91	462,977.43	8,630,249.00
University of Ghana	89,462,792.85	232,603,261.41	71,570,234.28	393,636,288.54
University of Health and Allied Sciences	3,548,639.29	39,003,062.50	21,419,714.65	63,971,416.44
University of Mines and Technology	8,755,407.67	45,337,849.58	20,186,491.71	74,279,748.96
University of Professional Studies	4,046,055.39	54,910,751.75	230,625,157.35	289,581,964.49
University of Media, Arts and Communications (UniMAC)	-	43,942,259.62	10,108,500.38	54,050,760.00
Technical Universities	97,733,512.65	341,678,141.84	122,722,622.40	562,134,276.89
Accra Technical University	8,651,747.76	88,534,087.41	26,161,822.83	123,347,658.00
Bolgatanga Technical University	3,767,907.00	6,622,382.00	1,027,611.00	11,417,900.00
Cape Coast Technical University	3,873,865.96	31,851,786.79	7,166,652.03	42,892,304.78
Ho Technical University	7,029,446.64	29,435,807.81	7,468,787.06	43,934,041.51
Koforidua Technical University	10,787,979.09	31,336,510.69	9,246,839.22	51,371,329.00
Kumasi Technical University	14,996,189.40	34,556,436.44	15,648,197.63	65,200,823.48
Sunyani Technical University	11,269,750.82	27,790,851.50	19,943,328.68	59,003,931.00
Takoradi Technical University	18,589,172.01	51,860,123.91	18,857,414.02	89,306,709.94
Tamale Technical University	16,331,630.14	35,833,112.54	16,593,487.50	68,758,230.18
Dr. Hilla Limann Technical University	2,435,823.83	3,857,042.74	608,482.43	6,901,349.00
Colleges of Education	21,571,109.97	143,093,903.50	38,569,184.17	203,234,197.63
Ghana Tertiary Education Commission	-	29,872,710.00	12,802,590.00	42,675,300.00

MDAS				
Sector/Ministry/Department/Agency	EMPLOYEE	GOODS AND	64.DEV	CD 4115 TOT41
	COMPENSATION	SERVICE	CAPEX	GRAND TOTAL
Ministry of Labour, Jobs, and Employment	-	7,844,946	932,495	8,777,440
Department of Co-operatives Department of Factories Inspectorate	-	355,293.51		355,293.51
	-	1,856,250.00	104,779.69	1,856,250.00 1,047,796.86
Labour Department  Management Doy & Productivity Institute (MDDI)	-	943,017.17 4,690,385.00		5,518,100.00
Management Dev.& Productivity Institute (MDPI)	-	4,090,365.00	827,715.00	5,516,100.00
National Pension Regulatory Authority	118,828,109	106,456,176	63,298,267	288,582,551
National Pension Regulatory Authority	118,828,109.43	106,456,175.52	63,298,266.52	288,582,551.46
Mainister of Vertile Development and European		11 605 066	7 700 564	10 470 526
Ministry of Youth Development and Empowerment	-	11,695,966	7,783,561	19,479,526
National Youth Authority National Service Authority	-	20,625.00	7 702 500 55	20,625.00
National Service Authority	-	11,675,340.82	7,783,560.55	19,458,901.37
Ministry of Sports and Recreation	-	4,745,375	-	4,745,375
National Sports Authority	-	4,745,374.92	-	4,745,374.92
Ministry of Health	1,001,639,479	4,690,682,634	861,127,539	6,553,449,652
Ministry of Health (HQ)	256 005 420 50	22,498,841.05	40 260 222 40	22,498,841.05
Ghana Health Service (Health Facilities)	356,095,129.50	1,372,386,847.37	48,268,323.18	1,776,750,300.05
Teaching Hospitals:	169,935,714.07	1,057,831,565.84	167,054,088.67	1,394,821,368.58
Cape Coast Teaching Hospital	7,140,496.74	73,190,091.55	8,925,620.92	89,256,209.20
Ho Teaching Hospital	13,189,434.88	61,550,696.09	13,189,434.88	87,929,565.85
Komfo Anokye Teaching Hospital	36,302,398.18	176,325,933.99	46,674,511.94	259,302,844.10
Korlebu Teaching Hospital:	30,267,481.22	360,731,584.69	18,304,400.04	409,303,465.94
Korle-Bu Teaching Hospital (Main)	19,159,381.77	287,390,726.52	12,772,921.18	319,323,029.47
Ghana Radiotherapy	3,790,982.97	23,560,205.22	478,811.80 2,978,270.39	27,830,000.00
National Cardiothoracic Centre Plastic and Burn Units	5,460,162.41	41,199,407.11		49,637,839.90
Ghana Institute of Clinical Genetics	1,602,634.07	7,654,605.84	1,702,596.67	10,959,836.57
National Blood Bank	254,320.00 2,721,538.80	926,640.00 13,607,694.00	<i>371,800.00</i> 1,814,359.20	1,552,760.00 18,143,592.00
Tamale Teaching Hospital	10,849,314.37	52,739,722.65	11,753,423.91	75,342,460.93
Sunyani Teaching Hospital	12,469,218.40	55,605,156.97	7,496,645.25	75,571,020.62
University of Ghana Medical Centre	56,995,831.49	264,080,685.92	58,895,692.54	379,972,209.94
Regulatory Agencies:	135,596,407.00	298,623,529.59	130,430,355.48	564,650,292.06
Food and Drugs Authority	116,177,310.53	193,628,849.11	77,451,540.35	387,257,700.00
Ghana College of Pharmacists	990,000.04	1,981,925.71	1,036,302.64	4,008,228.40
Ghana Psychology Council	262,291.78	1,412,340.30	342,996.93	2,017,629.00
Health Facilities Regulatory Agency	1,763,880.00	7,643,479.99	2,351,840.00	11,759,199.99
Medical and Dental Council	2,822,809.66	19,759,667.70	5,645,619.34	28,228,096.71
Nursing and Midwifery Council of Ghana(NMwCG)	7,226,628.36	42,556,811.43	30,271,543.23	80,054,983.01
Pharmacy Council	3,910,397.66	18,649,588.84	7,519,995.50	30,079,982.00
Allied Health Professional Council	1,662,777.65	11,929,643.11	4,530,806.92	18,123,227.67
Traditional Medicine Practice Council	780,311.32	1,061,223.40	1,279,710.57	3,121,245.29
Subvented Agencies:	31,404,937.50	82,822,603.26	20,568,988.32	134,796,529.08
Centre for Scientific Research into Plant Medicine	7,213,446.90	66,524,010.30	6,411,952.80	80,149,410.00
College of Nurses and Midwives	1,772,281.47	12,405,970.32	3,544,562.95	17,722,814.74
Ghana College of Physicians and Surgeons	21,935,030.73	2,751,576.20	10,458,312.57	35,144,919.50
Ghana Red Cross Society	,,,,,,,,,,,,,,,,,,,,,,,,,,,,,,,,,,,,,,,	, , , ,	,	-
Mortuaries And Funeral Facilities Agency	427,178.40	761,046.44	116,160.00	1,304,384.84
St John Ambulance	57,000.00	380,000.00	38,000.00	475,000.00
Psychiatric Hospitals:	7,101,446.91	26,330,227.58	3,627,147.99	37,058,822.49
Accra Psychiatric Hospital	1,602,855.60	8,014,278.00	1,068,570.40	10,685,704.00
Ankaful Hospital	1,856,457.61	5,568,481.64	737,510.74	8,162,450.00
Pantang Hospital	3,642,133.70	12,747,467.94	1,821,066.85	18,210,668.49
Others	301,505,844.07	1,830,189,019.58	491,178,635.52	2,622,873,499.18
Ahmadiyya Muslim Health Service Ghana	4,921,601.44	25,311,093.11	4,921,601.44	35,154,296.00
Christian Health Associations of Ghana (CHAG)	183,573,907.90	1,365,599,176.57	236,526,084.29	1,785,699,168.76
Health Training Institutions	113,010,334.73	439,278,749.90	249,730,949.78	802,020,034.42
National Houlth Transpage Authority	74 701 016	174 514 330		240 200 054
National Health Insurance Authority	<b>74,791,816</b>	<b>174,514,238</b>	-	249,306,054
National Health Insurance Authority (NHIA)	74,791,816.31	174,514,238.05	-	249,306,054.35
Min. of Gender, Children and Social Protection	-	1,404,298	-	1,404,298
Central Adoption Authority	-	412,316.40	-	412,316.40
Department of Social Welfare	-	906,181.31	-	906,181.31
Efua Sutherland Children's Park	-	85,800.53	-	85,800.53

Sector/Ministry/Department/Agency	EMPLOYEE COMPENSATION	GOODS AND SERVICE	CAPEX	GRAND TOTAL
DUDI TO CAFETY SECTOR				
PUBLIC SAFETY SECTOR	58,801,509	594,180,654	107,753,984	760,736,147
Min. of Justice and Attorney General's Dept.	20,141,349	155,432,405	83,312,319	258,886,073
Council for Law Reporting	20 141 240 25	389,438.28	43,270.92	432,709.20
General Legal Council (Ghana School of Law)	20,141,349.25	24,880,490.25	14,217,423.00	59,239,262.50
Independent Examination Committee		8,049,165.00	62 560 24	8,049,165.00
Office of the Copyright Administrator	-	178,055.99	62,560.21	240,616.20
Registrar General's Department	-	6,280,800.00	4,187,200.00	10,468,000.00
Office of the Registrar of Companies	-	115,654,455.26	64,801,864.74	180,456,320.00
Legal Aid Commission	-	124,550	-	124,550
Legal Aid Commission		124,550.40		124,550.40
Ministry of Defence	_	51,461,830	-	51,461,830
37 Military Hospital		43,376,350.00		43,376,350.00
Army		1,071,000.00		1,071,000.00
Air Force		3,780,000.00		3,780,000.00
Navy		3,234,480.00		3,234,480.00
Judicial Service	20,126,141	23,001,304	14,375,815	57,503,260
Judicial Service	20,126,141.00	23,001,304.00	14,375,815.00	57,503,260.00
Ministry of Interior	18,534,019	364,160,565	10,065,850	392,760,434
Criminal Investigations Department	-	3,872,692.00	-	3,872,692.00
Gaming Commission	18,534,019.19	30,632,615.05	3,367,433.76	52,534,068.00
Ghana Immigration Service	-	288,451,510.00	-	288,451,510.00
Ghana National Fire Service	-	1,760,634.00	-	1,760,634.00
Ghana Prisons Service	-	473,050.00	-	473,050.00
Interior Headquarters	-	13,602,920.00	-	13,602,920.00
Narcotics Control Board	-	910,800.00	-	910,800.00
Ghana Police Service (HQ/MTTD)		472,240.00		472,240.00
Police Hospital	-	13,936,480.00	-	13,936,480.00
National Identification Authority	-	10,047,624.00	6,698,416.00	16,746,040.00
GRAND TOTAL	3,349,993,401	11,308,229,320	3,522,494,892	18,180,717,613

Breakdown by MDAS						
Sector/Ministry/Department/Agency	Employee Compensation	Goods and Services	CAPEX	Grand Total		
ADMINISTRATION SECTOR	49,602,603	#########	201,892,568	1,957,684,875		
Office of Government Machinery	-	589,497,805	11,510,404	601,008,209		
Ghana Investment Promotion Centre	-	52,255,509	2,750,290	55,005,799		
Ghana Card Project	-	496,908,950	-	496,908,950		
Office of the Chief of Staff	-	148,500	-	148,500		
State Interest and Governance Authority	-	365,040	-	365,040		
Internal Audit Agency	-	4,118,110	-	4,118,110		
Government Communications	-	35,701,696	8,760,114	44,461,810		
Ghana Broadcasting Corporation	-	35,040,456	8,760,114	43,800,570		
Ghana News Agency	-	523,410	-	523,410		
Information Service Department	-	137,830	-	137,830		
Office of the Head of Civil Service	-	9,722,992	765,888	10,488,880		
Civil Service Training Centre	-	3,191,780	-	3,191,780		
Government Secretarial School	-	2,135,816	533,954	2,669,770		
Institute of Technical Supervision	-	307,240	-	307,240		
Public Records & Archives Admin. Dept.	-	3,865,846	231,934	4,097,780		
Management Services Department	-	222,310	-	222,310		
Public Services Commission	-	69,250	-	69,250		
Public Services Commission		69,250		69,250		
Electoral Commission	-	453,770	-	453,770		
Electoral Commission		453,770		453,770		
Ministry of Foreign Affairs	323,656	361,861,730	163,864,460	526,049,846		
Foreign Affairs and Regional Integration (Finance				•		
Bureau)	-	948,871	524,989	1,473,859		
Accra International Conference Center	323,656	7,767,743	-	8,091,399		
Passport Office	-	295,221,649	163,339,471	458,561,120		
Missions	-	57,923,468	-	57,923,468		
Ministry of Finance	-	247,439,417	17,972,913	265,412,330		
Controller and Accountant General's Department				· ·		
(CAGD)	-	31,823,638	13,638,702	45,462,340		
General Administration and Finance	-	209,752,810	-	209,752,810		
Ghana Statistical Service	-	46,660	-	46,660		
Institute of Accountancy Training	-	300,040	-	300,040		
Public Procurement Authority	-	5,516,269	4,334,211	9,850,480		
Ghana Revenue Authority	-	448,024,410	-	448,024,410		
Ghana Revenue Authority		448,024,410		448,024,410		
Independent Tax Appeals Board	-	370,500	-	370,500		
Independent Tax Appeals Board		370,500		370,500		
Securities and Exchange Commission	43,518,947	25,195,180	7,634,903	76,349,030		
Securities and Exchange Commission	43,518,947	25,195,180	7,634,903	76,349,030		
Ministry of Local Government, Chieftaincy,						
and Religious Affairs	5,760,000	23,554,650	144,000	29,458,650		
Births and Deaths Registry	-	8,997,400	-	8,997,400		
Dept. of Parks and Gardens	-	494,200	-	494,200		
Institute of Local Government Studies	5,760,000	7,920,000	144,000	13,824,000		
Land Use and Spatial Planning	-	6,143,050	-	6,143,050		

MDAS	Employee	Coods and		
Sector/Ministry/Department/Agency	Employee Compensation	Goods and Services	CAPEX	Grand Total
ECONOMIC SECTOR	834,393,900	1,613,497,508	785,313,069	3,233,204,477
Ministry of Food and Agriculture	_	27,021,514	8,363,326	35,384,839
Animal Production Department	-	547,990	-	547,990
Grains and Legumes Development Board	-	552,441	138,110	690,551
Human Resource Dev. & Management	-	10,139,657	2,590,533	12,730,190
HRDMD (HQ)	-	288,050	-	288,050
Adidome Farm Institute	-	1,425,600	356,400	1,782,000
Animal Health and Production	-	2,837,916	896,184	3,734,100
Asuansi Farm Institute	-	94,248	10,472	104,720
Damongo Agric College	-	114,600	-	114,600
Ejura Agric College	-	1,610,110	-	1,610,110
Kwadaso Agric College	-	2,844,593	1,327,477	4,172,070
Ohawu Agric College	-	618,000	· · · ·	618,000
Wenchi Farm Institute	-	306,540	-	306,540
Plant Protection and Regulatory Service Directorate	-	1,584,660	679,140	2,263,800
Veterinary Services Department	-	6,321,198	1,580,300	7,901,498
Tree Crops Development Authority	-	7,875,567	3,375,243	11,250,810
Min. of Fisheries & Aquaculture				
Devevelopment	-	62,680,173	71,340,293	134,020,467
Fisheries Commission	-	53,132,116	35,421,411	88,553,527
National Premix Fuel Secretariat	-	9,548,057	35,918,883	45,466,940
Ministry of Lands and Natural Resources	293,450,537	761,992,769	260,739,756	1,316,183,061
Forestry Commission:	-	294,174,310	37,820,160	331,994,470
Corporate Head Office	-	52,787,288	13,196,822	65,984,110
Forestry Services Division	-	165,039,223	12,422,307	177,461,530
Timber Industry Development Division	-	56,884,525	10,038,446	66,922,970
Wild Life Division	-	19,463,274	2,162,586	21,625,860
Ghana Geological Survey Authority	-	2,166,119	4,022,791	6,188,910
Ghana Integrated Alliumium Dev. Cooperation	-	4,538,351	-	4,538,351
Ghana School of Survey and Mapping	-	1,685,340	1,123,560	2,808,900
Lands Commission	-	84,313,320	45,399,480	129,712,800
Minerals Commission	293,450,537	341,037,111	158,621,912	793,109,560
Office of the Administrator of Stool Lands	-	32,087,657	13,751,853	45,839,510
Ghana Integrated Iron and Steel Development				
Corporation	-	1,990,560	-	1,990,560
Ministry of Trade, Agribusiness and				
Industry	68,083,100	209,472,460	98,815,180	376,370,740
Ghana Export Promotion Authority	-	580,800	-	580,800
Ghana Enterprises Agency	-	1,286,326	111,854	1,398,180
Ghana Free Zones Authority	67,544,762	101,317,142	42,215,476	211,077,380
Ghana Standards Authority	538,338	80,427,751	53,618,501	134,584,590
GRATIS Foundation	-	7,123,500	791,500	7,915,000
Ministry of Trade and Industry(HQ)	-	18,700,641	2,077,849	20,778,490
Ghana International Trade Commission	-	36,300	-	36,300

MDAS	Employee	Goods and		
Sector/Ministry/Department/Agency	Compensation	Services	CAPEX	Grand Total
ECONOMIC SECTOR	834,393,900	1,613,497,508	785,313,069	3,233,204,477
Min. of Tourism, Culture and Creative Arts	-	31,226,568	9,552,989	40,779,557
Abibigroma Theatre Company	-	40,887	17,523	58,410
Bureau of Ghana Languages	-	110,220	73,480	183,700
Folklore Board	-	66,528	44,352	110,880
Ghana Dance Ensemble	-	277,472	69,368	346,840
Ghana Museums & Monuments Board	-	2,105,812	1,867,418	3,973,230
Ghana Tourism Authorithy	-	19,365,018	6,455,007	25,820,025
Hotel, Catering & Tourism Training				
Institute(HOTCATT)	-	264,000	-	264,000
Kwame Nkrumah Memorial Park	-	5,422,330	-	5,422,330
National Commission on Culture	-	478,814	205,206	684,020
National Film Authority	-	164,736	109,824	274,560
National Symphony Orchestra	-	322,152	80,538	402,690
National Theatre	-	2,311,080	577,770	2,888,850
W.E.B. Du Bois Memorial Centre	-	297,519	52,503	350,022
Min. of Env., Science, Tech.& Innovation	149,759,999	198,045,168	93,928,623	441,733,790
Biotech. and Nuclear Agric. Res. Institute	-	1,356,950	581,550	1,938,500
Council for Scientific and Industrial Research	-	61,202,080	15,300,520	76,502,600
Environmental Protection Agency	149,759,999	99,840,001	62,400,000	312,000,000
Ghana Atomic Energy Commission	-	15,611,141	6,690,489	22,301,630
Ghana Space Science and Technology Institute				
(GSSTI)	-	708,302	303,558	1,011,860
National Biosafety Authority	-	760,792	190,198	950,990
National Nuclear Research Institute	-	2,123,070	1,415,380	3,538,450
Nuclear Regulatory Authority	-	7,685,300	3,293,700	10,979,000
Radiation Protection Institute	-	4,560,962	1,954,698	6,515,660
Radiological and Medical Sciences Research				
Institute (RAMSRI)	-	465,633	199,557	665,190
School of Nuclear and Allied Sciences (SNAS)	-	2,022,643	866,847	2,889,490
Nuclear Power Institute	-	17,150	7,350	24,500
E-Waste Fund	-	1,691,144	724,776	2,415,920
Ministry of Energy and Green Transition	323,100,264	323,058,857	242,572,902	888,732,023
Energy Commission	50,677,853	58,679,618	24,005,299	133,362,770
National Petroleum Authority	154,276,614	179,989,383	179,989,383	514,255,381
Petroleum Commission	118,145,797	84,389,855	38,578,219	241,113,871

Sector/Ministry/Department/Agency	Employee Compensation	Goods and Services	САРЕХ	Grand Total
INFRASTRUCTURE	575,050,419	963,154,534	501,222,160	2,039,427,113
Ministry of Works, Housing and Water				
Resources	_	97,739,820	25,826,230	123,566,050
Architect Registration Council	-	659,880	-	659,880
Department of Rural Housing	-	43,470	-	43,470
Engineering Council	-	187,159	80,211	267,370
Ministry of Works & Housing (Hq'ters)**	-	2,016,540	-	2,016,540
Public Servants Housing Loans Scheme Board	-	874,225	-	874,225
Public Works Department	-	249,175	-	249,175
Rent Control Department	-	181,500	-	181,500
Real Estate Agency Council	-	41,380	-	41,380
Ghana Hydrological Service Authority	-	83,720	-	83,720
Community Water and Sanitation Agency		79,988,944	19,997,236	99,986,180
Water Resources Commission		13,413,827	5,748,783	19,162,610
Ministry of Roads and Highways	-	73,583,746	5,963,657	79,547,403
Department of Feeder Roads	-	108,900	-	108,900
Department of Urban Roads	-	294,690	-	294,690
Ghana Highway Authority	-	8,945,486	5,963,657	14,909,143
Axle Load	-	61,242,970	-	61,242,970
Ministry of Roads and Highways(HQ)	-	2,991,700	-	2,991,700
Ministry of Communication, Digital				
Technology, and Innovations	4,307,121	66,330,912	70,951,318	141,589,351
Cyber Security Authority	-	3,807,144	2,538,096	6,345,240
Data Protection Commission	4,307,121	3,349,983	1,914,276	9,571,380
Ghana Meteorological Agency	-	43,228,714	63,114,986	106,343,700
Ghana-India Kofi Annan Centre of Excellence	-	998,160	665, <del>44</del> 0	1,663,600
National Information Technology Agency (NITA)	-	10,874,080	2,718,520	13,592,600
Postal and Courier Services Regulatory				
Commission	-	1,583,990	-	1,583,990
Ghana Investment Fund for Electronic				
Communications (GIFEC)	-	2,488,841	-	2,488,841
National Communications Authority	218,581,937	185,299,199	109,646,243	513,527,380
National Communications Authority	218,581,937	185,299,199	109,646,243	513,527,380
Ministry of Transport	145,331,176	285,110,296	61,321,508	491,762,980
Ministry of Transport (HQ)	-	456,000	-	456,000
Driver and Vehicle Licensing Authority	145,331,176	250,839,574	47,666,220	443,836,970
National Road Safety Authority	-	29,129,002	12,483,858	41,612,860
Ghana Railway Development Authority		4,685,720	1,171,430	5,857,150
Ghana Maritime Authority	206,830,185	255,090,561	227,513,204	689,433,950
Ghana Maritime Authority	206,830,185	255,090,561	227,513,204	689,433,950

MDAS				
Sector/Ministry/Department/Agency	Employee	Goods and	CADEV	Crand Total
SOCIAL SECTOR	Compensation 2,102,174,686	Services 7,714,756,692	CAPEX 2,536,734,804	Grand Total 12,353,666,183
Ministry of Education	761,846,603	2,074,350,778	1,273,655,660	4,109,853,042
GES and Others:	1,185,816	223,268,795	24,191,440	248,646,051
Centre for National Distance Learning and Open	1/105/010	223/200/133	21/232/110	210/010/032
Schooling	-	2,940,000	_	2,940,000
Commission for Technical and Vocational				
Education and Training	-	69,520,322	7,724,480	77,244,803
Encyclopedia Afrikana	-	58,095	-	58,095
Ghana Academy of Arts and Science	-	1,480,707	-	1,480,707
Ghana Book Devt. Council	-	1,372,162	-	1,372,162
Ghana Education Service	427,021	40,567,013	1,708,083	42,702,118
Ghana Library Authority	-	950,720	-	950,720
Ghana Science Association	-	828,410	-	828,410
National Schools Inspectorate Authority	-	16,937,984	2,522,016	19,460,000
West African Examination Council (National)	-	7,607,047	1,901,762	9,508,808
National Teaching Council	758,794	81,006,334	10,335,099	92,100,228
Ghana TVET Service	-	29,270,871	4,373,808	33,644,679
Ghana TVET Service - Headquarters	-	4,770,720	712,866	5,483,586
Ghana TVET Service - Training Institutes	-	24,500,151	3,660,942	28,161,093
Universities:	630,249,886	1,194,353,238	1,028,154,479	2,852,757,602
	, ,			
Akenten Appiah-Menka University of Skills Training				
and Entrepreneurial Development(AMMUSTED)	13,686,491	41,059,474	43,014,687	97,760,652
C. K. Tedam University of Tech. and Applied				
Sciences	2,348,001	11,740,007	9,046,711	23,134,720
Ghana CommunicationTechnology University	5,777,083	37,180,226	42,038,641	84,995,950
Kwame Nkrumah University of Science and				
Technology	379,000,225	147,388,977	176,866,772	703,255,974
S. D. Dombo University of Bus. and Int. Devt.	14 002 520	22 220 244	0.225.606	46 670 420
Studies	14,003,528	23,339,214	9,335,686	46,678,428
University for Development Studies	26,476,714	55,895,285	64,656,135	147,028,134
University of Cape Coast	16,807,060	196,082,370	184,317,428	397,206,858
University of Education, Winneba	55,509,454	164,848,155	80,291,116	300,648,725
University of Energy and Natural Resources	3,871,482	25,441,168	25,994,237	55,306,888
University of Environment and Sustainable Devt.	1,930,286	7,202,735	517,723	9,650,744
University of Ghana	93,022,216	282,167,387	99,223,697	474,413,300
University of Health and Allied Sciences	4,266,908	46,897,545	25,755,209	76,919,661
University of Mines and Technology	9,450,753	48,938,532	21,789,681	80,178,966
University of Professional Studies	4,099,684	55,638,567	233,681,982	293,420,233
University of Media, Arts and Communications		E0 E33 E0E	11 624 775	C2 1E0 270
(UniMAC)	105 604 125	50,533,595	11,624,775	62,158,370
Technical Universities	105,604,125	362,026,396	130,947,079	598,577,600
Accra Technical University	8,835,542	90,414,873	26,717,595	125,968,010
Bolgatanga Technical University	4,791,313	8,421,095	1,306,722	14,519,130
Cape Coast Technical University	3,952,083	32,494,908	7,311,354	43,758,345
Ho Technical University	7,422,037	31,079,779	7,885,914	46,387,729
Koforidua Technical University	11,254,072	32,690,398	9,646,347	53,590,817
Kumasi Technical University	16,495,806	38,012,076	17,213,015	71,720,897
Sunyani Technical University	12,396,726	30,569,937	21,937,662	64,904,324
Takoradi Technical University	18,949,492	52,865,345	19,222,933	91,037,770
Tamale Technical University	18,705,857	41,042,386	19,005,782	78,754,025
Dr. Hilla Limann Technical University	2,801,198	4,435,600	699,755	7,936,552
Colleges of Education	24,806,776	230,381,185	70,967,299	326,155,260
Ghana Tertiary Education Commission	-	35,050,295	15,021,555	50,071,850

MDAS				
Sector/Ministry/Department/Agency	Employee	Goods and		
	Compensation	Services	CAPEX	Grand Total
SOCIAL SECTOR	2,102,174,686	7,714,756,692	2,536,734,804	12,353,666,183
Ministry of Labour, Jobs, and Employment	-	8,622,339	973,794	9,596,133
Department of Co-operatives	-	421,932	-	421,932
Department of Factories Inspectorate	-	2,320,313	100 570	2,320,313
Labour Department	-	977,209	108,579	1,085,788
Management Dev.& Productivity Institute (MDPI)	-	4,902,885	865,215	5,768,100
National Pension Regulatory Authority	141,894,274	127,120,778	75,585,328	344,600,380
National Pension Regulatory Authority	141,894,274	127,120,778	75,585,328	344,600,380
Ministry of Youth Development and				
Empowerment	_	12,961,122	8,623,561	21,584,683
National Youth Authority		25,781	0,023,301	25,781
National Service Authority	_	12,935,341	8,623,561	21,558,901
			0,023,501	
Ministry of Sports and Recreation	-	5,330,919	-	5,330,919
National Sports Authority		5,330,919		5,330,919
Ministry of Health	1,122,677,402	5,308,049,053	1,177,896,463	7,608,622,918
Ministry of Health (HQ)	-	24,558,702	-	24,558,702
Ghana Health Service (Health Facilities)	398,826,545	1,537,073,269	54,060,522	1,989,960,336
Teaching Hospitals:	199,503,299	1,249,931,462	194,226,907	1,643,661,668
Cape Coast Teaching Hospital	7,854,546	80,509,101	9,818,183	98,181,830
Ho Teaching Hospital	13,596,371	63,449,732	13,596,371	90,642,474
Komfo Anokye Teaching Hospital	40,295,662	195,721,787	51,808,708	287,826,157
Korlebu Teaching Hospital:	36,326,247	439,486,596	22,099,968	497,912,811
Korle-Bu Teaching Hospital (Main)	23,774,095	356,611,426	15,849,397	396,234,918
Ghana Radiotherapy	4,283,811	26,623,032	541,057	31,447,900
National Cardiothoracic Centre	6,169,984	46,555,330	3,365,446	56,090,759
Plastic and Burn Units	1,810,976	8,649,705	1,923,934	12,384,615
Ghana Institute of Clinical Genetics	287,382	1,047,103	420,134	1,754,619
National Blood Bank	3,213,236	16,066,182	2,142,158	21,421,576
Tamale Teaching Hospital	11,238,509	54,631,639	12,175,051	78,045,199
Sunyani Teaching Hospital	16,873,855	75,247,182	10,144,766	102,265,802
University of Ghana Medical Centre	70,104,873	324,819,244	72,441,702	467,365,818
Regulatory Agencies:	153,999,919	346,753,920	151,046,565	651,800,404
Food and Drugs Authority	131,280,361	218,800,601	87,520,241	437,601,203
Ghana College of Pharmacists	1,089,001	2,180,119	1,139,933	4,409,053
Ghana Psychology Council	351,891	1,894,795	460,164	2,706,850
Health Facilities Regulatory Agency	2,116,620	9,172,020	2,822,160	14,110,800
Medical and Dental Council	3,105,091	21,735,634	6,210,181	31,050,906
Nursing and Midwifery Council of Ghana(NMwCG)	6,388,388	50,194,474	34,679,819	91,262,681
Pharmacy Council	6,152,770	29,343,981	11,832,250	47,329,002
Allied Health Professional Council	2,657,456	12,264,949	4,974,135	19,896,539
Traditional Medicine Practice Council	858,342	1,167,346	1,407,682	3,433,370
Subvented Agencies:	33,779,750	90,583,832	22,235,641	146,599,223
Centre for Scientific Research into Plant Medicine	7,798,648	71,261,631	6,685,891	85,746,170
College of Nurses and Midwives	2,068,280	14,477,962	4,136,560	20,682,802
Ghana College of Physicians and Surgeons	23,850,181	2,991,817	11,371,429	38,213,427
Mortuaries And Funeral Facilities Agency	_3,000,101	1,434,823	,,	1,434,823
St John Ambulance	62,640	417,600	41,760	522,000
Psychiatric Hospitals:	8,522,833	32,206,403	4,428,001	45,157,237
Accra Psychiatric Hospital	2,274,450	11,372,249	1,516,300	15,162,999
Ankaful Hospital	2,068,385	6,204,162	821,703	9,094,250
Pantang Hospital	4,179,998	14,629,992	2,089,999	20,899,988
Others	328,045,057	2,026,941,464	751,898,827	3,106,885,348
Ahmadiyya Muslim Health Service Ghana	5,723,577	29,435,541	5,723,577	40,882,696
Christian Health Associations of Ghana (CHAG)	198,010,111	1,031,092,673	204,122,601	1,433,225,385
Health Training Institutions	124,311,368	966,413,250	542,052,648	1,632,777,266
			372,032,070	
National Health Insurance Authority	75,756,407	176,764,950	-	252,521,357
National Health Insurance Authority (NHIA)	75,756,407	176,764,950	-	252,521,357
Min. of Gender, Children and Social				
Protection	-	1,556,752	-	1,556,752
Central Adoption Authority	-	420,210	-	420,210
Department of Social Welfare	-	1,044,026	-	1,044,026
Efua Sutherland Children's Park	_	92,516	_	92,516

Sector/Ministry/Department/Agency	Employee Compensation	Goods and Services	CAPEX	Grand Total
PUBLIC SAFETY SECTOR	62,733,088	645,122,249	105,624,260	820,847,855
Min. of Justice and Attorney General's Dept.	23,050,548	163,187,822	87,644,299	273,882,668
Council for Law Reporting	-	390,323	43,369	433,693
General Legal Council (Ghana School of Law)	23,050,548	28,474,206	16,270,975	67,795,728
Independent Examination Committee		8,249,165		8,249,165
Office of the Copyright Administrator	-	205,699	72,273	277,972
Registrar General's Department	-	6,890,400	4,593,600	11,484,000
Office of the Registrar of Companies	-	118,978,028	66,664,082	185,642,110
Legal Aid Commission	-	132,846	-	132,846
Legal Aid Commission		132,846		132,846
Ministry of Defence	-	54,181,970	-	54,181,970
37 Military Hospital		46,265,210		46,265,210
Army		1,124,550		1,124,550
Air Force		3,396,000		3,396,000
Navy		3,396,210		3,396,210
Judicial Service	20,221,817	23,110,648	14,444,155	57,776,620
Judicial Service	20,221,817	23,110,648	14,444,155	57,776,620
Ministry of Interior	19,460,723	404,508,964	10,904,064	434,873,752
Criminal Investigations Department	-	4,130,613	-	4,130,613
Gaming Commission	19,460,723	32,164,251	3,535,806	55,160,780
Ghana Immigration Service	-	322,330,480	-	322,330,480
Ghana National Fire Service	-	1,877,893	-	1,877,893
Ghana Prisons Service	-	587,470	-	587,470
Interior Headquarters	-	14,508,870	-	14,508,870
Narcotics Control Board	-	1,092,960	-	1,092,960
Ghana Police Service (HQ/MTTD)		543,070		543,070
Police Hospital	-	16,220,970	-	16,220,970
National Identification Authority	-	11,052,387	7,368,258	18,420,646
GRAND TOTAL	3,623,954,696	12,642,720,687	4,130,786,861	20,404,830,503

Breakdown by MDAS					
Sector/Ministry/Department/Agency	Employee Compensation	Goods and Services	САРЕХ	Grand Total	
ADMINISTRATION SECTOR	51,763,295	1,856,553,449	222,836,524	2,131,153,268	
Office of Government Machinery	-	642,123,677	11,871,532	653,995,209	
Ghana Investment Promotion Centre	-	53,509,509	2,816,290	56,325,799	
Ghana Card Project	-	546,599,850	-	546,599,850	
Office of the Chief of Staff	-	168,300	-	168,300	
State Interest and Governance Authority	-	372,060	-	372,060	
Internal Audit Agency	-	4,529,930	-	4,529,930	
Government Communications	-	36,944,028	9,055,242	45,999,270	
Ghana Broadcasting Corporation	-	36,220,968	9,055,242	45,276,210	
Ghana News Agency	-	577,330	-	577,330	
Information Service Department	-	145,730	-	145,730	
Office of the Head of Civil Service	-	11,015,752	1,021,308	12,037,060	
Civil Service Training Centre	-	3,358,790	-	3,358,790	
Government Secretarial School	-	3,136,544	784,136	3,920,680	
Institute of Technical Supervision	-	340,240	-	340,240	
Public Records & Archives Admin. Dept.	-	3,953,138	237,172	4,190,310	
Management Services Department	-	227,040	· <u>-</u>	227,040	
Public Services Commission	-	72,710	-	72,710	
Public Services Commission		72,710		72,710	
Electoral Commission	-	6,891,470	-	6,891,470	
Electoral Commission		6,891,470		6,891,470	
Ministry of Foreign Affairs	333,315	392,972,865	180,218,969	573,525,149	
Foreign Affairs and Regional Integration (Finance					
Bureau)	-	989,577	547,511	1,537,088	
Accra International Conference Center	333,315	7,999,548	-	8,332,863	
Passport Office	-	324,740,272	179,671,458	504,411,730	
Missions	-	59,243,468	-	59,243,468	
Ministry of Finance	-	256,284,996	21,741,744	278,026,740	
Controller and Accountant General's Department					
(CAGD)	-	37,415,238	16,035,102	53,450,340	
General Administration and Finance	-	211,240,450	-	211,240,450	
Ghana Statistical Service	-	45,660	-	45,660	
Institute of Accountancy Training	-	320,650	-	320,650	
Public Procurement Authority	-	7,262,998	5,706,642	12,969,640	
Ghana Revenue Authority	-	492,826,860	-	492,826,860	
Ghana Revenue Authority		492,826,860		492,826,860	
Independent Tax Appeals Board	-	454,500	-	454,500	
Independent Tax Appeals Board		454,500		454,500	
Securities and Exchange Commission	44,517,980	25,773,568	7,810,172	78,101,720	
Securities and Exchange Commission	44,517,980	25,773,568	7,810,172	78,101,720	
Ministry of Local Government, Chieftaincy,					
and Religious Affairs	6,912,000	28,137,050	172,800	35,221,850	
Births and Deaths Registry	-	10,249,990	-	10,249,990	
Dept. of Parks and Gardens	-	813,920	-	813,920	
Institute of Local Government Studies	6,912,000	9,504,000	172,800	16,588,800	
Land Use and Spatial Planning	-	7,569,140	-	7,569,140	

MDAS				
Sector/Ministry/Department/Agency	Employee Compensation	Goods and Services	CAPEX	Grand Total
ECONOMIC SECTOR	624,224,814	1,885,869,717	875,008,941	3,385,103,472
Ministry of Food and Agriculture	-	29,880,647	8,787,749	38,668,395
Animal Production Department	-	602,790		602,790
Grains and Legumes Development Board	-	663,321	165,830	829,151
Human Resource Dev. & Management Directorate:	-	10,847,871	2,775,619	13,623,490
HRDMD (HQ)	-	302,000	-	302,000
Adidome Farm Institute	-	1,458,496	364,624	1,823,120
Animal Health and Production	-	2,974,260	939,240	3,913,500
Asuansi Farm Institute	-	103,797	11,533	115,330
Damongo Agric College	-	129,200	-	129,200
Ejura Agric College	-	1,690,610	-	1,690,610
Kwadaso Agric College	-	3,129,048	1,460,222	4,589,270
Ohawu Agric College	-	679,000	-	679,000
Wenchi Farm Institute	-	381,460	-	381,460
Plant Protection and Regulatory Service Directorate	-	1,770,692	758,868	2,529,560
Veterinary Services Department	-	9,900,720	2,475,180	12,375,900
Tree Crops Development Authority	-	6,095,253	2,612,251	8,707,504
Min. of Fisheries & Aquaculture				
Devevelopment	_	65,301,572	77,520,925	142,822,497
Fisheries Commission	-	54,321,304	36,214,203	90,535,507
National Premix Fuel Secretariat	-	10,980,268	41,306,722	52,286,990
Ministry of Lands and Natural Resources	53,480,699	977,562,328	322,321,092	1,353,364,119
Forestry Commission:	-	269,185,172	36,703,224	305,888,396
Corporate Head Office	_	55,426,568	13,856,642	69,283,210
Forestry Services Division	-	130,647,735	9,833,700	140,481,436
Timber Industry Development Division	_			
•		57,808,611	10.201.520	68.010.130
Wild Life Division	-	57,808,611 25.302.258	10,201,520 2.811.362	68,010,130 28.113.620
Wild Life Division Ghana Geological Survey Authority		25,302,258	2,811,362	28,113,620
Ghana Geological Survey Authority	-	25,302,258 2,579,063		28,113,620 7,368,750
Ghana Geological Survey Authority Ghana Integrated Alliumium Dev. Cooperation	-	25,302,258 2,579,063 5,871,551	2,811,362 4,789,687	28,113,620 7,368,750 5,871,551
Ghana Geological Survey Authority Ghana Integrated Alliumium Dev. Cooperation Ghana School of Survey and Mapping	-	25,302,258 2,579,063 5,871,551 1,378,357	2,811,362 4,789,687 - 918,905	28,113,620 7,368,750 5,871,551 2,297,262
Ghana Geological Survey Authority Ghana Integrated Alliumium Dev. Cooperation	- - - -	25,302,258 2,579,063 5,871,551 1,378,357 2,393,911	2,811,362 4,789,687 - 918,905 1,289,029	28,113,620 7,368,750 5,871,551 2,297,262 3,682,940
Ghana Geological Survey Authority Ghana Integrated Alliumium Dev. Cooperation Ghana School of Survey and Mapping Lands Commission	- - -	25,302,258 2,579,063 5,871,551 1,378,357 2,393,911 62,153,245	2,811,362 4,789,687 - 918,905 1,289,029 28,908,486	28,113,620 7,368,750 5,871,551 2,297,262 3,682,940 144,542,430
Ghana Geological Survey Authority Ghana Integrated Alliumium Dev. Cooperation Ghana School of Survey and Mapping Lands Commission Minerals Commission Office of the Administrator of Stool Lands	- - - -	25,302,258 2,579,063 5,871,551 1,378,357 2,393,911	2,811,362 4,789,687 - 918,905 1,289,029	28,113,620 7,368,750 5,871,551 2,297,262 3,682,940
Ghana Geological Survey Authority Ghana Integrated Alliumium Dev. Cooperation Ghana School of Survey and Mapping Lands Commission Minerals Commission	- - - -	25,302,258 2,579,063 5,871,551 1,378,357 2,393,911 62,153,245	2,811,362 4,789,687 - 918,905 1,289,029 28,908,486	28,113,620 7,368,750 5,871,551 2,297,262 3,682,940 144,542,430
Ghana Geological Survey Authority Ghana Integrated Alliumium Dev. Cooperation Ghana School of Survey and Mapping Lands Commission Minerals Commission Office of the Administrator of Stool Lands Ghana Integrated Iron and Steel Development	- - - -	25,302,258 2,579,063 5,871,551 1,378,357 2,393,911 62,153,245 582,660,778	2,811,362 4,789,687 - 918,905 1,289,029 28,908,486	28,113,620 7,368,750 5,871,551 2,297,262 3,682,940 144,542,430 832,372,540
Ghana Geological Survey Authority Ghana Integrated Alliumium Dev. Cooperation Ghana School of Survey and Mapping Lands Commission Minerals Commission Office of the Administrator of Stool Lands Ghana Integrated Iron and Steel Development	- - - - 53,480,699 -	25,302,258 2,579,063 5,871,551 1,378,357 2,393,911 62,153,245 582,660,778 51,340,250	2,811,362 4,789,687 - 918,905 1,289,029 28,908,486 249,711,762	28,113,620 7,368,750 5,871,551 2,297,262 3,682,940 144,542,430 832,372,540 51,340,250
Ghana Geological Survey Authority Ghana Integrated Alliumium Dev. Cooperation Ghana School of Survey and Mapping Lands Commission Minerals Commission Office of the Administrator of Stool Lands Ghana Integrated Iron and Steel Development Corporation  Ministry of Trade, Agribusiness and Industry	- - - - 53,480,699 - - - 75,889,720	25,302,258 2,579,063 5,871,551 1,378,357 2,393,911 62,153,245 582,660,778 51,340,250	2,811,362 4,789,687 - 918,905 1,289,029 28,908,486	28,113,620 7,368,750 5,871,551 2,297,262 3,682,940 144,542,430 832,372,540 51,340,250
Ghana Geological Survey Authority Ghana Integrated Alliumium Dev. Cooperation Ghana School of Survey and Mapping Lands Commission Minerals Commission Office of the Administrator of Stool Lands Ghana Integrated Iron and Steel Development Corporation  Ministry of Trade, Agribusiness and Industry Ghana Export Promotion Authority	- - - - 53,480,699 -	25,302,258 2,579,063 5,871,551 1,378,357 2,393,911 62,153,245 582,660,778 51,340,250 227,632,314 594,000	2,811,362 4,789,687 - 918,905 1,289,029 28,908,486 249,711,762 - 106,972,715	28,113,620 7,368,750 5,871,551 2,297,262 3,682,940 144,542,430 832,372,540 51,340,250 410,494,750 594,000
Ghana Geological Survey Authority Ghana Integrated Alliumium Dev. Cooperation Ghana School of Survey and Mapping Lands Commission Minerals Commission Office of the Administrator of Stool Lands Ghana Integrated Iron and Steel Development Corporation  Ministry of Trade, Agribusiness and Industry Ghana Export Promotion Authority Ghana Enterprises Agency	- - - 53,480,699 - - - <b>75,889,720</b>	25,302,258 2,579,063 5,871,551 1,378,357 2,393,911 62,153,245 582,660,778 51,340,250 227,632,314 594,000 1,301,248	2,811,362 4,789,687 - 918,905 1,289,029 28,908,486 249,711,762 - 106,972,715 - 113,152	28,113,620 7,368,750 5,871,551 2,297,262 3,682,940 144,542,430 832,372,540 51,340,250 410,494,750 594,000 1,414,400
Ghana Geological Survey Authority Ghana Integrated Alliumium Dev. Cooperation Ghana School of Survey and Mapping Lands Commission Minerals Commission Office of the Administrator of Stool Lands Ghana Integrated Iron and Steel Development Corporation  Ministry of Trade, Agribusiness and Industry Ghana Export Promotion Authority Ghana Enterprises Agency Ghana Free Zones Authority	- - - 53,480,699 - - - <b>75,889,720</b> - - - 75,320,320	25,302,258 2,579,063 5,871,551 1,378,357 2,393,911 62,153,245 582,660,778 51,340,250 227,632,314 594,000 1,301,248 112,980,480	2,811,362 4,789,687 - 918,905 1,289,029 28,908,486 249,711,762 - 106,972,715 - 113,152 47,075,200	28,113,620 7,368,750 5,871,551 2,297,262 3,682,940 144,542,430 832,372,540 51,340,250 410,494,750 594,000 1,414,400 235,376,000
Ghana Geological Survey Authority Ghana Integrated Alliumium Dev. Cooperation Ghana School of Survey and Mapping Lands Commission Minerals Commission Office of the Administrator of Stool Lands Ghana Integrated Iron and Steel Development Corporation  Ministry of Trade, Agribusiness and Industry Ghana Export Promotion Authority Ghana Enterprises Agency Ghana Free Zones Authority Ghana Standards Authority	- - - 53,480,699 - - - <b>75,889,720</b>	25,302,258 2,579,063 5,871,551 1,378,357 2,393,911 62,153,245 582,660,778 51,340,250 227,632,314 594,000 1,301,248 112,980,480 85,068,455	2,811,362 4,789,687 - 918,905 1,289,029 28,908,486 249,711,762 - - 106,972,715 - 113,152 47,075,200 56,712,304	28,113,620 7,368,750 5,871,551 2,297,262 3,682,940 144,542,430 832,372,540 51,340,250 410,494,750 594,000 1,414,400 235,376,000 142,350,160
Ghana Geological Survey Authority Ghana Integrated Alliumium Dev. Cooperation Ghana School of Survey and Mapping Lands Commission Minerals Commission Office of the Administrator of Stool Lands Ghana Integrated Iron and Steel Development Corporation  Ministry of Trade, Agribusiness and Industry Ghana Export Promotion Authority Ghana Enterprises Agency Ghana Free Zones Authority Ghana Standards Authority GRATIS Foundation	- - - 53,480,699 - - - <b>75,889,720</b> - - - 75,320,320	25,302,258 2,579,063 5,871,551 1,378,357 2,393,911 62,153,245 582,660,778 51,340,250 227,632,314 594,000 1,301,248 112,980,480 85,068,455 7,452,270	2,811,362 4,789,687 - 918,905 1,289,029 28,908,486 249,711,762 - - 106,972,715 - 113,152 47,075,200 56,712,304 828,030	28,113,620 7,368,750 5,871,551 2,297,262 3,682,940 144,542,430 832,372,540 51,340,250 410,494,750 594,000 1,414,400 235,376,000 142,350,160 8,280,300
Ghana Geological Survey Authority Ghana Integrated Alliumium Dev. Cooperation Ghana School of Survey and Mapping Lands Commission Minerals Commission Office of the Administrator of Stool Lands Ghana Integrated Iron and Steel Development Corporation  Ministry of Trade, Agribusiness and Industry Ghana Export Promotion Authority Ghana Enterprises Agency Ghana Free Zones Authority Ghana Standards Authority	- - - 53,480,699 - - - <b>75,889,720</b> - - - - 75,320,320 569,400	25,302,258 2,579,063 5,871,551 1,378,357 2,393,911 62,153,245 582,660,778 51,340,250 227,632,314 594,000 1,301,248 112,980,480 85,068,455	2,811,362 4,789,687 - 918,905 1,289,029 28,908,486 249,711,762 - - 106,972,715 - 113,152 47,075,200 56,712,304	28,113,620 7,368,750 5,871,551 2,297,262 3,682,940 144,542,430 832,372,540 51,340,250 410,494,750 594,000 1,414,400 235,376,000 142,350,160

Sector/Ministry/Department/Agency	Employee	Goods and		
Sector / Pinnistry / Department, Agency	Compensation	Services	CAPEX	Grand Total
ECONOMIC SECTOR	624,224,814	1,885,869,717	875,008,941	3,385,103,472
Min. of Tourism, Culture and Creative Arts	-	33,390,890	10,393,774	43,784,664
Abibigroma Theatre Company	-	58,740		58,740
Bureau of Ghana Languages	-	139,092	92,728	231,820
Folklore Board	-	71,280	47,520	118,800
Ghana Dance Ensemble	-	314,472	78,618	393,090
Ghana Museums & Monuments Board	-	2,535,510	2,248,470	4,783,980
Ghana Tourism Authorithy	-	20,389,668	6,796,557	27,186,225
Hotel, Catering & Tourism Training				
Institute(HOTCATT)	-	297,000	-	297,000
Kwame Nkrumah Memorial Park	-	5,693,460	-	5,693,460
National Commission on Culture	-	488,992	209,568	698,560
National Film Authority	-	222,552	148,368	370,920
National Symphony Orchestra	-	323,968	80,992	404,960
National Theatre	-	2,542,184	635,546	3,177,730
W.E.B. Du Bois Memorial Centre	-	313,972	55,407	369,379
Min. of Env., Science, Tech.& Innovation	155,999,999	214,945,658	99,785,873	470,731,530
Biotech. and Nuclear Agric. Res. Institute	-	1,446,480	619,920	2,066,400
Council for Scientific and Industrial Research	-	71,443,248	17,860,812	89,304,060
Environmental Protection Agency	155,999,999	104,000,001	65,000,000	325,000,000
Ghana Atomic Energy Commission	-	1,890,994	810,426	2,701,420
Ghana Space Science and Technology Institute				
(GSSTI)	-	16,147,278	6,920,262	23,067,540
National Biosafety Authority	-	833,776	208,444	1,042,220
Nuclear Regulatory Authority	-	606,252	404,168	1,010,420
National Nuclear Research Institute	-	2,589,475	1,109,775	3,699,250
Radiation Protection Institute	-	19,600	8,400	28,000
Radiological and Medical Sciences Research Institute				
(RAMSRI)	-	7,798,280	3,342,120	11,140,400
School of Nuclear and Allied Sciences (SNAS)	-	5,454,876	2,337,804	7,792,680
Nuclear Power Institute	-	541,415	232,035	773,450
E-Waste Fund	-	2,173,983	931,707	3,105,690
Ministry of Energy and Green Transition	338,854,395	337,156,309	249,226,813	925,237,517
Energy Commission	56,253,422	65,135,540	26,646,358	148,035,320
National Petroleum Authority	155,097,005	180,946,506	180,946,506	516,990,017
Petroleum Commission	127,503,968	91,074,263	41,633,949	260,212,180

Sector/Ministry/Department/Agency	Employee Compensation	Goods and Services	CAPEX	Grand Total	
INFRASTRUCTURE	605,748,059	1,033,435,649	513,788,638	2,152,972,346	
Ministry of Works, Housing and Water					
Resources	-	102,909,532	27,400,318	130,309,850	
Architect Registration Council	-	845,790	-	845,790	
Department of Rural Housing	-	45,040	-	45,040	
Engineering Council	-	222,012	95,148	317,160	
Ministry of Works & Housing (Hq'ters)**	-	179,480	-	179,480	
Public Servants Housing Loans Scheme Board	-	2,247,540	-	2,247,540	
Public Works Department	-	961,648	-	961,648	
Rent Control Department	-	274,093	-	274,093	
Real Estate Agency Council	-	198,000	-	198,000	
Ghana Hydrological Service Authority	-	45,140	-	45,140	
Community Water and Sanitation Agency	-	82,028,944	20,507,236	102,536,180	
Water Resources Commission	-	15,861,846	6,797,934	22,659,780	
Ministry of Roads and Highways	-	85,143,202	129,888	85,273,090	
Department of Feeder Roads	-	65,119,130	-	65,119,130	
Department of Urban Roads	-	163,350	-	163,350	
Ghana Highway Authority	-	194,832	129,888	324,720	
Axle Load	-	16,225, <del>44</del> 0	-	16,225, <del>44</del> 0	
Ministry of Roads and Highways(HQ)	-	3,440,450	-	3,440,450	
Ministry of Communication, Digital					
Technology, and Innovations	5,168,547	69,688,373	73,541,796	148,398,716	
Cyber Security Authority	-	3,953,664	2,635,776	6,589,440	
Data Protection Commission	5,168,547	4,019,981	2,297,132	11,485,660	
Ghana Meteorological Agency	-	44,502,153	64,974,237	109,476,390	
Ghana-India Kofi Annan Centre of Excellence	-	1,082,688	721,792	1,804,480	
National Information Technology Agency (NITA)	-	11,651,434	2,912,859	14,564,293	
Postal and Courier Services Regulatory Commission	-	1,715,840	-	1,715,840	
Ghana Investment Fund for Electronic					
Communications (GIFEC)	-	2,762,613		2,762,613	
National Communications Authority	225,123,067	190,844,333	112,927,440	528,894,840	
National Communications Authority	225,123,067	190,844,333	112,927,440	528,894,840	
Ministry of Transport	167,128,732	327,912,696	70,628,712	565,670,140	
Ministry of Transport (HQ)	-	472,000	-	472,000	
Driver and Vehicle Licensing Authority	167,128,732	288,461,850	54,815,458	510,406,040	
National Road Safety Authority	-	33,983,838	14,564,502	48,548,340	
Ghana Railway Development Authority		4,995,008	1,248,752	6,243,760	
Ghana Maritime Authority	208,327,713	256,937,513	229,160,484	694,425,710	
Ghana Maritime Authority	208,327,713	256,937,513	229,160,484	694,425,710	

Second   Section   Services   CAPEX   Grand Total   Section   Se	MDAS				
Ministry of Education	Sector/Ministry/Department/Agency	Employee Compensation	Goods and Services	CAPEX	Grand Total
GES and Others:  Contre for National Distance Learning and Open Schooling Commission for Technical and Vocational Education and Training Encyclopedia Afrikana Ghana Academy of Arts and Science Intervipedia Afrikana Ghana Boko Peut. Council Ghana Education Service Intervipedia Afrikana Ghana Library Authority Intervipedia Afrikana Intervi				2,511,251,208	13,397,459,600
Centre for National Distance Learning and Open					
Schooling		1,202,195	247,050,761	20,775,874	2/5,088,830
Commission for Technical and Vocational Education and Training		_	3 160 000	_	3 160 000
and Training		<del>-</del>	3,100,000		3,100,000
Encyclopedia Afrikana		_	83 424 387	9 269 376	92 693 763
Ghana Academy of Arts and Science		_		<i>5,205,570</i>	
Ghana Biox Devt. Counci Ghana Education Service Ghana Schence Association Ghana Education Ghana Education Ghana Education Ghana Schence Association Ghana TVET Service Ghana TVET Service Ghana TVET Service Ghana TVET Service Headquarters Ghana TVET Service - Headquarters Ghana TVET Service - 14,815,246 Ghana TVET Se		_		_	
Ghana Education Service		_		-	
Ghana Library Authority Ghana Science Association Ghana TVET Science Ghana Tveta T		476,937		1,907,749	
Ghana Science Association   -		-		-	
National Schools Inspectorate Authority		-		-	
West African Examination Council (National)         -         8,515,381         2,128,845         10,644,226           National Teaching Council         785,258         8,381,458         10,695,539         95,312,255           Ghana TVET Service         -         29,848,205         4,460,077         34,308,282           Ghana TVET Service - Training Institutes         -         4,815,246         719,519         5,534,765           Ghana TVET Service - Training Institutes         -         25,032,960         3,740,557         5,873,517           Universities:         658,952,314         1,279,426,715         1,063,372,996         3,001,752,024           Akenten Apphi-Menka University of Skils Training and Entrepreneurial Development (AMMUSTED)         13,947,472         41,842,417         43,834,913         99,624,802           Sciences         2,731,048         13,655,241         10,522,568         26,908,857           Ghana Communication Technology University         6,643,646         42,757,259         48,344,456         97,745,340           Kwame Nkrumah University of Science and Technology         388,379,134         151,036,330         181,243,596         720,659,059           Studies         15,739,197         26,231,994         10,492,798         22,463,989           University of Cape Coast         17,1		-		2,774,365	
National Teaching Council   785,258   83,831,458   10,695,539   95,312,255   63nan TVET Service   - 29,848,205   4,460,077   34,308,282   63nan TVET Service - Headquarters   - 4,815,246   719,519   5,534,765   63nan TVET Service - Training Institutes   - 25,032,960   3,740,557   28,773,517   20,732,760   3,740,557   28,773,517   20,732,720   20,732,730   3,740,557   28,773,517   20,732,720   20,732,730   20,732,720   20,732,720   20,732,730   20,732,720		-			
Ghana TVET Service - 29,848,205		785,258			
Ghana TVET Service - Training Institutes	Ghana TVET Service	-			
Ghana TVET Service - Training Institutes	Ghana TVET Service - Headquarters	-			
Akenten Appiah-Menka University of Skils Training and Entrepreneurial Development (AMMUSTED) 13,947,472 41,842,417 43,834,913 99,624,802 Sciences 2,731,048 13,655,241 10,522,568 26,908,857 Ghana CommunicationTechnology University 6,643,646 42,757,259 48,344,436 97,745,340 Kwame Nikrumah University of Science and Technology 10,492,799 48,344,436 97,745,340 Technology 10,492,799 52,463,999 115,739,197 26,231,994 10,492,799 52,463,999 University for Development Studies 15,739,197 26,231,994 10,492,799 52,463,989 University of Cape Coast 17,138,559 199,949,856 187,952,865 405,041,280 University of Education, Winneba 63,835,872 189,575,380 86,179,132 339,590,385 University of Energy and Natural Resources 4,614,617 30,324,628 30,983,859 65,923,104 University of Environment and Sustainable Devt. 2,171,720 8,103,628 582,478 10,857,826 University of Ghana 97,313,253 295,183,335 90,825,703 483,322,492 University of Hines and Technology 10,198,622 52,811,200 23,513,970 86,523,792 University of Media, Arts and Communications (UniMAC) - 58,113,638 13,368,492 71,482,130 Technical University 9 Media, Arts and Communications (UniMAC) - 58,113,638 13,368,492 71,482,130 Technical University 9 4,091,175 33,638,547 140,010,188 639,594,012 Accra Technical University 9 4,091,175 33,638,547 140,010,188 639,994,012 Accra Technical University 9 1,198,296 34,619,811 10,215,682 56,753,789 Kormais Technical University 11,918,296 34,619,811 10,215,682 56,753,789 Kormais Technical University 11,918,296 34,619,811 10,215,682 56,753,789 Kormais Technical University 13,636,398 33,626,390 24,131,428 71,394,756 Takoradi Technical University 13,636,398 33,626,390 24,131,428 71,394,75		-	25,032,960		28,773,517
and Entrepreneurial Development (AMMUSTED) 13,947,472 41,842,417 43,834,913 99,624,802 Sciences 2,731,048 13,655,241 10,522,568 26,908,857 Ghana Communication Technology University 6,643,646 42,757,259 48,344,436 97,745,340 Kwame Nkrumah University of Science and Technology 388,379,134 151,036,330 181,243,596 720,659,059 Studies 15,739,197 26,231,994 10,492,798 52,463,999 University for Development Studies 26,946,267 56,886,564 65,802,785 149,635,616 University of Cape Coast 17,138,559 199,949,856 187,952,865 405,041,280 University of Education, Winneba 63,835,872 189,575,380 86,179,132 339,590,385 University of Energy and Natural Resources 4,614,617 30,324,628 30,983,899 65,923,104 University of Enrivonment and Sustainable Devt. 2,171,720 8,103,628 582,478 10,857,826 University of Ghana 97,313,253 295,183,535 90,825,703 483,322,492 University of Mines and Technology 10,198,622 52,811,200 23,513,970 86,523,792 University of Professional Studies 4,191,846 56,889,338 238,935,219 300,016,403 University of Professional Studies 4,191,846 56,889,338 238,935,219 300,016,403 University of Media, Arts and Communications (UniMAC) 58,113,638 13,368,492 71,482,130 Technical University 9,9027,340 92,377,555 72,7297,568 128,702,463 Bogatanga Technical University 4,091,175 33,536,547 7,566,673 45,299,395 Koffordua Technical University 11,918,296 34,619,811 10,215,682 56,733,789 Kumasi Technical University 11,918,296 34,619,811 10,215,682 56,733,789 Kumasi Technical University 13,636,398 33,626,593 24,131,428 71,394,756 Takonad Technical University 13,636,398 33,626,593 24,131,428 71,394,756 Takonad Technical University 13,636,398 33,626,593 24,131,428 71,394,756 Takonad Technical University 19,614,493 54,720,569 19,897,531 94,232,593 Takonad Technical University 13,636,398 33,626,593 24,131,428 71,394,756 Takonad Technical University 19,634,937 55,569 19,897,531 94,232,593 Takonad Technical University 19,644,93 54,720,569 19,897,531 94,232,593 Takonad Technical University 19,644,93 54,720,569 19,897,531 94,232,593 Takonad Tec	Universities:	658,952,314	1,279,426,715	1,063,372,996	3,001,752,024
and Entrepreneurial Development (AMMUSTED) 13,947,472 41,842,417 43,834,913 99,624,802 Sciences 2,731,048 13,655,241 10,522,568 26,908,857 Ghana Communication Technology University 6,643,646 42,757,259 48,344,436 97,745,340 Kwame Nkrumah University of Science and Technology 388,379,134 151,036,330 181,243,596 720,659,059 Studies 15,739,197 26,231,994 10,492,798 52,463,999 University for Development Studies 26,946,267 56,886,564 65,802,785 149,635,616 University of Cape Coast 17,138,559 199,949,856 187,952,865 405,041,280 University of Education, Winneba 63,835,872 189,575,380 86,179,132 339,590,385 University of Energy and Natural Resources 4,614,617 30,324,628 30,983,899 65,923,104 University of Enrivonment and Sustainable Devt. 2,171,720 8,103,628 582,478 10,857,826 University of Ghana 97,313,253 295,183,535 90,825,703 483,322,492 University of Mines and Technology 10,198,622 52,811,200 23,513,970 86,523,792 University of Professional Studies 4,191,846 56,889,338 238,935,219 300,016,403 University of Professional Studies 4,191,846 56,889,338 238,935,219 300,016,403 University of Media, Arts and Communications (UniMAC) 58,113,638 13,368,492 71,482,130 Technical University 9,9027,340 92,377,555 72,7297,568 128,702,463 Bogatanga Technical University 4,091,175 33,536,547 7,566,673 45,299,395 Koffordua Technical University 11,918,296 34,619,811 10,215,682 56,733,789 Kumasi Technical University 11,918,296 34,619,811 10,215,682 56,733,789 Kumasi Technical University 13,636,398 33,626,593 24,131,428 71,394,756 Takonad Technical University 13,636,398 33,626,593 24,131,428 71,394,756 Takonad Technical University 13,636,398 33,626,593 24,131,428 71,394,756 Takonad Technical University 19,614,493 54,720,569 19,897,531 94,232,593 Takonad Technical University 13,636,398 33,626,593 24,131,428 71,394,756 Takonad Technical University 19,634,937 55,569 19,897,531 94,232,593 Takonad Technical University 19,644,93 54,720,569 19,897,531 94,232,593 Takonad Technical University 19,644,93 54,720,569 19,897,531 94,232,593 Takonad Tec	Akenten Appiah-Menka University of Skills Training				
Sciences         2,731,048         13,655,241         10,522,568         26,908,857           Ghana CommunicationTechnology University         6,643,646         42,757,259         48,344,436         97,745,340           Kwame Nkrumah University of Science and Technology         388,379,134         151,036,330         181,243,596         720,659,059           Studies         15,739,197         26,231,994         10,492,798         52,463,989           University for Development Studies         26,946,267         56,886,564         65,802,785         149,635,616           University of Cape Coast         17,138,559         199,949,856         187,952,865         405,041,280           University of Energy and Natural Resources         4,614,617         30,324,628         30,983,859         65,923,104           University of Energy and Natural Resources         4,614,617         30,324,628         582,478         10,857,826           University of Energy and Natural Resources         4,614,617         30,324,628         582,478         10,857,826           University of Energy and Natural Resources         4,511,720         8,103,628         582,478         10,857,826           University of Energy and Natural Resources         5,101,060         56,065,705         30,799,082,703         483,322,492           University of H		13.947.472	41,842,417	43,834,913	99,624,802
Ghana CommunicationTechnology University				· · ·	
Xwame Nkrumah University of Science and Technology   388,379,134   151,036,330   181,243,596   720,659,059   Studies   15,739,197   26,231,994   10,492,798   52,463,989   University for Development Studies   26,946,267   56,886,564   65,802,785   149,635,616   University of Cape Coast   17,138,559   199,949,856   187,952,865   405,041,280   University of Education, Winneba   63,835,872   189,575,380   86,179,132   339,590,385   University of Energy and Natural Resources   4,614,617   30,324,628   30,983,859   65,923,104   University of Environment and Sustainable Devt.   2,171,720   8,103,628   582,478   10,857,826   University of Ghana   97,313,253   295,183,535   9,825,703   483,322,492   University of Fine Studies   4,191,846   56,889,338   238,935,219   300,016,403   University of Professional Studies   4,191,846   56,889,338   238,935,219   300,016,403   University of Media, Arts and Communications (UniMAC)   58,113,638   13,368,492   71,482,130   Technical University   9,027,340   92,377,555   27,297,568   128,702,463   Bolgatanga Technical University   4,091,175   33,638,547   7,568,673   45,298,395   48,939,799   11,918,296   34,619,411   10,215,682   56,753,789   Kumasi Technical University   11,918,296   34,619,411   10,215,682   56,753,789   Kumasi Technical University   13,636,398   33,626,930   24,131,428   71,394,756   Maiori Technical University   27,					
Technology 388,379,134 151,036,330 181,243,596 720,659,059 Studies 15,739,197 26,231,994 10,492,798 52,463,989 University for Development Studies 26,946,267 56,886,564 65,802,785 149,635,616 University of Cape Coast 17,138,559 199,949,856 187,952,865 405,041,280 University of Education, Winneba 63,835,872 189,575,380 86,179,132 339,590,385 University of Energy and Natural Resources 4,614,617 30,324,628 30,983,859 65,923,104 University of Environment and Sustainable Devt. 2,171,720 8,103,628 582,478 10,857,826 University of Ghana 97,313,253 295,183,535 90,825,703 483,322,492 University of Health and Alled Sciences 5,101,060 56,065,705 30,790,183 91,956,948 University of Mines and Technology 10,198,622 52,811,200 23,513,970 86,523,792 University of Professional Studies 4,191,846 56,889,338 238,935,219 300,016,403 University of Mines and Communications (UniMAC) 58,113,638 13,368,492 71,482,130 Technical Universities 114,434,068 385,149,757 140,010,188 639,594,012 Accra Technical University 9,927,340 92,377,555 27,297,568 128,702,463 Bolgatanga Technical University 4,991,175 33,638,547 7,568,673 45,298,395 Kororidua Technical University 11,1918,296 34,619,811 10,215,682 56,753,789 Kumasi Technical University 18,145,381 41,813,269 18,934,310 78,892,900 Sunyani Technical University 19,614,493 54,720,569 19,897,531 94,232,593 Tamale Technical University 19,614,493 54,720,569 19,897,531 94,232,593 Tamale Technical University 3,221,377 5,100,939 804,718 9,127,034 Department of Co-operatives - 501,457 - 501,457 - 501,457 Department of Co-operatives - 500,391 - 2,900,391 Labour Department - 500,391 - 2,900,391 Labour Department - 1,107,399 113,044 1,130,444		0/0/15/0/10	12/707/200	10/3 1 1/ 130	3777 1373 10
Studies	· ·	388,379,134	151.036.330	181,243,596	720.659.059
University for Development Studies	37				
University of Cape Coast University of Education, Winneba 63,835,872 189,578,380 86,179,132 339,590,385 University of Education, Winneba 63,835,872 189,578,380 86,179,132 339,590,385 University of Energy and Natural Resources 4,614,617 30,324,628 30,983,889 65,923,104 University of Environment and Sustainable Devt. 2,171,720 8,103,628 582,478 10,857,826 University of Ghana 97,313,253 295,183,535 90,825,703 483,322,492 University of Health and Allied Sciences 5,101,060 56,065,705 30,790,183 91,956,948 University of Professional Studies 4,191,846 56,889,338 238,935,219 University of Media, Arts and Communications (UniMAC) - 58,113,638 113,368,492 71,482,130 Technical Universities 114,434,068 385,149,757 140,010,188 639,594,012 Accra Technical University 9,027,340 92,377,555 27,297,568 128,702,463 Bolgatanga Technical University 4,091,175 33,638,547 7,568,673 45,298,395 Ho Technical University 11,918,296 13,618,391 10,736,948 11,0215,682 15,733,89 Kumasi Technical University 11,918,296 13,636,398 33,626,930 24,131,428 71,394,756 73,808,2960 Sunyani Technical University 13,636,398 33,626,930 24,131,428 71,394,756 73,892,960 Sunyani Technical University 13,636,398 3,626,930 24,131,428 71,394,756 73,892,960 Sunyani Technical University 13,636,398 3,626,930 3,621,174,435 7,790,244 Colleges of Education 14,269,968 17,687,129 18,957,097  Ministry of Labour, Jobs, and Employment - 9,619,632 1,003,944 1,130,444					
University of Education, Winneba         63,835,872         189,575,380         86,179,132         339,590,385           University of Energy and Natural Resources         4,614,617         30,324,628         30,983,859         65,923,104           University of Environment and Sustainable Devt.         2,171,720         8,103,628         582,478         10,857,826           University of Ghana         97,313,253         295,183,535         90,825,703         483,322,492           University of Health and Alled Sciences         5,101,060         56,065,705         30,790,183         91,956,948           University of Professional Studies         4,191,846         56,889,338         238,935,219         300,016,403           University of Professional Studies         4,191,846         56,889,338         238,935,219         300,016,403           University of Media, Arts and Communications (University of Media, Arts and Communications					
University of Energy and Natural Resources         4,614,617         30,324,628         30,983,859         65,923,104           University of Environment and Sustainable Devt.         2,171,720         8,103,628         582,478         10,857,826           University of Ghana         97,313,253         295,183,535         90,825,703         483,322,492           University of Heath and Alied Sciences         5,101,060         56,065,705         30,790,183         91,956,948           University of Mines and Technology         10,198,622         52,811,200         23,513,970         86,523,792           University of Media, Arts and Communications (UniMAC)         -         58,113,638         13,368,492         71,482,130           Technical Universities         114,434,068         385,149,757         140,010,188         639,594,012           Accra Technical University         9,027,340         92,377,555         27,297,568         128,702,463           Bolgatanga Technical University         6,108,953         10,736,948         1,666,078         18,511,980           Cape Coast Technical University         4,091,175         33,638,547         7,568,673         45,298,395           Ho Technical University         7,830,368         32,789,665         8,319,766         48,939,799           Koforidua Technical University <td></td> <td></td> <td></td> <td></td> <td></td>					
University of Environment and Sustainable Devt.         2,171,720         8,103,628         582,478         10,857,826           University of Ghana         97,313,253         295,183,335         90,825,703         483,322,492           University of Health and Alled Sciences         5,101,060         56,065,705         30,790,183         91,956,948           University of Mines and Technology         10,198,622         52,811,200         23,513,970         86,523,792           University of Professional Studies         4,191,846         56,889,338         238,935,219         300,016,403           University of Media, Arts and Communications (UniMAC)         -         58,113,638         13,368,492         71,482,130           Accra Technical Universities         114,434,068         385,149,757         140,010,188         639,594,012           Accra Technical University         9,027,340         92,377,555         27,297,568         128,702,463           Bolgatanga Technical University         6,108,953         10,736,948         1,666,078         18,511,980           Cape Coast Technical University         4,091,175         33,638,547         7,568,673         45,298,395           Kof Oridua Technical University         7,830,368         32,789,665         8,319,766         48,939,799           Kororidua Technical Unive					
University of Ghana 97,313,253 295,183,535 90,825,703 483,322,492 University of Health and Allied Sciences 5,101,060 56,065,705 30,790,183 91,956,948 University of Mines and Technology 10,198,622 52,811,200 23,513,970 86,523,792 University of Professional Studies 4,191,846 56,889,338 238,935,219 300,016,403 University of Media, Arts and Communications (UniMAC) - 58,113,638 13,368,492 71,482,130 Technical Universities 114,434,068 385,149,757 140,010,188 639,594,012 Accra Technical University 9,027,340 92,377,555 27,297,568 128,702,463 Bolgatanga Technical University 6,108,953 10,736,948 1,666,078 18,511,980 Cape Coast Technical University 4,091,175 33,638,547 7,568,673 45,298,395 HO Technical University 7,830,368 32,789,665 8,319,766 48,939,799 Koforidua Technical University 11,918,296 34,619,811 10,215,682 56,753,789 Kumasi Technical University 13,636,398 33,626,930 24,131,428 71,394,756 Takoradi Technical University 13,636,398 33,626,930 24,131,428 71,394,756 Takoradi Technical University 19,614,493 54,720,569 19,897,531 94,232,593 Tamale Technical University 3,221,377 5,100,939 804,718 9,127,034 Coleges of Education 27,287,454 217,216,546 58,548,022 303,052,021 Ghana Tertairy Education Commission - 41,269,968 17,687,129 58,957,097 Ministry of Labour, Jobs, and Employment - 9,619,632 1,030,759 10,650,392 Department of Co-operatives - 5,00,391 - 2,900,391 Labour Department - 1,017,399 113,044 1,130,444					
University of Health and Allied Sciences         5,101,060         56,065,705         30,790,183         91,956,948           University of Mines and Technology         10,198,622         52,811,200         23,513,970         86,523,792           University of Professional Studies         4,191,846         56,889,338         238,935,219         300,016,403           University of Media, Arts and Communications (UniMAC)         -         58,113,638         13,368,492         71,482,130           Technical Universities         114,434,068         385,149,757         140,010,188         639,594,012           Accra Technical University         9,027,340         92,377,555         27,297,568         128,702,463           Bolgatanga Technical University         6,108,953         10,736,948         1,666,078         18,511,980           Cape Coast Technical University         4,091,175         33,638,547         7,568,673         45,298,395           Ho Technical University         7,830,368         32,789,665         8,319,766         48,939,799           Koforidua Technical University         11,918,296         34,619,811         10,215,682         56,753,789           Kumasi Technical University         13,636,398         33,626,930         24,131,428         71,394,756           Takoradi Technical University         <					
University of Mines and Technology         10,198,622         52,811,200         23,513,970         86,523,792           University of Professional Studies         4,191,846         56,889,338         238,935,219         300,016,403           University of Media, Arts and Communications (UniMAC)         -         58,113,638         13,368,492         71,482,130           Technical Universities         114,434,068         385,149,757         140,010,188         639,594,012           Accra Technical University         9,027,340         92,377,555         27,297,568         128,702,463           Bolgatanga Technical University         6,108,953         10,736,948         1,666,078         18,511,980           Cape Coast Technical University         4,091,175         33,638,547         7,568,673         45,298,395           Ho Technical University         7,830,368         32,789,665         8,319,766         48,939,799           Koforidua Technical University         119,812,96         34,619,811         10,215,682         56,753,789           Kumasi Technical University         13,636,398         33,626,930         24,131,428         71,394,756           Takoradi Technical University         19,614,493         54,720,569         19,897,531         94,232,593           Takoradi Technical University         20,840,					
University of Professional Studies         4,191,846         56,889,338         238,935,219         300,016,403           University of Media, Arts and Communications (UniMAC)         -         58,113,638         13,368,492         71,482,130           Technical Universities         114,434,068         385,149,757         140,010,188         639,594,012           Accra Technical University         9,027,340         92,377,555         27,297,568         128,702,463           Bolgatanga Technical University         6,108,953         10,736,948         1,666,078         18,511,980           Cape Coast Technical University         4,091,175         33,638,547         7,568,673         45,298,395           Ho Technical University         7,830,368         32,789,665         8,319,766         48,939,799           Koforidua Technical University         11,918,296         34,619,811         10,215,682         56,753,789           Kumasi Technical University         18,145,381         41,813,269         18,934,310         78,892,960           Sunyani Technical University         13,636,398         33,626,930         24,131,428         71,394,756           Takoradi Technical University         19,614,493         54,720,569         19,897,531         94,232,593           Tamale Technical University         3,221,377					
University of Media, Arts and Communications (UniMAC)         -         58,113,638         13,368,492         71,482,130           Technical Universities         114,434,068         385,149,757         140,010,188         639,594,012           Accra Technical University         9,027,340         92,377,555         27,297,568         128,702,463           Bolgatanga Technical University         6,108,953         10,736,948         1,666,078         18,511,980           Cape Coast Technical University         4,091,175         33,638,547         7,568,673         45,298,395           Ho Technical University         7,830,368         32,789,665         8,319,766         48,939,799           Koforidua Technical University         11,918,296         34,619,811         10,215,682         56,753,789           Kumasi Technical University         13,636,398         33,626,930         24,131,428         71,394,756           Sunyani Technical University         13,636,398         33,626,930         24,131,428         71,394,756           Tamale Technical University         19,614,493         54,720,569         19,897,531         94,232,593           Tamale Technical University         3,221,377         5,100,939         804,718         9,127,034           Orleges of Education         27,287,454         217,216,54					
(UniMAC)         -         58,113,638         13,368,492         71,482,130           Technical Universities         114,434,068         385,149,757         140,010,188         639,594,012           Accra Technical University         9,027,340         92,377,555         27,297,568         128,702,463           Bolgatanga Technical University         6,108,953         10,736,948         1,666,078         18,511,980           Cape Coast Technical University         4,091,175         33,638,547         7,568,673         45,298,395           Ho Technical University         7,830,368         32,789,665         8,319,766         48,939,799           Koforidua Technical University         11,918,296         34,619,811         10,215,682         56,753,789           Kumasi Technical University         18,145,381         41,813,269         18,934,310         78,892,960           Sunyani Technical University         13,636,398         33,626,930         24,131,428         71,394,756           Tamale Technical University         19,614,493         54,720,569         19,897,531         94,232,593           Tamale Technical University         20,840,287         45,725,523         21,174,435         87,740,244           Dr. Hilla Limann Technical University         3,221,377         5,100,939         804,71			, ,	, ,	
Accra Technical University 9,027,340 92,377,555 27,297,568 128,702,463 Bolgatanga Technical University 6,108,953 10,736,948 1,666,078 18,511,980 Cape Coast Technical University 4,091,175 33,638,547 7,568,673 45,298,395 Ho Technical University 7,830,368 32,789,665 8,319,766 48,939,799 Koforidua Technical University 11,918,296 34,619,811 10,215,682 56,753,789 Kumasi Technical University 18,145,381 41,813,269 18,934,310 78,892,960 Sunyani Technical University 13,636,398 33,626,930 24,131,428 71,394,756 Takoradi Technical University 19,614,493 54,720,569 19,897,531 94,232,593 Tamale Technical University 20,840,287 45,725,523 21,174,435 87,740,244 Dr. Hilla Limann Technical University 3,221,377 5,100,939 804,718 9,127,034 Colleges of Education 27,287,454 217,216,546 58,548,022 303,052,021 Ghana Tertiary Education Commission - 41,269,968 17,687,129 58,957,097  Ministry of Labour, Jobs, and Employment - 9,619,632 1,030,759 10,650,392 Department of Co-operatives - 501,457 - 501,457 Department of Factories Inspectorate - 2,900,391 - 2,900,391 Labour Department - 1,017,399 113,044 1,130,444	(UniMAC)	-	58,113,638	13,368,492	71,482,130
Bolgatanga Technical University         6,108,953         10,736,948         1,666,078         18,511,980           Cape Coast Technical University         4,091,175         33,638,547         7,568,673         45,298,395           Ho Technical University         7,830,368         32,789,665         8,319,766         48,939,799           Koforidua Technical University         11,918,296         34,619,811         10,215,682         56,753,789           Kumasi Technical University         18,145,381         41,813,269         18,934,310         78,892,960           Sunyani Technical University         13,636,398         33,626,930         24,131,428         71,394,756           Takoradi Technical University         19,614,493         54,720,569         19,897,531         94,232,593           Tamale Technical University         20,840,287         45,725,523         21,174,435         87,740,244           Dr. Hilla Limann Technical University         3,221,377         5,100,939         804,718         9,127,034           Colleges of Education         27,287,454         217,216,546         58,548,022         303,052,021           Ghana Tertiary Education Commission         -         41,269,968         17,687,129         58,957,097           Ministry of Labour, Jobs, and Employment         -         9,619,6	Technical Universities	114,434,068	385,149,757	140,010,188	639,594,012
Cape Coast Technical University       4,091,175       33,638,547       7,568,673       45,298,395         Ho Technical University       7,830,368       32,789,665       8,319,766       48,939,799         Koforidua Technical University       11,918,296       34,619,811       10,215,682       56,753,789         Kumasi Technical University       18,145,381       41,813,269       18,934,310       78,892,960         Sunyani Technical University       13,636,398       33,626,930       24,131,428       71,394,756         Takoradi Technical University       19,614,493       54,720,569       19,897,531       94,232,593         Tamale Technical University       20,840,287       45,725,523       21,174,435       87,740,244         Dr. Hilla Limann Technical University       3,221,377       5,100,939       804,718       9,127,034         Colleges of Education       27,287,454       217,216,546       58,548,022       303,052,021         Ghana Tertiary Education Commission       -       41,269,968       17,687,129       58,957,097         Ministry of Labour, Jobs, and Employment       -       9,619,632       1,030,759       10,650,392         Department of Co-operatives       -       501,457       -       501,457         Department of Factories Inspectorate	Accra Technical University	9,027,340	92,377,555	27,297,568	128,702,463
Ho Technical University 7,830,368 32,789,665 8,319,766 48,939,799 Koforidua Technical University 11,918,296 34,619,811 10,215,682 56,753,789 Kumasi Technical University 18,145,381 41,813,269 18,934,310 78,892,960 Sunyani Technical University 13,636,398 33,626,930 24,131,428 71,394,756 Takoradi Technical University 19,614,493 54,720,569 19,897,531 94,232,593 Tamale Technical University 20,840,287 45,725,523 21,174,435 87,740,244 Dr. Hilla Limann Technical University 3,221,377 5,100,939 804,718 9,127,034 Colleges of Education 27,287,454 217,216,546 58,548,022 303,052,021 Ghana Tertiary Education Commission - 41,269,968 17,687,129 58,957,097  Ministry of Labour, Jobs, and Employment - 9,619,632 1,030,759 10,650,392 Department of Co-operatives - 501,457 - 501,457 Department of Factories Inspectorate - 2,900,391 - 2,900,391 Labour Department - 1,017,399 113,044	Bolgatanga Technical University	6,108,953	10,736,948	1,666,078	
Koforidua Technical University         11,918,296         34,619,811         10,215,682         56,753,789           Kumasi Technical University         18,145,381         41,813,269         18,934,310         78,892,960           Sunyani Technical University         13,636,398         33,626,930         24,131,428         71,394,756           Takoradi Technical University         19,614,493         54,720,569         19,897,531         94,232,593           Tamale Technical University         20,840,287         45,725,523         21,174,435         87,740,244           Dr. Hilla Limann Technical University         3,221,377         5,100,939         804,718         9,127,034           Colleges of Education         27,287,454         217,216,546         58,548,022         303,052,021           Ghana Tertiary Education Commission         -         41,269,968         17,687,129         58,957,097           Ministry of Labour, Jobs, and Employment         -         9,619,632         1,030,759         10,650,392           Department of Co-operatives         -         501,457         -         501,457           Department of Factories Inspectorate         -         2,900,391         -         2,900,391           Labour Department         -         1,017,399         113,044         1,130,444	Cape Coast Technical University		33,638,547	7,568,673	45,298,395
Kumasi Technical University       18,145,381       41,813,269       18,934,310       78,892,960         Sunyani Technical University       13,636,398       33,626,930       24,131,428       71,394,756         Takoradi Technical University       19,614,493       54,720,569       19,897,531       94,232,593         Tamale Technical University       20,840,287       45,725,523       21,174,435       87,740,244         Dr. Hilla Limann Technical University       3,221,377       5,100,939       804,718       9,127,034         Colleges of Education       27,287,454       217,216,546       58,548,022       303,052,021         Ghana Tertiary Education Commission       -       41,269,968       17,687,129       58,957,097         Ministry of Labour, Jobs, and Employment       -       9,619,632       1,030,759       10,650,392         Department of Co-operatives       -       501,457       -       501,457         Department of Factories Inspectorate       -       2,900,391       -       2,900,391         Labour Department       -       1,017,399       113,044       1,130,444	Ho Technical University	7,830,368	32,789,665	8,319,766	48,939,799
Sunyani Technical University         13,636,398         33,626,930         24,131,428         71,394,756           Takoradi Technical University         19,614,493         54,720,569         19,897,531         94,232,593           Tamale Technical University         20,840,287         45,725,523         21,174,435         87,740,244           Dr. Hilla Limann Technical University         3,221,377         5,100,939         804,718         9,127,034           Colleges of Education         27,287,454         217,216,546         58,548,022         303,052,021           Ghana Tertiary Education Commission         -         41,269,968         17,687,129         58,957,097           Ministry of Labour, Jobs, and Employment         -         9,619,632         1,030,759         10,650,392           Department of Co-operatives         -         501,457         -         501,457           Department of Factories Inspectorate         -         2,900,391         -         2,900,391           Labour Department         -         1,017,399         113,044         1,130,444	Koforidua Technical University	11,918,296	34,619,811	10,215,682	56,753,789
Takoradi Technical University         19,614,493         54,720,569         19,897,531         94,232,593           Tamale Technical University         20,840,287         45,725,523         21,174,435         87,740,244           Dr. Hilla Limann Technical University         3,221,377         5,100,939         804,718         9,127,034           Colleges of Education         27,287,454         217,216,546         58,548,022         303,052,021           Ghana Tertiary Education Commission         -         41,269,968         17,687,129         58,957,097           Ministry of Labour, Jobs, and Employment         -         9,619,632         1,030,759         10,650,392           Department of Co-operatives         -         501,457         -         501,457           Department of Factories Inspectorate         -         2,900,391         -         2,900,391           Labour Department         -         1,017,399         113,044         1,130,444	Kumasi Technical University	18,145,381	41,813,269	18,934,310	78,892,960
Tamale Technical University       20,840,287       45,725,523       21,174,435       87,740,244         Dr. Hilla Limann Technical University       3,221,377       5,100,939       804,718       9,127,034         Colleges of Education       27,287,454       217,216,546       58,548,022       303,052,021         Ghana Tertiary Education Commission       -       41,269,968       17,687,129       58,957,097         Ministry of Labour, Jobs, and Employment       -       9,619,632       1,030,759       10,650,392         Department of Co-operatives       -       501,457       -       501,457         Department of Factories Inspectorate       -       2,900,391       -       2,900,391         Labour Department       -       1,017,399       113,044       1,130,444	Sunyani Technical University	13,636,398		24,131,428	
Dr. Hilla Limann Technical University       3,221,377       5,100,939       804,718       9,127,034         Colleges of Education       27,287,454       217,216,546       58,548,022       303,052,021         Ghana Tertiary Education Commission       -       41,269,968       17,687,129       58,957,097         Ministry of Labour, Jobs, and Employment       -       9,619,632       1,030,759       10,650,392         Department of Co-operatives       -       501,457       -       501,457         Department of Factories Inspectorate       -       2,900,391       -       2,900,391         Labour Department       -       1,017,399       113,044       1,130,444	Takoradi Technical University		54,720,569	19,897,531	
Colleges of Education         27,287,454         217,216,546         58,548,022         303,052,021           Ghana Tertiary Education Commission         -         41,269,968         17,687,129         58,957,097           Ministry of Labour, Jobs, and Employment         -         9,619,632         1,030,759         10,650,392           Department of Co-operatives         -         501,457         -         501,457           Department of Factories Inspectorate         -         2,900,391         -         2,900,391           Labour Department         -         1,017,399         113,044         1,130,444					
Ghana Tertiary Education Commission         -         41,269,968         17,687,129         58,957,097           Ministry of Labour, Jobs, and Employment         -         9,619,632         1,030,759         10,650,392           Department of Co-operatives         -         501,457         -         501,457           Department of Factories Inspectorate         -         2,900,391         -         2,900,391           Labour Department         -         1,017,399         113,044         1,130,444					
Ministry of Labour, Jobs, and Employment         -         9,619,632         1,030,759         10,650,392           Department of Co-operatives         -         501,457         -         501,457           Department of Factories Inspectorate         -         2,900,391         -         2,900,391           Labour Department         -         1,017,399         113,044         1,130,444		27,287,454			
Department of Co-operatives         -         501,457         -         501,457           Department of Factories Inspectorate         -         2,900,391         -         2,900,391           Labour Department         -         1,017,399         113,044         1,130,444	Ghana Tertiary Education Commission	-	41,269,968	17,687,129	58,957,097
Department of Co-operatives         -         501,457         -         501,457           Department of Factories Inspectorate         -         2,900,391         -         2,900,391           Labour Department         -         1,017,399         113,044         1,130,444	Ministry of Labour, Jobs, and Employment	-	9,619,632	1,030,759	10,650,392
Department of Factories Inspectorate         -         2,900,391         -         2,900,391           Labour Department         -         1,017,399         113,044         1,130,444		-		-	
Labour Department - 1,017,399 113,044 1,130,444		-		-	
		<u>-</u>		113,044	
	Management Dev.& Productivity Institute (MDPI)	-	5,200,385	917,715	6,118,100

MDAS				
Sector/Ministry/Department/Agency	Employee Compensation	Goods and Services	CAPEX	Grand Total
SOCIAL SECTOR	2,298,056,094	8,588,152,298	2,511,251,208	13,397,459,600
National Pension Regulatory Authority	169,578,092	151,922,262	90,332,156	411,832,510
National Pension Regulatory Authority	169,578,092	151,922,262	90,332,156	411,832,510
			20/202/200	122/002/020
Ministry of Youth Development and		14 222 061	0.462.561	22 696 621
Empowerment National Management	-	14,223,061	9,463,561	23,686,621
National Youth Authority	-	27,720	0.462.564	27,720
National Service Authority	-	14,195,341	9,463,561	23,658,901
Ministry of Sports and Recreation	-	6,130,557	-	6,130,557
National Sports Authority	-	6,130,557	-	6,130,557
Ministry of Health	1,248,347,744	6,021,214,346	1,099,570,447	8,369,132,538
Ministry of Health (HQ)	-	27,700,159	-	27,700,159
Ghana Health Service (Health Facilities)	442,697,465	1,949,887,233	55,720,952	2,448,305,650
Teaching Hospitals:	228,819,698	1,458,257,085	219,090,981	1,906,167,765
Cape Coast Teaching Hospital	8,797,092	90,170,193	10,996,365	109,963,650
Ho Teaching Hospital	13,659,499	63,744,328	13,659,499	91,063,325
Komfo Anokye Teaching Hospital	44,325,228	215,293,965	56,989,579	316,608,773
Korlebu Teaching Hospital:	44,052,314	542,728,733	26,996,575	613,777,622
Korle-Bu Teaching Hospital (Main)	29,993,903	449,908,543	19,995,935	499,898,381
Ghana Radiotherapy	4,797,868	29,817,796	605,984	35,221,648
National Cardiothoracic Centre	6,910,382	52,141,970	3,769,299	62,821,650
Plastic and Burn Units	2,028,294	9,687,669	2,154,806	13,870,769
Ghana Institute of Clinical Genetics	321,867	1,172,756	470,550	1,965,173
National Blood Bank	3,567,258	17,836,290	2,378,172	23,781,720
Tamale Teaching Hospital	11,729,410	57,017,967	12,706,861	81,454,239
Sunyani Teaching Hospital	24,872,488	110,916,249	14,953,641	150,742,379
University of Ghana Medical Centre	77,816,409	360,549,360	80,410,289	518,776,058
Regulatory Agencies:	174,671,423	406,292,184	176,572,323	757,535,931
Food and Drugs Authority	144,408,397	240,680,662	96,272,265	481,361,323
Ghana College of Pharmacists	1,197,906	2,398,141	1,253,932	4,849,979
Ghana Psychology Council	377,891	2,034,795	494,164	2,906,850
Health Facilities Regulatory Agency	2,539,860	11,006,060	3,386,480	16,932,400
Medical and Dental Council	3,415,600	23,909,198	6,831,199	34,155,997
Nursing and Midwifery Council of Ghana(NMwCG)	7,154,994	56,217,811	38,841,397	102,214,202
Pharmacy Council	11,603,837	55,341,377	22,315,071	89,260,285
Allied Health Professional Council	2,857,171	13,186,697	5,347,956	21,391,825
Traditional Medicine Practice Council	1,115,767	1,517,444	1,829,859	4,463,070
Subvented Agencies:	36,704,131	99,175,245	24,576,359	160,455,736
Centre for Scientific Research into Plant Medicine	8,307,608	75,912,343	7,122,229	91,342,180
College of Nurses and Midwives	2,561,592	17,931,146	5,123,185	25,615,923
Ghana College of Physicians and Surgeons	25,765,331	3,232,057	12,284,546	41,281,934
Mortuaries And Funeral Facilities Agency	-,,	1,635,699	, - ,	1,635,699
St John Ambulance	69,600	464,000	46,400	580,000
Psychiatric Hospitals:	9,182,478	34,721,900	4,768,363	48,672,740
Accra Psychiatric Hospital	2,500,300	12,501,500	1,666,867	16,668,667
Ankaful Hospital	2,332,205	6,995,495	926,510	10,254,210
Pantang Hospital	4,349,973	15,224,904	2,174,986	21,749,863
Others	356,272,550	2,045,180,540	618,841,468	3,020,294,557
Ahmadiyya Muslim Health Service Ghana	5,919,698	30,444,160	5,919,698	42,283,555
Christian Health Associations of Ghana (CHAG)	212,367,233	1,263,833,285	191,537,422	1,667,737,940
Health Training Institutions	137,985,619	750,903,095	421,384,348	1,310,273,062
National Health Insurance Authority				
National Health Insurance Authority  National Health Insurance Authority (NHIA)	<b>78,194,227</b>	<b>182,453,197</b>	-	<b>260,647,425</b>
INALIONAL FIERLING LINEAU TIPOLICE AUTHORITY (INFLA)	78,194,227	182,453,197	-	260,647,425
Min. of Gender, Children and Social Protection	_	2,027,290	_	2,027,290
Central Adoption Authority	-	425,012	-	425,012
Department of Social Welfare	-	1,504,482	-	1,504,482
Efua Sutherland Children's Park	-	97,796	-	97,796
		5. 1. 50		3, 1, 30

Sector/Ministry/Department/Agency	Employee Compensation	Goods and Services	САРЕХ	Grand Total
PUBLIC SAFETY SECTOR	67,283,164	683,685,781	119,709,128	870,678,074
Min. of Justice and Attorney General's Dept.	26,530,318	172,169,622	92,640,987	291,340,928
Council for Law Reporting	-	391,090	43,454	434,544
General Legal Council (Ghana School of Law)	26,530,318	32,772,746	18,727,284	78,030,349
Independent Examination Committee		8,452,165		8,452,165
Office of the Copyright Administrator	-	223,873	78,658	302,531
Registrar General's Department	-	7,212,000	4,808,000	12,020,000
Office of the Registrar of Companies	-	123,117,749	68,983,591	192,101,340
Legal Aid Commission	_	144,031	_	144,031
Legal Aid Commission		144,031		144,031
Ministry of Defence	-	59,074,990	-	59,074,990
37 Military Hospital		50,160,740		50,160,740
Army		1,180,780		1,180,780
Air Force		4,167,450		4,167,450
Navy		3,566,020		3,566,020
Judicial Service	20,319,089	23,221,816	14,513,635	58,054,540
Judicial Service	20,319,089	23,221,816	14,513,635	58,054,540
Ministry of Interior	20,433,757	429,075,322	12,554,506	462,063,585
Criminal Investigations Department	-	4,478,411	-	4,478,411
Gaming Commission	20,433,757	33,772,459	3,712,596	57,918,812
Ghana Immigration Service	-	335,522,076	-	335,522,076
Ghana National Fire Service	-	2,036,011	-	2,036,011
Ghana Prisons Service	-	732,880	-	732,880
Interior Headquarters	-	15,730,520	-	15,730,520
Narcotics Control Board	-	1,311,550	-	1,311,550
Ghana Police Service (HQ/MTTD)		624,530		624,530
Police Hospital	-	21,604,020	-	21,604,020
National Identification Authority	-	13,262,865	8,841,910	22,104,775
GRAND TOTAL	3,647,075,426	14,047,696,894	4,242,594,439	21,937,366,760

Appendix 9: Government's measures to implement the recommendations of Parliament in respect of the Auditor-General's report

Parliament in respect of the Auditor-General's report						
PARLIAMENT'S RECOMMENDATION	MEASURES TO IMPLEMENT THE RECOMMENDATION					
Recommendation to enhance the recovery of outstanding taxes including mineral royalties and to enforce the filing of tax returns	<ul> <li>GRA will continue to educate withholding agents about their responsibility under the tax law regarding withholding taxes to mitigate the incident of non-deduction of withholding taxes.</li> <li>GRA will impose penalties and interest on recalcitrant withholding agents as a deterrent measure to ensure compliance with tax laws.</li> <li>The GRA shall garnish the bank accounts of defaulters or prosecute them as a measure of last resort to serve as a deterrent to others.</li> </ul>					
Recommendation on the recovery of VAT traders' indebtedness	<ul> <li>GRA will continue pursuing VAT debtors by applying all enforcement actions permitted by the VAT Act 2013 (Act 870) as amended and the Revenue Administration Act 2016 (Act 915).</li> <li>GRA will impose penalties and interest on recalcitrant VAT agents as a deterrent measure to ensure compliance with tax laws.</li> <li>GRA will also, through court orders, seal off the premises of recalcitrant VAT agents who persistently violate the VAT Act to collect VAT revenues due the state.</li> </ul>					
Recommendation to promote the collection of outstanding duties and taxes on oil liftings by Oil Marketing Companies (OMCs)	<ul> <li>The GRA's automated and electronic management system is yielding significant results in curtailing the non-payment of taxes by OMCs. The GRA will continue to use automated and electronic systems to enhance tax revenue mobilization from oil liftings by OMCs.</li> <li>GRA will continue to impose penalties and interest on defaulting OMC as a deterrent measure to ensure compliance with tax laws.</li> <li>In addition, the OMCs are required to deposit a bank guarantee with GRA which will ensure that they do not lift beyond the value of the bank guarantee.</li> </ul>					
Recommendation to address irregularities in the award of contracts, uncompetitive procurements and contract awards to unqualified suppliers	<ul> <li>Government through the PPA and the GIFMIS Secretariat will monitor all covered entities' use of the GHANEPS and the GIFMIS respectively. This will ensure that covered entities only commit government through budget and promote transparency in public procurement.</li> <li>The Ministry of Finance in collaboration with the Internal Audit Agency (IAA) will publish a PFM compliance league table ranking public institutions that are compliant with budget commitment controls and procurement through the GHANEPS.</li> <li>Sanctions will be applied against public officers who commit government without budget.</li> </ul>					
Recommendation to address judgment debts against the government of Ghana	The Ministry of Finance shall continue to engage with the Attorney General and the Minister for Justice to ensure that the Ministry has visibility on cases before the court that have the potential of leading to Judgement Debt.					

PARLIAMENT'S RECOMMENDATION	MEASURES TO IMPLEMENT THE RECOMMENDATION
Recommendation to address overpaid pension gratuity and Pensioners with low monthly pensions.	<ul> <li>The Attorney General shall continue to prosecute public officers whose action or inaction results in Judgement debt against the government of Ghana.</li> <li>The CAGD will collaborate with the Social Security and National Insurance Trust (SSNIT) and the National Pensions Regulatory Authority (NPRA) to ensure the revision of the minimum pension allowance payable to retired officers of the security agencies.</li> <li>The CAGD will strengthen supervisory control over the disbursement of pension allowances to forestall the occurrence of overpaid pension allowances.</li> <li>The CAGD will also ensure periodic pension payroll</li> </ul>
Recommendation on recovery of unearned salaries, rent default, Unpaid ground rent, and recovery of salary advances	<ul> <li>validation to prevent recurrence</li> <li>The Ministry of Finance, in collaboration with the CAGD, the IAA, and the Fair Wages and Salaries Commission (FWSA) have intensified payroll audits across covered entities. This has helped reduce the incidence of unearned salaries.</li> <li>Government has taken administrative steps to recover staff salary advances of officers who owe by more than one year by charging the related amounts as advances against their salaries.</li> <li>The government will continue to use the monthly electronic salary validation system as a mechanism to reduce unearned salaries. To this end, public officers who knowingly validate separated staff leading to payment of unearned salary will be sanctioned.</li> <li>The government will rigorously pursue persons who owe rent and have defaulted in payments. Legal actions will be pursued with respect to entities owing government</li> </ul>
Recommendation to address health workers who defaulted in serving their bonds	<ul> <li>ground rent and have defaulted on payment.</li> <li>The Ministry of Health (MoH) working with the Ghana Health Service (GHS), the Teaching Hospitals and the Christian Health Association of Ghana (CHAG) will impose penalties at the prevailing Bank of Ghana rate on the defaulting health workers and their guarantors.</li> <li>The MoH will institute a tracking system aimed at identifying the whereabouts of sponsored students after they complete their studies and follow up with them to ensure they return to serve their bond or refund their sponsorship with interest.</li> </ul>

**Appendix 10A: Public Debt Statistics** 

Debt Type	2019	2020	2021	2022	2023*	2024**
	(in millions of GHS)					
External Debt	122,586	155,541	168,930	241,816	352,711	416,835
Domestic Debt	111,792	159,576	193,583	206,187	257,299	309,845
Total Public Debt	234,378	315,117	362,513	448,003	610,011	726,680
			(in millions	s of USD)		
External Debt	22,125	27,111	28,159	29,067	30,279	28,323
Domestic Debt	20,177	27,815	32,269	24,784	22,088	21,053
Total Public Debt	42,302	54,926	60,428	53,852	52,367	49,376
			(as % o	f GDP)		
External Debt	34.4	39.7	36.6	39.4	39.7	35.4
Domestic Debt	31.4	40.7	41.9	33.6	29.0	26.3
Total Public Debt	65.7	80.4	78.5	72.9	68.7	61.8
		(	as % of Total	Public Debt)		
External Debt	52.3	49.4	46.6	54.0	57.8	57.4
Domestic Debt	47.7	50.6	53.4	46.0	42.2	42.6

<sup>\*</sup> Revised \*\*Provisional

Appendix 10B: Loans Signed in 2024

_	Project Title	Sector	Creditor	Curr	Loan Amount
1)	Promoting Rural Opportunities, Sustainable Profits and Environmental Resilience (PROSPER 1 &2)	Ministry of Food & Agriculture	IFAD	USD	52,500,000
2)	Rural Enterprises Programme (REP)	Ministry of Trade, Industry & Agri-business	IFAD	USD	15,000,000
3)	First Resilient Recovery Development Policy Financing	Ministry of Finance	World Bank	USD	300,000,000
4)	Ghana Energy Sector Recovery Programme	Ministry of Energy & Green Transition	World Bank	USD	250,000,000
	Total				617,500,000

#### **Appendix 10C: List of Projects to be Funded from Non-Concessional Sources**

No new non-concessional borrowing will be contracted or guaranteed in 2025

## Appendix 10D: List of Projects to be Funded from Concessional Borrowing Sources Project Title Sector

West African Power Pool Programme: Ghana Cote d'Ivoire Ministry of Energy and Green Transition Interconnection Re-enforcement Project

**Appendix 10E: Ghana's 2024 Credit Ratings Performance** 

Rating Agency	Publication Date	Instrument	Rating Outcome		Prior
COD Clobal Datings	14 <sup>th</sup> October 2024	Long-Term Foreign Currency Ratings	`SD'	Affirmed	`SD'
S&P Global Ratings	14" October 2024	Long-Term Local Currency Ratings	'CCC+'	Affirmed	'CCC+'
Moody's Investor		Long-Term Foreign Currency Ratings	'Caa2'	Upgrade	'Ca'
Service	11 <sup>th</sup> October 2024	Long-Term Local Currency Ratings	`Caa2'	Upgrade	'Caa3'
Fitch Ratings	110 <sup>u1</sup> ()ctobor ()0)4	Long -Term Foreign Currency Issuer Default Ratings	`RD'	Affirmed	'RD'
		Long-Term Local Currency Issuer Default Ratings	'CCC+'	Upgrade	,CCC,

Appendix 11: Bilateral and Multilateral Grants Signed in 2024

	Project Title	Source	Sector	Commitment Amount (USD)
1)	Feasibility Study and Detailed Designs for Accra East Sanitation and Sewerage Improvement Project (AESIP)	AfDB	Ministry of Works, Housing and Water Resources	246,584.43
2)	Savannah Investment Programme	AfDB	Ministry of Food and Agriculture	20,291,498.46
3)	Human Resource Development Scholarship (JDS) Phase 4 Batch 2	Japan	Ministry of Finance	2,131,800.00
4)	Additional Assistance for WA Water Supply System Development Project	Korea EXIM	Ministry of Works, Housing and Water Resources	1,482,000.00
5)	Youth Economic Empowerment Through Digitalization for Resilience in Food and Nutrition Security and Improved Livelihoods	Korea EXIM	Ministry of Food and Agriculture	9,300,000.00
6)	Nationally Determined Conditions Support project	KfW	Ministry of Finance	19,436,400.00
7)	Outgrower and Value Chain Fund- Phase III Accompanying Measure	KfW	Ministry of Food and Agriculture	2,159,600.00
8)	Support to Vocational Training Phase V	KfW	Ministry of Education	16,197,000.00
9)	EnABLE Ghana Country Project Supporting Social Inclusion in FCPF Emission Reductions Program	World Bank	Ministry of Lands and Natural Resources	4,000,000.00
10)	WAPP Ghana-Cote d'Ivoire Interconnection Project - Phase 1 WAREMP MPA	World Bank	Ministry of Energy and Green Transition	2,000,000.00
				77,244,882.89